

# **Lane County**

## Tax Distribution Detail

For December  $01 - 31\ 2020$ 

Funds Distributed on January 14, 2021





To all Lane County Taxing Districts:

Below is a summary, and detailed documents, showing the amount paid to your district either by LGP deposit or by ACH on January 14, 2021 for taxes collected 12/01/20 through 12/31/20.

The summary sheets are in alphabetical order however you may notice we have combined information for those of you who collect for multiple districts.

To find your detailed Fund Revenue Distribution sheet(s), please do a search (Ctrl+F) for your specific identifying fund-code located to the left of your district name. If you need to search for multiple districts, utilize Adobe's prior screen navigation keyboard shortcut (Alt + Left Arrow) which acts as a browser "back" button.

These reports are also available on our website at <a href="https://lanecounty.org/cms/One.aspx?portalId=3585881&pageId=4082568">https://lanecounty.org/cms/One.aspx?portalId=3585881&pageId=4082568</a>. If you have any questions please contact Andrew Bemiller at <a href="mailto:andrew.bemiller@lanecountyor.gov">andrew.bemiller@lanecountyor.gov</a> or Crystal Nevins at crystal.nevins@lanecountyor.gov.

\*Please note: Since early 2017, Lane County has posted all tax distribution reports online. Please note that Lane County will no longer be providing year end summary reports. All distribution information will be available at our website anytime. Please contact us if you need any assistance navigating to our website or obtaining your districts detailed information.

PUBLIC SERVICE BUILDING / 125 EAST 8<sup>TH</sup> AVENUE / EUGENE, OR 97401 / (541) 682-4199 / FAX (541) 682-6743



Fund-Code	District Name	Tax Distribution	CG UR Taxes	<u>Total</u>
45-4114	Alsea School District 7J	213.01	<u>-</u>	213.01
60-6004	Bailey Spencer Rural Fire Protection District	3,057.39	-	3,057.39
45-4052	Bethel School District 52	355,685.12		355,685.12
43-4032	Bethel School District 52 Bethel School District 52 Bond	128,550.19		128,550.19
45-4090	Blachly School District	6,694.64	-	6,694.64
		481.07		
67-6705	Blue River Water District		<del>-</del>	481.07
50-5005	City of Coburg	17,218.58	-	17,218.58
50-5006	Coburg Urban Renewal	8,298.99	-	8,298.99
50-5010	City of Cottage Grove	104,678.16	1.06	104,679.22
50-5015	City of Creswell	22,451.66	-	22,451.66
50-5160	Creswell Urban Renewal	362.84	-	362.84
50-5030	City of Eugene	2,731,338.91	-	2,731,338.91
50-5031	Eugene Urban Renewal Downtown	53,376.14	-	53,376.14
50-5033	Eugene Urban Renewal Riverfront	62,766.37	-	62,766.37
50-5032	Eugene Urban Renewal SL Downtown	41.25	-	41.25
50-5037	Eugene 10	0.41	-	0.41
50-5036	Eugene Tax 13	1.01	-	1.01
50-5038	Eugene TD93-06	1.47	-	1.47
50-5034	Eugene Urban Renewal Special Levy-Riverfront	9.56	-	9.56
50-5039	City of Eugene-Eug93-06TD	0.31	-	0.31
50-5041	City of Eugene-Eug97-05	0.16	-	0.16
50-5035	City of Florence	60,555.89	-	60,555.89
50-5042	City of Florence - Local Option	100.17	-	100.17
50-5040	City of Junction City	60,346.25	-	60,346.25
50-5045	City of Lowell	3,182.55	-	3,182.55
50-5050	City of Oakridge	23,424.55	-	23,424.55
50-5055	City of Springfield	725,809.55	-	725,809.55
50-5057	Glenwood Urban Renewal Dist.	21,910.71	-	21,910.71
50-5056	Springfield Downtown UR	17,229.48	-	17,229.48
81-8101	Lane County Metropolitan WW Ser District	164.11	-	164.11
50-5060	City of Veneta	35,672.10	-	35,672.10
50-5065	City of Westfir	2,818.07	-	2,818.07
60-6008	Coburg Rural Fire Protection District	14,743.15	-	14,743.15
62-6008	Coburg RFPD - Bond	18.48	-	18.48
45-4040	Creswell School District 40	104,009.92	-	104,009.92
67-6707	Creswell Water Control District	73.05	-	73.05
45-4066	Crow-Applegate-Lorane School District 66	38,387.60	-	38,387.60
05-0000	Lane Education Service District	160,403.26	0.04	160,403.30
45-4071	Lowell School District 71	31,482.83	-	31,482.83
45-4079	Marcola School District 79J	27,778.71	-	27,778.71
68-9010	Dearborn Island Water Control	103.69	-	103.69
60-6020	Dexter Rural Fire Protection District	7,841.97	-	7,841.97
74-0000	Dexter Sanitary Dist.	270.19	-	270.19
60-6028	Eugene Rural Fire Protection District	8,483.30	<del>-</del>	8,483.30
45-4004	Eugene School District ALIC SERVICE BUILDING / 125 EAST 8TH AVENUE /	EUGENE, OR 974012(34)962543997+AX	( (541) 682-6743 -	2,719,953.94



Fund-Code	<u>District Name</u>	Tax Distribution	CG UR Taxes	<u>Total</u>
69-6925	Fern Ridge Library District	15,052.52	-	15,052.52
45-4028	Fern Ridge School District 28J	138,923.31	<del>-</del>	138,923.31
68-6830	Fertile District Improvement	32.80	_	32.80
			-	
67-6710	Glenwood Water District	3,765.66	-	3,765.66
60-6032 60-6048	Goshen Rural Fire Protection District Pleasant Hill Rural Fire Protection District	11,880.50 8,754.24	-	11,880.50 8,754.24
45-4155	Harrisburg School District 7	3,981.29	-	3,981.29
45-4055	Harrisburg School District/Wyatt	4.73	-	4.73
47-4111	HARRISBURG SCHOOL DISTRICT	1,319.68	-	1,319.68
60-6034	Hazeldell Fire District	3,482.62	-	3,482.62
67-6715	Heceta Water District	13.39	-	13.39
60-6036	Junction City Rural Fire Protection District	29,464.24	-	29,464.24
45-4069	Junction City School District 69	154,159.61	-	154,159.61
68-6835	Junction City Water Control District	6,096.79	<u>-</u>	6,096.79
68-6836	Junction City Water Control District-SPECIAL	746.12	-	746.12
60-6039	Lake Creek Rural Fire Protection District	2,584.99	<u>-</u>	2,584.99
60-6086	Lake Creek RFPD - GAP Bond	0.08	-	0.08
48-4180	Lane Community College	692,779.87	0.15	692,780.02
24-1789	LANE COUNTY General Fund	929,246.56	0.25	929,246.81
24-1900	LANE COUNTY General Fund (Late file penalty)	9,247.20	-	9,247.20
15-1715	LANE COUNTY OPERATING GENERAL FUND	2.10	-	2.10
290-170	Lane County Local Option	400,468.75	-	400,468.75
30-0690	Lane County	8.27	-	8.27
36-1706	Lane County General Obligation Bonds Mapleton Water District	374.33 0.13	<u>-</u>	374.33 0.13
67-6720 56-0001	CAFR Interest Tier 1&2	100,439.33	<u> </u>	100,439.33
24-0109	Lane County Misc Fees	(545,489.91)	-	(545,489.91)
242-576	Lane County Ext Svc Local Option - OSU	10,953.87	-	10,953.87
60-6040	Lane Fire Authority	101,453.81	-	101,453.81
60-6030	Lane County Fire District #1	251.17	-	251.17
69-6950	Lane Library District	9,305.74	-	9,305.74
45-4143	Lincoln County School District 143	5,426.92	<u>-</u>	5,426.92
45-4165	Lincoln County School District 165	2.13	-	2.13
45-4170	Linn-Benton-Lincoln ESD	646.46	-	646.46
60-6042	Lorane Rural Fire Protection District	2,317.61	-	2,317.61
60-6044	Lowell Rural Fire Protection District	10,682.62	<u>-</u>	10,682.62
60-6087	Lowell RFPD - GAP Bond	0.15	-	0.15
57-0000	Manufactured Structure Ombudsman Fee	971.28	-	971.28
60-6060	Mapleton Fire Department	1,952.81	-	1,952.81
45-4032	Mapleton School District 32	18,608.90	<u>-</u>	18,608.90
67-6725	Marcola Water District	272.15	-	272.15
60-6072	McKenzie Fire & Rescue	34,381.45		34,381.45
62-6072	McKenzie RFPD - Bond	1.79	- -	1.79
		2.,,,		2.,,)



Fund-Code	District Name	Tax Distribution	CG UR Taxes	<u>Total</u>
67-6727	McKenzie Palisades Water Supply Corp	139.21	-	139.21
73-6727	Water District Bond Retirement	0.07	-	0.07
45-4068	McKenzie School District 68	39,782.77	-	39,782.77
60-6045	Mohawk Valley Rural Fire Protection District	17,292.57	-	17,292.57
60-6046	Monroe Rural Fire Protection District	626.70	-	626.70
45-4102	Monroe School District 1J	1,669.27	-	1,669.27
64-0000	Noti Lighting	0.14	-	0.14
45-4076	Oakridge School District 76	34,882.26	-	34,882.26
55-0000	Oregon Dept. of Forestry	6,149.30	-	6,149.30
55-0001	Oregon Dept. of Forestry	7,102.93	-	7,102.93
55-0002	Oregon Dept. of Forestry	10,025.83	-	10,025.83
55-0003	Oregon Dept. of Forestry	12,941.11	-	12,941.11
45-4001	Pleasant Hill School District 1	93,993.93	-	93,993.93
75-0000	Port of Siuslaw	7,010.47	-	7,010.47
67-6735	Rainbow Water & Fire District	32,510.39	-	32,510.39
70-7010	River Road Park & Rec District	41,834.73	-	41,834.73
70-7011	River Road Park & Rec GAP Bond	0.10	-	0.10
68-6845	River Road Water Control Subdistrict 1	293.81	-	293.81
67-6740	River Road Water District	21,831.58	-	21,831.58
60-6052	Santa Clara Rural Fire Protection District	22,944.95	-	22,944.95
67-6900	Shangri La Water District	1,168.98	-	1,168.98
69-6975	Siuslaw Public Library District	21,583.48	-	21,583.48
60-6056	Siuslaw Rural Fire Protection District	57,833.20	-	57,833.20
45-4097	Siuslaw School District 97J	189,330.72	-	189,330.72
60-6065	South Lane Co. Fire & Rescue	78,488.42	0.18	78,488.60
60-6064	South Lane Co. Fire Protection District	25.51	-	25.51
60-6012	South Lane Co. Fire & Rescue(Creswell RFPD)	12.00	-	12.00
45-4045	South Lane School District 45J	217,859.67	1.15	217,860.82
45-4019	Springfield School District 19	732,295.86	-	732,295.86
60-6068	Swisshome Deadwood Rural Fire Protection District	1,651.55	-	1,651.55
60-6075	Upper McKenzie Rural Fire Protection District	5,325.28	-	5,325.28
50-5043	Urban Renewal-City of Florence	11,589.93	-	11,589.93
50-5061	Veneta Urban Renewal Agency	16,397.37	-	16,397.37
65-0000	Western Lane Ambulance District	33,816.33	-	33,816.33
60-6080	Willakenzie Rural Fire Protection District	12,532.58	-	12,532.58
70-7020	Willamalane Park & Rec District	241,762.88	-	241,762.88
70-7021	Willamalane Park & Rec District - GAP Bond	0.38	-	0.38
60-6084	Zumwalt Rural Fire Protection District	6,848.98	-	6,848.98
Total		11,704,114.06	2.83	11,704,116.89
<b>Total Sched</b>	uled Tax Distribution (Report Total):	- -	11,704,116.89	

Amount to be Distributed	Current Pay Pe	eriod \$		2.83
	No Row River Urbar	n Renewal		
City of Cottage Grove Urba	n Renewal Distribution			
		Percent of		Amount
Taxing District		Total		Distributed
Lane County	24-1789	7.7604103%	\$	0.22
Lane County Bond	24-1769	0.9488338%		0.03
City of Cottage Grove	50-5010	37.6645500%		1.06
Lane Community College	40,4400	3.7800708%	"	0.11
LCC Bond	48-4180	1.5868848%		0.04
Lane ESD	05-0000	1.3628038%		0.04
South Lane School Dist.	45.4045	29.0218586%	"	0.82
South Lane SD Bond	45-4045	11.5642936%		0.33
South Lane RFPD	60-6065	6.3102943%		0.18
			\$	2.83
Any amount collected for the				
Has been added to the Fund	Revenue Distribution for yo	our LGP or Bank	Deposit Tota	l.



## LANE COUNTY

#### Fund Revenue Distribution For Period

District Fund	Account	Description	Year	Period Revenue
ANE COUNTY				
15-171	5 OPERATING GENERAL FU	ND		
	15-1715-27101	Revenue	1988	\$0.47
	15-1715-27102	Interest Revenue	1988	\$1.63
			Fund Total:	\$2.10
24-178	9 LANE COUNTY			
	24-1789-27101	Revenue	2020	\$875,980.16
			2019	\$22,928.40
			2018	\$10,789.20
			2017	\$5,947.92
			2016	\$778.5°
			2015	\$381.3
			2014	\$268.97
			2013	\$254.90
			2012	\$106.14
			2011	\$316.20
			2010	\$1.00
			2009	\$10.4
			2008	\$18.4
			2007	\$4.93
			2006	\$0.98
			2005	\$0.9
			2004	\$0.8
			2003	\$3.4
			2002	\$0.8
			2001	\$0.5
			2000	\$0.49
			1999	\$0.30
			1998	\$27.48
			1997	\$14.38
			1996	\$20.40
			1995	\$12.53
			1994	\$12.83
			1993	\$13.30
			1992	\$12.80
			1991	\$20.9
			1990	\$24.10
			1989	\$27.4
			1988	\$25.39
			1976	\$105.94
	24-1789-27102	Interest Revenue	2020	\$3,023.14
			2019	\$2,227.40
			2018	\$2,590.5
			2017	\$2,387.20
			2016	\$262.08
			2015	\$203.8
			2014	\$171.29
			2013	\$191.8
			2012	\$90.9
			2011	\$305.78
			2010 2009	\$1.07 \$12.4
			יאווט.	\$12 A

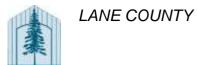


#### Fund Revenue Distribution For Period

From 12-01-2020 To 12-31-2020

District	Fund	Account	Description	Year	Period Revenue
		24-1789-27102	Interest Revenue	2007	\$6.91
				2006	\$1.48
				2005	\$1.53
				2004	\$1.51
				2003	\$6.41
				2002	\$1.75
				2001	\$1.05
				2000	\$1.06
				1999	\$0.83
				1998	\$65.68
				1997	\$35.95
				1996	\$31.19
				1995	\$34.07
				1994	\$36.30
				1993	\$39.06
				1992	\$39.20
				1991	\$66.12
				1990	\$78.72
				1989	\$92.52
				1988	\$88.05
				1976	\$642.94
		24-1789-27103	Refund Interest Revenue	2020	(\$1,629.96)
	24-190	O LATE EILING DENALTIES		Fund Total:	\$929,246.56
	24-1300	0 LATE FILING PENALTIES 24-1900-27101	Revenue	2020	\$8,820.31
				2019	\$199.94
			2018	\$87.39	
				2017	\$42.27
				2016	\$5.82
				2015	\$2.62
				2014	\$1.89
				2013	\$1.79
				2012	\$0.77
				2011	\$2.69
				2009	\$0.09
				2008	\$0.15
				2007	\$0.03
				2003	\$0.01
				2001	\$0.01
		24-1900-27102	Interest Revenue	2020	\$30.48
				2019	\$19.41
				2018	\$20.97
				2017	\$16.95
				2016	\$1.97
				2015	\$1.41
				2014	\$1.21
				2013	\$1.36
				2012	\$0.66
				2011	\$2.60
				2009	\$0.11
				2008	\$0.20
				2007	\$0.06
				2006	\$0.01
				2005	\$0.01

Page 2



District	Fund	Account	Description	Year	Period Revenue
		24-1900-27102	Interest Revenue	2004	\$0.01
				2003	\$0.04
				2002	\$0.01
				2001	\$0.01
		24-1900-27103	Refund Interest Revenue	2020	(\$16.06)
				Fund Total:	\$9,247.20
	242-576	66015 LANE COUNTY EXT SV	C LOCAL OPTION		¥-,
		242-5766015-27101	Revenue	2020	\$10,369.85
				2019	\$271.21
				2018	\$127.56
				2017	\$70.45
				2016	\$9.21
		242-5766015-27102	Interest Revenue	2020	\$35.74
				2019	\$26.34
				2018	\$30.63
				2017	\$28.30
				2016	\$3.07
		242-5766015-27103	Refund Interest Revenue	2020	(\$18.49)
				Fund Total:	\$10,953.87
	290-170	06 LANE COUNTY LOCAL OP	TION		
		290-1706-27101	Revenue	2020	\$380,075.91
				2019	\$9,945.40
				2018	\$4,380.14
				2017	\$1,785.08
				2016	\$233.24
				2015	\$164.48
				2014	\$115.51
				2013	\$108.50
		290-1706-27102	Interest Revenue	2020	\$1,312.19
		230 1700 27102	interest Neverlas	2019	\$966.16
				2018	\$1,051.69
				2017	\$7,031.09
				2016	\$78.51
				2015	\$87.89
				2014	\$73.56
		000 4700 07400	D ( )	2013	\$81.64
		290-1706-27103	Refund Interest Revenue	2020	(\$707.60)
				Fund Total:	\$400,468.75
	30-0690				
		30-0690-27101	Revenue	1990	\$0.60
				1989	\$0.65
				1988	\$0.64
		30-0690-27102	Interest Revenue	1990	\$1.96
				1989	\$2.19
				1988	\$2.23
				Fund Total:	\$8.27
	36-1706	LANE COUNTY - BOND			¥
		36-1706-27101	Revenue	2014	\$22.13
				2013	\$21.60
				2012	\$9.24
				2012	\$28.44
				2010	\$0.08
				2010	ψ0.00



#### Fund Revenue Distribution For Period

District	Fund A	ccount	Description	Year	Period Revenue
	3	6-1706-27101	Revenue	2009	\$0.96
				2008	\$1.77
				2007	\$0.48
				2006	\$0.10
				2005	\$0.10
				2004	\$0.09
				2003	\$0.42
				2002	\$0.12
				2001	\$0.07
				2000	\$0.07
				1999	\$0.05
				1998	\$4.22
				1997	\$3.09
				1996	\$3.78
				1995	\$3.72
				1994	\$0.57
				1993	\$0.67
				1992	\$0.80
				1991	\$2.00
				1990	\$1.58
				1989	\$1.58
				1988	\$0.04
	3	6-1706-27102	Interest Revenue	2014	\$14.11
				2013	\$16.25
				2012	\$7.93
				2011	\$27.47
				2010	\$0.10
				2009	\$1.13
				2008	\$2.29
				2007	\$0.67
				2006	\$0.15
				2005	\$0.16
				2004	\$0.15
				2003	\$0.78
				2002 2001	\$0.23 \$0.15
				2001	\$0.13 \$0.14
				1999	\$0.13
				1998	\$10.08
				1997	\$7.72
				1996	\$5.77
				1995	\$10.11
				1994	\$1.60
				1993	\$1.98
				1993	\$2.44
				1991	\$6.31
				1990	\$5.18
				1989	\$5.34
				1988	\$0.14
				1976	\$138.05
				Fund Total:	\$374.33
•	<b>64-0000</b>	<b>NOTI LIGHTING</b> 4-0000-27101	Revenue	2018	\$0.07
	0.	1 3300 21 101	Novolido	2011	\$0.07
				2011	ψυ.υ ι



District Fund	Account	Description	Year	Period Revenue
	64-0000-27101	Revenue	1976	\$0.01
	64-0000-27102	Interest Revenue	2011	\$0.01
			1988	\$0.01
			1976	\$0.03
			Fund Total:	\$0.14
			District Total:	\$1,350,301.22

Totals by Year: 2020 \$1,277,275.67 2019 \$36,584.26 2018 \$19,078.22 2017 \$10,994.62 2016 \$1,372.41 2015 \$841.56 2014 \$668.67 2013 \$677.88 2012 \$215.65 2011 \$683.26 2010 \$2.25 2009 \$25.11 2008 \$46.82 2007 \$13.08 2006 \$2.72
2018       \$19,078.22         2017       \$10,994.62         2016       \$1,372.41         2015       \$841.56         2014       \$668.67         2013       \$677.88         2012       \$215.65         2011       \$683.26         2010       \$2.25         2009       \$25.11         2008       \$46.82         2007       \$13.08         2006       \$2.72
2017       \$10,994.62         2016       \$1,372.41         2015       \$841.56         2014       \$668.67         2013       \$677.88         2012       \$215.65         2011       \$683.26         2010       \$2.25         2009       \$25.11         2008       \$46.82         2007       \$13.08         2006       \$2.72
2016       \$1,372.41         2015       \$841.56         2014       \$668.67         2013       \$677.88         2012       \$215.65         2011       \$683.26         2010       \$2.25         2009       \$25.11         2008       \$46.82         2007       \$13.08         2006       \$2.72
2015 \$841.56 2014 \$668.67 2013 \$677.88 2012 \$215.65 2011 \$683.26 2010 \$2.25 2009 \$25.11 2008 \$46.82 2007 \$13.08 2006 \$2.72
2014 \$668.67 2013 \$677.88 2012 \$215.65 2011 \$683.26 2010 \$2.25 2009 \$25.11 2008 \$46.82 2007 \$13.08 2006 \$2.72
2013 \$677.88 2012 \$215.65 2011 \$683.26 2010 \$2.25 2009 \$25.11 2008 \$46.82 2007 \$13.08 2006 \$2.72
2012 \$215.65 2011 \$683.26 2010 \$2.25 2009 \$25.11 2008 \$46.82 2007 \$13.08 2006 \$2.72
2011 \$683.26 2010 \$2.25 2009 \$25.11 2008 \$46.82 2007 \$13.08 2006 \$2.72
2010 \$2.25 2009 \$25.11 2008 \$46.82 2007 \$13.08 2006 \$2.72
2009       \$25.11         2008       \$46.82         2007       \$13.08         2006       \$2.72
2008       \$46.82         2007       \$13.08         2006       \$2.72
2007 \$13.08 2006 \$2.72
2006 \$2.72
•
2005 \$2.74
2004 \$2.63
2003 \$11.13
2002 \$3.00
2001 \$1.80
2000 \$1.76
1999 \$1.37
1998 \$107.46
1997 \$61.14
1996 \$61.20
1995 \$60.43
1994 \$51.30
1993 \$55.01
1992 \$55.30
1991 \$95.37
1990 \$112.14
1989 \$129.69
1988 \$118.60
1976 \$886.97



#### Fund Revenue Distribution For Period

LANE COUNTY 01-900 1001 24-000	01-9000-27101-011 01-9000-27101-025 01-9000-27101-033 REFUNDS & OVER/SHORT 01-0000-11002 01-0000-27105	Prepay Suspense Prepay Farm Deferrals Prepay Clerical Error  Over and Short Refund	2020 2020 2020 Fund Total: 2020 2020	\$23,212.15 \$12,437.94 \$5,112.72 \$40,762.81 (\$128.38
1001	01-9000-27101-011 01-9000-27101-025 01-9000-27101-033 REFUNDS & OVER/SHORT 01-0000-11002 01-0000-27105	Prepay Farm Deferrals Prepay Clerical Error  Over and Short	2020 2020 — Fund Total:	\$12,437.94 \$5,112.72 \$40,762.81
	01-9000-27101-025 01-9000-27101-033 REFUNDS & OVER/SHORT 01-0000-11002 01-0000-27105	Prepay Farm Deferrals Prepay Clerical Error  Over and Short	2020 2020 — Fund Total:	\$12,437.94 \$5,112.72 \$40,762.81
	01-9000-27101-033  REFUNDS & OVER/SHORT 01-0000-11002 01-0000-27105  00 LC - REVENUE	Prepay Clerical Error  Over and Short	2020 Fund Total: 2020	\$5,112.72 \$40,762.81
	REFUNDS & OVER/SHORT 01-0000-11002 01-0000-27105	Over and Short	Fund Total:	\$40,762.81
	01-0000-11002 01-0000-27105 00 LC - REVENUE		2020	
	01-0000-11002 01-0000-27105 00 LC - REVENUE			/¢128 28
24-000	01-0000-27105 00 LC - REVENUE			(\$128.38
24-000	00 LC - REVENUE	Refund	2020	(ψ120.30
24-000				(\$595,387.64
24-000			Fund Total:	(\$595,516.02
	24-0000-27101			
	27-0000-21 IUI	Revenue	2019	\$200.00
			2018	\$109.26
			2017	\$100.00
			2016	\$547.14
			2015	\$208.00
			2014	\$40.00
			2013	\$40.00
			2012	\$20.00
			2011	\$20.00
			2009	\$21.05
			2008	\$15.00
			1998	\$15.00
			1997	\$15.00
			1996	\$15.00
			1995	\$15.00 \$15.00
			1994	\$15.00 \$15.00
			1993	\$15.00 \$15.00
			1992	\$15.00
			1991	\$15.00 \$15.00
			1990	\$15.00
	04.0740450.40050	W .B . E . B	1989	\$15.00
	24-2710450-46652	Warrant Recording Fee Revenue	2019	\$320.00
			2018	\$174.8
			2017	\$160.00
			2016	\$160.00
			2015	\$160.00
			2014	\$64.00
			2013	\$64.00
			2012	\$32.00
			2011	\$32.00
			2009	\$33.68
			2008	\$32.00
	24-2710460-46652	HCSD Recording Fee Revenue	2016	\$105.00
			2015	\$105.00
			2014	\$42.00
			2013	\$42.00
			2012	\$16.00
			2011	\$16.00
			2009	\$16.85
			Fund Total:	\$3,045.79



From 12-01-2020 To 12-31-2020

District Fund	Account	Description	Year	Period Revenue
	24-0109-43350-020	Late Filing Fees	2020	\$2,190.36
	24-0109-43370-040	Foreclosure Fee	2016	\$200.00
			2015	\$225.00
	24-0109-44450-020	Public Information(PTM)	2020	\$60.00
	24-0109-46684-020	AT Application Fee	2020	\$1,100.00
	24-0109-48985-040	Bank Return Item Fee	2020	\$2,275.00
			2019	\$167.15
			Fund Total:	\$6,217.51
			District Total:	(\$545,489.91)
			Totals by Year: 2020	(\$549,127.85)
			2019	\$687.15
			2018	\$284.07
			2017	\$260.00
			2016	\$1,012.14
			2015	\$698.00
			2014	\$146.00
			2013	\$146.00
			2012	\$68.00
			2011	\$68.00
			2009	\$71.58
			2008	\$47.00
			1998	\$15.00
			1997	\$15.00
			1996	\$15.00
			1995	\$15.00
			1994	\$15.00
			1993	\$15.00
			1992	\$15.00
			1991	\$15.00
			1990	\$15.00

1989

\$15.00



## LANE COUNTY

#### Fund Revenue Distribution For Period

District	Fund	Account	Description	Year	Period Revenue
STATE (	OF OREG	ON			
	56-0000	CAFR INTEREST TIER 1			
		56-0000-27102	Interest Revenue	2020	\$18,289.44
				2019	\$13,308.99
				2018	\$15,140.03
				2017	\$13,676.01
				2016	\$1,435.10
				2015	\$1,133.20
				2014	\$991.81
				2013	\$1,102.94
				2012	\$494.58
				2011	\$1,684.95
				2010	\$6.15
				2009	\$70.89
				2008	\$133.50
				2007	\$38.32
				2006	\$8.43
				2005	\$8.74
				2004	\$8.54
				2003	\$36.29
				2002	\$9.67
				2001	\$5.67
				2000	\$5.76
				1999	\$4.47
				1998	\$343.93
				1997	\$195.47
				1996	\$158.04
				1995	\$201.80
				1994	\$232.54
				1993	\$269.94
				1992	\$343.39
				1991	\$628.45
				1990	\$812.46
				1989	\$943.23
				1988 1976	\$867.61 \$3,496.01
	EC 0004	CAED INTEREST TIER O		Fund Total:	\$76,086.35
	56-0001		Internal Passage	2000	ΦE 050 04
		56-0001-27102	Interest Revenue	2020	\$5,853.24
				2019	\$4,306.95
				2018	\$4,957.00
				2017	\$4,482.11
				2016	\$473.98
				2015	\$372.11
				2014	\$324.89
				2013	\$365.08
				2012 2011	\$169.82 \$568.00
				2010 2009	\$2.03 \$23.67
					\$23.67 \$43.40
				2008	\$43.40 \$12.46
				2007	\$12.46 \$2.80
				2006	\$∠.80



#### Fund Revenue Distribution For Period

District	Fund	Account	Description	Year	Period Revenue
		56-0001-27102	Interest Revenue	2005	\$2.97
				2004	\$2.93
				2003	\$12.48
				2002	\$3.11
				2001	\$1.89
				2000	\$1.85
				1999	\$1.47
				1998	\$111.79
				1997	\$64.36
				1996	\$52.41
				1995	\$66.16
				1994	\$69.04
				1993	\$73.54
				1992	\$86.73
				1991	\$146.02
				1990	\$167.60
				1989	\$195.30
				1988	\$184.74
				1976	\$1,151.05
				Fund Total:	\$24,352.98



From 12-01-2020 To 12-31-2020

District Fund Account Description Year Period Revenue

Distric	t Total:	\$100,439.33
Totals by Year:	2020	\$24,142.68
	2019	\$17,615.94
	2018	\$20,097.03
	2017	\$18,158.12
	2016	\$1,909.08
	2015	\$1,505.31
	2014	\$1,316.70
	2013	\$1,468.02
	2012	\$664.40
	2011	\$2,252.95
	2010	\$8.18
	2009	\$94.56
	2008	\$176.90
	2007	\$50.78
	2006	\$11.23
	2005	\$11.71
	2004	\$11.47
	2003	\$48.77
	2002	\$12.78
	2001	\$7.56
	2000	\$7.61
	1999	\$5.94
	1998	\$455.72
	1997	\$259.83
	1996	\$210.45
	1995	\$267.96
	1994	\$301.58
	1993	\$343.48
	1992	\$430.12
	1991	\$774.47
	1990	\$980.06
	1989	\$1,138.53
	1988	\$1,052.35
	1976	\$4,647.06



## LANE COUNTY

#### Fund Revenue Distribution For Period

District Fund Account	Description	Year	Period Revenue
CITY OF COBURG			
50-5005 CITY OF COBU	RG		
50-5005-27101	Revenue	2020	\$16,378.57
		2019	\$418.33
		2018	\$182.43
		2017	\$95.53
		2016	\$12.51
		2015	\$6.05
		2014	\$3.46
		2013	\$3.44
		2012	\$1.63
		2011	\$4.92
		2010	\$0.02
		2009	\$0.17
		2008	\$0.31
		2007	\$0.09
		2006	\$0.02
		2005	\$0.02
		2004	\$0.02
		2003	\$0.07
		2002	\$0.02
		2001	\$0.01
		2000	\$0.01
		1999	\$0.01
		1998	\$0.36
		1997	\$0.21
		1996	\$0.26
		1995	\$0.19
		1994	\$0.19
		1993	\$0.16
		1992	\$0.19
		1991	\$0.29
		1990	\$0.33
		1989	\$0.37
		1988	\$0.33
		1976	\$0.73
50-5005-27102	Interest Revenue	2020	\$35.89
		2019	\$25.78
		2018	\$27.88
		2017	\$24.38
		2016	\$2.75
		2015	\$2.08
		2014	\$1.39
		2013	\$1.64
		2012	\$0.87
		2011	\$3.00
		2010	\$0.02
		2009	\$0.13
		2008	\$0.26
		2007	\$0.08
		2006	\$0.02
		2005	\$0.02
		2004	\$0.02
		2003	\$0.08



#### Fund Revenue Distribution For Period

District Fu	ind Account	Description	Year	Period Revenue
	50-5005-27102	Interest Revenue	2002	\$0.02
			2001	\$0.01
			2000	\$0.01
			1999	\$0.01
			1998	\$0.55
			1997	\$0.33
			1996	\$0.25
			1995	\$0.33
			1994	\$0.35
			1993	\$0.31
			1992	\$0.36
			1991	\$0.59
			1990	\$0.68
			1989	\$0.79
			1988	\$0.73
			1976	\$5.97
	50-5005-27103	Refund Interest Revenue	2020	(\$30.25)
			Fund Total:	\$17,218.58



From 12-01-2020 To 12-31-2020

District Fund Account Description Year Period Revenue

Distric	t Total:	\$17,218.58
Totals by Year:	2020	\$16,384.21
	2019	\$444.11
	2018	\$210.31
	2017	\$119.91
	2016	\$15.26
	2015	\$8.13
	2014	\$4.85
	2013	\$5.08
	2012	\$2.50
	2011	\$7.92
	2010	\$0.04
	2009	\$0.30
	2008	\$0.57
	2007	\$0.17
	2006	\$0.04
	2005	\$0.04
	2004	\$0.04
	2003	\$0.15
	2002	\$0.04
	2001	\$0.02
	2000	\$0.02
	1999	\$0.02
	1998	\$0.91
	1997	\$0.54
	1996	\$0.51
	1995	\$0.52
	1994	\$0.54
	1993	\$0.47
	1992	\$0.55
	1991	\$0.88
	1990	\$1.01
	1989	\$1.16
	1988	\$1.06
	1976	\$6.70



## LANE COUNTY

#### Fund Revenue Distribution For Period

District Fund	Account	Description	Year	Period Revenue
CITY OF COTTAC	GE GROVE			
50-5010	CITY OF COTTAGE GROVE			
	50-5010-27101	Revenue	2020	\$99,169.65
			2019	\$2,584.24
			2018	\$1,214.49
			2017	\$669.37
			2016	\$88.27
			2015	\$43.25
			2014	\$30.72
			2013	\$29.06
			2012	\$12.14
			2011	\$37.30
			2010	\$0.12
			2009	\$1.21
			2008	\$2.15
			2007	\$0.58
			2006	\$0.11
			2005	\$0.11
			2004	\$0.09
			2003	\$0.31
			2002	\$0.10
			2001	\$0.05
			2000	\$0.05
			1999	\$0.04
			1998	\$3.45
			1997	\$2.15
			1996	\$2.88
			1995	\$1.92
			1994	\$1.79
			1993	\$1.82
			1992	\$1.84
			1991	\$2.97
			1990	\$3.29
			1989	\$3.60
			1988	\$3.43
			1976	\$8.47
	50-5010-27102	Interest Revenue	2020	\$217.52
			2019	\$159.54
			2018	\$185.50
			2017	\$170.96
			2016	\$19.36
			2015	\$14.91
			2014	\$12.42
			2013	\$13.90
			2012	\$6.60
			2011	\$22.90
			2010	\$0.08
			2009	\$0.91
			2008	\$1.76
			2007	\$0.50
			2006	\$0.11
			2005	\$0.11
			2004	\$0.10
			2003	\$0.36



#### Fund Revenue Distribution For Period

District F	und	Account	Description	Year	Period Revenue
		50-5010-27102	Interest Revenue	2002	\$0.12
				2001	\$0.07
				2000	\$0.07
				1999	\$0.06
				1998	\$5.23
				1997	\$3.41
				1996	\$2.78
				1995	\$3.31
				1994	\$3.21
				1993	\$3.40
				1992	\$3.57
				1991	\$5.96
				1990	\$6.82
				1989	\$7.71
				1988	\$7.54
				1976	\$61.03
		50-5010-27103	Refund Interest Revenue	2020	(\$184.69)
				Fund Total:	\$104,678.16



From 12-01-2020 To 12-31-2020

District Fund Account Description Year Period Revenue

District Total:	\$104,678.16
Totals by Year: 2020	\$99,202.48
2019	\$2,743.78
2018	\$1,399.99
2017	\$840.33
2016	\$107.63
2015	\$58.16
2014	\$43.14
2013	\$42.96
2012	\$18.74
2011	\$60.20
2010	\$0.20
2009	\$2.12
2008	\$3.91
2007	\$1.08
2006	\$0.22
2005	\$0.22
2004	\$0.19
2003	\$0.67
2002	\$0.22
2001	\$0.12
2000	\$0.12
1999	\$0.10
1998	\$8.68
1997	\$5.56
1996	\$5.66
1995	\$5.23
1994	\$5.00
1993	\$5.22
1992	\$5.41
1991	\$8.93
1990	\$10.11
1989	\$11.31
1988	\$10.97
1976	\$69.50



## LANE COUNTY

#### Fund Revenue Distribution For Period

District Fund Accou	nt	Description	Year	Period Revenue
CITY OF CRESWELL				
50-5015 CITY	OF CRESWELL			
50-501	5-27101	Revenue	2020	\$21,282.56
			2019	\$563.06
			2018	\$261.99
			2017	\$142.24
			2016	\$18.60
			2015	\$9.04
			2014	\$6.37
			2013	\$6.09
			2012	\$2.54
			2011	\$7.46
			2010	\$0.02
			2009	\$0.23
			2008	\$0.42
			2007	\$0.11
			2006	\$0.02
			2005	\$0.02
			2004	\$0.02
			2003	\$0.06
			2002	\$0.02
			2001	\$0.01
			2000	\$0.01
			1998	\$0.35
			1997	\$0.16
			1996	\$0.22
			1995	\$0.17
			1994	\$0.17
			1993	\$0.17
			1992	\$0.20
			1991	\$0.31
			1990	\$0.35
			1989	\$0.39
			1988	\$0.35
			1976	\$0.49
50-501	5-27102	Interest Revenue	2020	\$46.69
			2019	\$34.79
			2018	\$40.00
			2017	\$36.31
			2016	\$4.09
			2015	\$3.11
			2014	\$2.56
			2013	\$2.92
			2012	\$1.39
			2011	\$4.58
			2010	\$0.02
			2009	\$0.17
			2008	\$0.34
			2007	\$0.09
			2006	\$0.02
			2005	\$0.02
			2004	\$0.02
			2003	\$0.07
			2002	\$0.02



#### Fund Revenue Distribution For Period

District	Fund	Account	Description	Year	Period Revenue
		50-5015-27102	Interest Revenue	2001	\$0.01
				2000	\$0.01
				1999	\$0.01
				1998	\$0.54
				1997	\$0.26
				1996	\$0.23
				1995	\$0.30
				1994	\$0.31
				1993	\$0.32
				1992	\$0.38
				1991	\$0.62
				1990	\$0.72
				1989	\$0.83
				1988	\$0.76
				1976	\$4.58
		50-5015-27103	Refund Interest Revenue	2020	(\$39.65)
				Fund Total:	\$22.451.66



From 12-01-2020 To 12-31-2020

District Fund Account Description Year Period Revenue

Distric	t Total:	\$22,451.66
Totals by Year:	2020	\$21,289.60
	2019	\$597.85
	2018	\$301.99
	2017	\$178.55
	2016	\$22.69
	2015	\$12.15
	2014	\$8.93
	2013	\$9.01
	2012	\$3.93
	2011	\$12.04
	2010	\$0.04
	2009	\$0.40
	2008	\$0.76
	2007	\$0.20
	2006	\$0.04
	2005	\$0.04
	2004	\$0.04
	2003	\$0.13
	2002	\$0.04
	2001	\$0.02
	2000	\$0.02
	1999	\$0.01
	1998	\$0.89
	1997	\$0.42
	1996	\$0.45
	1995	\$0.47
	1994	\$0.48
	1993	\$0.49
	1992	\$0.58
	1991	\$0.93
	1990	\$1.07
	1989	\$1.22
	1988	\$1.11
	1976	\$5.07



## LANE COUNTY

#### Fund Revenue Distribution For Period

District Fund Account	Description	Year	Period Revenue
CITY OF EUGENE			
50-5030 CITY OF	EUGENE		
50-5030-27	101 Revenue	2020	\$2,588,898.06
		2019	\$67,365.92
		2018	\$31,949.62
		2017	\$17,191.39
		2016	\$2,260.60
		2015	\$1,100.89
		2014	\$769.77
		2013	\$733.78
		2012	\$305.13
		2011	\$907.43
		2010	\$3.06
		2009	\$31.63
		2008	\$51.59
		2007	\$14.12
		2006	\$3.18
		2005	\$3.14
		2004	\$2.88
		2003	\$11.39
		2002	\$2.64
		2001	\$1.55
		2000	\$1.42
		1999	\$1.06
		1998	\$69.36
		1997	\$37.85
		1996	\$51.84
		1995	\$36.87
		1994	\$37.37
		1993	\$38.71
		1992	\$44.19
		1991	\$69.65
		1990	\$78.47
		1989	\$87.56
		1988	\$79.54
		1976	\$195.93
50-5030-27	102 Interest Revenue	2020	\$5,662.29
		2019	\$4,159.50
		2018	\$4,879.74
		2017	\$4,390.42
		2016	\$496.01
		2015	\$379.34
		2014	\$311.07
		2013	\$350.42
		2012	\$165.71
		2011	\$556.82
		2010	\$2.02
		2009	\$23.83 \$43.84
		2008	\$42.84
		2007	\$12.43
		2006	\$2.92
		2005	\$3.14
		2004	\$3.13
		2003	\$13.23



#### Fund Revenue Distribution For Period

District Fund	Account	Description	Year	Period Revenue
	50-5030-27102	Interest Revenue	2002	\$3.25
			2001	\$1.96
			2000	\$1.91
			1999	\$1.45
			1998	\$105.22
			1997	\$60.09
			1996	\$50.07
			1995	\$63.59
			1994	\$67.08
			1993	\$72.19
			1992	\$85.47
			1991	\$139.57
			1990	\$162.69
			1989	\$187.62
			1988	\$175.09
			1976	\$1,074.65
	50-5030-27103	Refund Interest Revenue	2020	(\$4,805.44)
			Fund Total:	\$2,731,338.91



From 12-01-2020 To 12-31-2020

District Fund Account Description Year Period Revenue

District Total	\$2,731,338.91
Totals by Year: 2020	\$2,589,754.91
2019	\$71,525.42
2018	\$36,829.36
2017	\$21,581.81
2016	\$2,756.61
2015	\$1,480.23
2014	\$1,080.84
2013	\$1,084.20
2012	\$470.84
2011	\$1,464.25
2010	\$5.08
2009	\$55.46
2008	\$94.43
2007	\$26.55
2006	\$6.10
2005	\$6.28
2004	\$6.01
2003	\$24.62
2002	\$5.89
2001	\$3.51
2000	\$3.33
1999	\$2.51
1998	\$174.58
1997	\$97.94
1996	\$101.91
1995	\$100.46
1994	\$104.45
1993	\$110.90
1992	\$129.66
1991	\$209.22
1990	\$241.16
1989	\$275.18
1988	\$254.63
1976	\$1,270.58



## LANE COUNTY

#### Fund Revenue Distribution For Period

District Fund	d Account	Description	Year	Period Revenue
CITY OF FLOR	RENCE			
50-5	035 CITY OF FLORENCE			
	50-5035-27101	Revenue	2020	\$57,337.54
			2019	\$1,504.27
			2018	\$707.46
			2017	\$393.52
			2016	\$51.95
			2015	\$25.64
			2014	\$19.24
			2013	\$19.26
			2012	\$7.05
			2011	\$21.35
			2010	\$0.08
			2009	\$0.79
			2008	\$1.42
			2007	\$0.37
			2006	\$0.08
			2005	\$0.07
			2004	\$0.06
			2003	\$0.25
			2002	\$0.06
			2001	\$0.04
			2000	\$0.04
			1999	\$0.03
			1998	\$2.34
			1997	\$1.24
			1996	\$1.61
			1995	\$1.22
			1994	\$1.24
			1993	\$0.93
			1992	\$1.15
			1991	\$1.82
			1990	\$1.52
			1989	\$2.01
			1988	\$2.28
			1976	\$3.94
	50-5035-27102	Interest Revenue	2020	\$125.74
			2019	\$92.88
			2018	\$108.06
			2017	\$100.48
			2016	\$11.38
			2015	\$8.83
			2014	\$7.78
			2013	\$9.20
			2012	\$3.84
			2011	\$13.11
			2010	\$0.06
			2009	\$0.60
			2008	\$1.15
			2007	\$0.33
			2006	\$0.07
			2005	\$0.07
			2004	\$0.07
			2003	\$0.30



#### Fund Revenue Distribution For Period

District Fund	Account	Description	Year	Period Revenue
	50-5035-27102	Interest Revenue	2002	\$0.08
			2001	\$0.05
			2000	\$0.05
			1999	\$0.05
			1998	\$3.55
			1997	\$1.97
			1996	\$1.56
			1995	\$2.11
			1994	\$2.23
			1993	\$1.73
			1992	\$2.22
			1991	\$3.65
			1990	\$3.14
			1989	\$4.32
			1988	\$5.02
			1976	\$35.29
	50-5035-27103	Refund Interest Revenue	2020	(\$106.95)
			Fund Total:	\$60,555.89



From 12-01-2020 To 12-31-2020

District Fund Account Description Year Period Revenue

Distric	t Total:	\$60,555.89
Totals by Year:	2020	\$57,356.33
	2019	\$1,597.15
	2018	\$815.52
	2017	\$494.00
	2016	\$63.33
	2015	\$34.47
	2014	\$27.02
	2013	\$28.46
	2012	\$10.89
	2011	\$34.46
	2010	\$0.14
	2009	\$1.39
	2008	\$2.57
	2007	\$0.70
	2006	\$0.15
	2005	\$0.14
	2004	\$0.13
	2003	\$0.55
	2002	\$0.14
	2001	\$0.09
	2000	\$0.09
	1999	\$0.08
	1998	\$5.89
	1997	\$3.21
	1996	\$3.17
	1995	\$3.33
	1994	\$3.47
	1993	\$2.66
	1992	\$3.37
	1991	\$5.47
	1990	\$4.66
	1989	\$6.33
	1988	\$7.30
	1976	\$39.23



## LANE COUNTY

#### Fund Revenue Distribution For Period

District Fund Account	Description	Year	Period Revenue
CITY OF JUNCTION CITY			
50-5040 CITY OF JUNCTION C	ITY		
50-5040-27101	Revenue	2020	\$57,211.80
		2019	\$1,516.10
		2018	\$690.9
		2017	\$370.80
		2016	\$48.2
		2015	\$23.5
		2014	\$16.43
		2013	\$15.5
		2012	\$6.4
		2011	\$18.90
		2010	\$0.00
		2009	\$0.6
		2008	\$1.00
		2007	\$0.2
		2006	\$0.00
		2005	\$0.0
		2004	\$0.04
		2003	\$0.1
		2002	\$0.0
		2001	\$0.0
		2000	\$0.0
		1999	\$0.0
		1998	\$1.4
		1997	\$0.7
		1996	\$1.0
		1995	\$0.8
		1994	\$0.8
		1993	\$0.8
		1992	\$0.9
		1991	\$1.5
		1990	\$1.6
		1989	\$1.9 \$1.7
		1988	
50 5040 27402	Interest Devenue	1976	\$2.0
50-5040-27102	Interest Revenue	2020 2019	\$125.4
		2019	\$93.62 \$105.5
		2017	\$94.74
		2017	\$94.74 \$10.58
		2015	\$8.1
		2014	\$6.6
		2014	\$7.4
		2012	\$3.5
		2012	\$3.5 \$11.6
		2010	\$0.0
		2009	\$0.4
		2008	\$0.8
		2007	\$0.2
		2006	\$0.0
		2005	\$0.0
		2004	\$0.0
		/()()4	שו טומ.



#### Fund Revenue Distribution For Period

District Fund	Account	Description	Year	Period Revenue
	50-5040-27102	Interest Revenue	2002	\$0.06
			2001	\$0.04
			2000	\$0.04
			1999	\$0.03
			1998	\$2.19
			1997	\$1.20
			1996	\$1.05
			1995	\$1.39
			1994	\$1.45
			1993	\$1.52
			1992	\$1.83
			1991	\$3.00
			1990	\$3.46
			1989	\$4.08
			1988	\$3.79
			1976	\$21.48
	50-5040-27103	Refund Interest Revenue	2020	(\$106.40)
			Fund Total:	\$60,346.25



From 12-01-2020 To 12-31-2020

 District
 Fund
 Account
 Description
 Year
 Period Revenue

 District Total:
 \$60,346.25

 Totals by Year:
 2020
 \$57,230.88

District Total:	\$60,346.25
Totals by Year: 2020	\$57,230.88
2019	\$1,609.78
2018	\$796.48
2017	\$465.60
2016	\$58.82
2015	\$31.62
2014	\$23.08
2013	\$22.91
2012	\$9.97
2011	\$30.60
2010	\$0.10
2009	\$1.07
2008	\$1.89
2007	\$0.51
2006	\$0.11
2005	\$0.10
2004	\$0.09
2003	\$0.39
2002	\$0.10
2001	\$0.07
2000	\$0.07
1999	\$0.05
1998	\$3.63
1997	\$1.96
1996	\$2.13
1995	\$2.20
1994	\$2.26
1993	\$2.34
1992	\$2.78
1991	\$4.50
1990	\$5.13
1989	\$5.98
1988	\$5.51
1976	\$23.54



## LANE COUNTY

#### Fund Revenue Distribution For Period

District Fund	Account	Description	Year	Period Revenue
CITY OF LOWEL	L			
50-504	5 CITY OF LOWELL			
	50-5045-27101	Revenue	2020	\$3,013.67
			2019	\$79.74
			2018	\$37.37
			2017	\$20.79
			2016	\$2.74
			2015	\$1.33
			2014	\$0.96
			2013	\$0.90
			2012	\$0.38
			2011	\$1.13
			2009	\$0.03
			2008	\$0.06
			2007	\$0.01
			2003	\$0.01
			1998	\$0.09
			1997	\$0.05
			1996	\$0.05
			1995	\$0.04
			1994	\$0.04
			1993	\$0.04
			1992	\$0.06
			1991	\$0.09
			1990	\$0.10
			1989	\$0.11
			1988	\$0.11
			1976	\$0.24
	50-5045-27102	Interest Revenue	2020	\$6.56
			2019	\$4.90
			2018	\$5.70
			2017	\$5.29
			2016	\$0.58
			2015	\$0.46
			2014	\$0.37
			2013	\$0.43
			2012	\$0.20
			2011	\$0.69
			2009	\$0.02
			2008	\$0.04
			2007	\$0.01
			2003	\$0.01
			1998	\$0.13
			1997	\$0.07
			1996	\$0.05
			1995	\$0.08
			1994	\$0.08
			1993	\$0.08
			1992	\$0.11
			1991	\$0.17
			1990	\$0.21
			1989	\$0.24
			1988	\$0.24
			1976	\$1.32



#### Fund Revenue Distribution For Period

District	Fund	Account	Description		Year	Period Revenue
		50-5045-27103	Refund Interest Revenue		2020	(\$5.63)
				Fund	l Total:	\$3,182.55
				District	Total:	\$3,182.55
				Totals by Year:	2020	\$3,014.60
					2019	\$84.64
					2018	\$43.07
					2017	\$26.08
					2016	\$3.32
					2015	\$1.79
					2014	\$1.33
					2013	\$1.33
					2012	\$0.58
					2011	\$1.82
					2009	\$0.05
					2008	\$0.10
					2007	\$0.02
					2003	\$0.02
					1998	\$0.22
					1997	\$0.12

\$0.10

\$0.12

\$0.12

\$0.12

\$0.17

\$0.26

\$0.31

\$0.35

\$0.35

\$1.56

1996 1995

1994

1993

1992

1991

1990

1989

1988

1976



# LANE COUNTY

### Fund Revenue Distribution For Period

District Fund	Account	Description	Year	Period Revenue
CITY OF OAKRID	GE			
50-5050	CITY OF OAKRIDGE			
	50-5050-27101	Revenue	2020	\$22,169.77
			2019	\$586.13
			2018	\$272.58
			2017	\$151.05
			2016	\$19.82
			2015	\$9.72
			2014	\$7.43
			2013	\$7.11
			2012	\$3.00
			2011	\$9.12
			2010	\$0.02
			2009	\$0.28
			2008	\$0.52
			2007	\$0.13
			2006	\$0.02
			2005	\$0.02
			2004	\$0.02
			2003	\$0.10
			2002	\$0.02
			2001	\$0.02
			2000	\$0.02
			1999	\$0.01
			1998	\$0.95
			1997	\$0.51
			1996	\$0.73
			1995	\$0.53
			1994	\$0.48
			1993	\$0.48
			1992	\$0.51
			1991	\$0.86
			1990	\$0.97
			1989	\$1.09
			1988	\$0.95
	50-5050-27102	Interest Devenue	1976	\$3.97
	50-5050-27102	Interest Revenue	2020	\$48.63
			2019 2018	\$36.18 \$41.63
			2017	\$38.58
			2017	\$36.56 \$4.36
			2016	\$3.36
			2013	\$3.03
			2013	\$3.40
			2012	\$1.64
			2011	\$5.61
			2010	\$0.02
			2009	\$0.22
			2008	\$0.44
			2007	\$0.13
			2006	\$0.03
			2005	\$0.03
			2004	\$0.03
			2003	\$0.12



### Fund Revenue Distribution For Period

District Fur	d Account	Description	Year	Period Revenue
	50-5050-27102	Interest Revenue	2002	\$0.03
			2001	\$0.02
			2000	\$0.02
			1999	\$0.02
			1998	\$1.44
			1997	\$0.82
			1996	\$0.71
			1995	\$0.91
			1994	\$0.86
			1993	\$0.90
			1992	\$0.98
			1991	\$1.73
			1990	\$2.02
			1989	\$2.33
			1988	\$2.10
			1976	\$14.61
	50-5050-27103	Refund Interest Revenue	2020	(\$41.33)
			Fund Total:	\$23,424.55



### Fund Revenue Distribution For Period

From 12-01-2020 To 12-31-2020

District Fund Account Description Year Period Revenue

Distric	t Total:	\$23,424.55
Totals by Year:	2020	\$22,177.07
	2019	\$622.31
	2018	\$314.21
	2017	\$189.63
	2016	\$24.18
	2015	\$13.08
	2014	\$10.46
	2013	\$10.51
	2012	\$4.64
	2011	\$14.73
	2010	\$0.04
	2009	\$0.50
	2008	\$0.96
	2007	\$0.26
	2006	\$0.05
	2005	\$0.05
	2004	\$0.05
	2003	\$0.22
	2002	\$0.05
	2001	\$0.04
	2000	\$0.04
	1999	\$0.03
	1998	\$2.39
	1997	\$1.33
	1996	\$1.44
	1995	\$1.44
	1994	\$1.34
	1993	\$1.38
	1992	\$1.49
	1991	\$2.59
	1990	\$2.99
	1989	\$3.42
	1988	\$3.05
	1976	\$18.58



# LANE COUNTY

### Fund Revenue Distribution For Period

District Fund Ac	count	Description	Year	Period Revenue
CITY OF SPRINGFIE	LD			
50-5055	CITY OF SPRINGFIELD			
50	-5055-27101	Revenue	2020	\$687,988.99
			2019	\$18,449.43
			2018	\$8,144.22
			2017	\$4,429.86
			2016	\$592.61
			2015	\$289.08
			2014	\$219.37
			2013	\$205.98
			2012	\$85.52
			2011	\$254.23
			2010	\$0.80
			2009	\$8.40
			2008	\$14.90
			2007	\$3.46
			2006	\$0.67
			2005	\$0.64
			2004	\$0.59
			2003	\$2.40
			2002	\$0.51
			2001	\$0.29
			2000	\$0.27
			1999	\$0.22
			1998	\$16.29
			1997	\$8.89
			1996	\$11.76
			1995	\$7.78
			1994	\$7.86
			1993	\$8.74
			1992	\$10.10
			1991	\$16.34
			1990	\$18.44
			1989	\$20.99
			1988	\$18.77
			1976	\$58.06
50	-5055-27102	Interest Revenue	2020	\$1,508.96
			2019	\$1,139.16
			2018	\$1,243.93
			2017	\$1,131.39
			2016	\$130.02
			2015	\$99.62
			2014	\$88.69
			2013	\$98.38
			2012	\$46.48
			2011	\$156.01
			2010	\$0.54
			2009	\$6.37
			2008	\$11.09
			2007	\$3.08
			2006	\$0.64
			2005	\$0.66
			2004	\$0.65
			2003	\$2.82



### Fund Revenue Distribution For Period

District Fu	d Account	Description	Year	Period Revenue
	50-5055-27102	Interest Revenue	2002	\$0.63
			2001	\$0.38
			2000	\$0.37
			1999	\$0.31
			1998	\$24.72
			1997	\$14.10
			1996	\$11.38
			1995	\$13.43
			1994	\$14.11
			1993	\$16.30
			1992	\$19.53
			1991	\$32.74
			1990	\$38.23
			1989	\$44.98
			1988	\$41.31
			1976	\$252.17
	50-5055-27103	Refund Interest Revenue	2020	(\$1,280.09)
			Fund Total:	\$725,809.55



### Fund Revenue Distribution For Period

From 12-01-2020 To 12-31-2020

District Fund Account Description Year Period Revenue

Distric	t Total:	\$725,809.55
Totals by Year:	2020	\$688,217.86
	2019	\$19,588.59
	2018	\$9,388.15
	2017	\$5,561.25
	2016	\$722.63
	2015	\$388.70
	2014	\$308.06
	2013	\$304.36
	2012	\$132.00
	2011	\$410.24
	2010	\$1.34
	2009	\$14.77
	2008	\$25.99
	2007	\$6.54
	2006	\$1.31
	2005	\$1.30
	2004	\$1.24
	2003	\$5.22
	2002	\$1.14
	2001	\$0.67
	2000	\$0.64
	1999	\$0.53
	1998	\$41.01
	1997	\$22.99
	1996	\$23.14
	1995	\$21.21
	1994	\$21.97
	1993	\$25.04
	1992	\$29.63
	1991	\$49.08
	1990	\$56.67
	1989	\$65.97
	1988	\$60.08
	1976	\$310.23



# LANE COUNTY

### Fund Revenue Distribution For Period

District Fun	d Account	Description	Year	Period Revenue
CITY OF VEN	ETA			
50-5				
	50-5060-27101	Revenue	2020	\$33,806.73
			2019	\$882.83
			2018	\$415.30
			2017	\$232.95
			2016	\$29.88
			2015	\$14.68
			2014	\$10.30
			2013	\$9.63
			2012	\$4.25
			2011	\$12.84
			2010	\$0.04
			2009	\$0.39
			2008	\$0.67
			2007	\$0.18
			2006	\$0.04
			2005	\$0.02
			2004	\$0.02
			2003 2002	\$0.09 \$0.02
			2002	\$0.02 \$0.01
			2000	\$0.01
			1999	\$0.01
			1998	\$0.73
			1997	\$0.73
			1996	\$0.56
			1995	\$0.44
			1994	\$0.44
			1993	\$0.44
			1992	\$0.39
			1991	\$0.67
			1990	\$0.82
			1989	\$0.96
			1988	\$0.84
			1976	\$1.19
	50-5060-27102	Interest Revenue	2020	\$74.16
			2019	\$54.49
			2018	\$63.41
			2017	\$59.47
			2016	\$6.54
			2015	\$5.07
			2014	\$4.18
			2013	\$4.60
			2012	\$2.30
			2011	\$7.87
			2010	\$0.02
			2009	\$0.28
			2008	\$0.53
			2007	\$0.15
			2006	\$0.03
			2005	\$0.03
			2004	\$0.03
			2003	\$0.11



### Fund Revenue Distribution For Period

District Fu	nd Account	Description	Year	Period Revenue
	50-5060-27102	Interest Revenue	2002	\$0.03
			2001	\$0.02
			2000	\$0.02
			1999	\$0.01
			1998	\$1.10
			1997	\$0.60
			1996	\$0.55
			1995	\$0.77
			1994	\$0.79
			1993	\$0.82
			1992	\$0.75
			1991	\$1.33
			1990	\$1.70
			1989	\$2.05
			1988	\$1.85
			1976	\$10.68
	50-5060-27103	Refund Interest Revenue	2020	(\$62.99)
			Fund Total:	\$35,672.10



### Fund Revenue Distribution For Period

From 12-01-2020 To 12-31-2020

 District
 Fund
 Account
 Description
 Year
 Period Revenue

 District Total:
 \$35,672.10

 Totals by Year:
 2020
 \$33,817.90

 2027 33
 2020
 \$33,817.90

District Total:	\$35,672.10
Totals by Year: 2020	\$33,817.90
2019	\$937.32
2018	\$478.71
2017	\$292.42
2016	\$36.42
2015	\$19.75
2014	\$14.48
2013	\$14.23
2012	\$6.55
2011	\$20.71
2010	\$0.06
2009	\$0.67
2008	\$1.20
2007	\$0.33
2006	\$0.07
2005	\$0.05
2004	\$0.05
2003	\$0.20
2002	\$0.05
2001	\$0.03
2000	\$0.03
1999	\$0.02
1998	\$1.83
1997	\$0.98
1996	\$1.11
1995	\$1.21
1994	\$1.23
1993	\$1.26
1992	\$1.14
1991	\$2.00
1990	\$2.52
1989	\$3.01
1988	\$2.69
1976	\$11.87



### Fund Revenue Distribution For Period

District Fund	d Account	Description	Year	Period Revenue
CITY OF WES	TFIR			
50-5	065 CITY OF WESTFIR			
	50-5065-27101	Revenue	2020	\$2,668.05
			2019	\$70.47
			2018	\$32.98
			2017	\$18.49
			2016	\$2.54
			2015	\$1.25
			2014	\$0.88
			2013	\$0.80
			2012	\$0.32
			2011	\$0.99
			2009	\$0.03
			2008	\$0.06
			2007	\$0.01
			2003	\$0.01
			1998	\$0.09
			1997	\$0.05
			1996	\$0.06
			1995	\$0.05
			1994	\$0.04
			1993	\$0.04
			1992	\$0.04
			1991	\$0.07
			1990	\$0.12
			1989	\$0.13
			1988	\$0.12
	50-5065-27102	Interest Revenue	2020	\$5.79
			2019	\$4.39
			2018	\$5.01
			2017	\$4.73
			2016	\$0.56
			2015	\$0.45
			2014	\$0.35
			2013	\$0.39
			2012	\$0.17
			2011	\$0.61
			2009	\$0.02
			2008	\$0.04
			2007	\$0.01
			2003	\$0.01
			1998	\$0.13
			1997	\$0.07
			1996	\$0.07
			1995	\$0.08
			1994	\$0.08
			1993	\$0.07
			1992	\$0.08
			1991	\$0.14
			1990	\$0.24
			1989	\$0.28
			1988	\$0.26
	E0 E065 27102	Defund Interest Devenue	1976	\$1.31
	50-5065-27103	Refund Interest Revenue	2020	(\$4.96)



### Fund Revenue Distribution For Period

From 12-01-2020 To 12-31-2020

District	Fund	Account	Description Y	Year	Period Revenue
			Fund T	Γotal:	\$2,818.07
			District T	Γotal:	\$2,818.07
			Totals by Year: 2	2020	\$2,668.88
				2019	\$74.86
			2	2018	\$37.99
			2	2017	\$23.22
			2	2016	\$3.10
			2	2015	\$1.70
			2	2014	\$1.23
			2	2013	\$1.19
			2	2012	\$0.49
			2	2011	\$1.60
			2	2009	\$0.05
			2	2008	\$0.10
			2	2007	\$0.02
			2	2003	\$0.02
			1	1998	\$0.22
			1	1997	\$0.12
			1	1996	\$0.13
			1	1995	\$0.13
			1	1994	\$0.12
			1	1993	\$0.11
			1	1992	\$0.12
			1	1991	\$0.21

1990

1989

1988

1976

\$0.36

\$0.41

\$0.38

\$1.31



### Fund Revenue Distribution For Period

District	Fund	Account	Description	Ye	ear	Period Revenue	
DO NOT	DO NOT USE - SEE CIFLO						
	50-5042	CITY OF FLORENCE - LOCAL OPTIO	N				
		50-5042-27101	Revenue	19	998	\$0.16	
				19	976	\$99.77	
		50-5042-27102	Interest Revenue	19	998	\$0.24	
				Fund To	otal:	\$100.17	
				District To	otal:	\$100.17	
				Totals by Year: 19	998	\$0.40	
				19	976	\$99.77	



# LANE COUNTY

### Fund Revenue Distribution For Period

OMESON			From 12-01-2020 10 12-31-2020		
District	Fund	Account	Description	Yea	ar Period Revenue
EUG TA	X 13				
	50-5036	EUG TAX 13			
		50-5036-27101	Revenue	199	97 \$0.02
				199	96 \$0.01
				199	95 \$0.01
				199	94 \$0.01
				199	93 \$0.01
				199	92 \$0.02
				199	91 \$0.02
				199	90.08
				198	\$0.01
		50-5036-27102	Interest Revenue	199	97 \$0.02
				199	96 \$0.01
			199	95 \$0.02	
			199	94 \$0.02	
			199	93 \$0.03	
				199	92 \$0.03
				199	91 \$0.05
				199	90 \$0.17
				198	\$0.03
				197	76 \$0.44
				Fund Tot	<b>al:</b> \$1.01
				District Tot	al: \$1.01
				Totals by Year: 199	97 \$0.04
				199	96 \$0.02
				199	95 \$0.03
				199	
				199	
				199	
				199	
				199	
				198	
				197	50.44



# LANE COUNTY

### Fund Revenue Distribution For Period

District Fund Account	Description	Year	Period Revenue
EUG93-06TD			
50-5039 EUG93-06TD			
50-5039-27101	Revenue	1997	\$0.01
50-5039-27102	Interest Revenue	1997	\$0.02
		1996	\$0.01
		1976	\$0.27
		Fund Total:	\$0.31
		District Total:	\$0.31
		Totals by Year: 1997	\$0.03
		1996	\$0.01
		1976	\$0.27



### Fund Revenue Distribution For Period

District	Fund	Account	Description	Year	Period Revenue
EUG97-0	5TD				
	50-5041	EUG97-05TD			
		50-5041-27102	Interest Revenue	1997	\$0.01
				1996	\$0.01
				1976	\$0.14
				Fund Total:	\$0.16
				District Total:	\$0.16
				Totals by Year: 1997	\$0.01
				1996	\$0.01
				1976	\$0.14



# LANE COUNTY

### Fund Revenue Distribution For Period

District	Fund	Account	Description		Year	Period Revenue
EUGENE	<b>E</b> 10					
	50-5037	EUGENE 10 - GENERAL FUND				
		50-5037-27101	Revenue		1998	\$0.01
					1997	\$0.01
					1996	\$0.02
					1995	\$0.01
					1994	\$0.01
					1993	\$0.01
					1992	\$0.01
					1991	\$0.01
					1990	\$0.01
		50-5037-27102	Interest Revenue		1998	\$0.02
					1997	\$0.01
					1996	\$0.01
					1995	\$0.01
					1994	\$0.01
					1993	\$0.01
					1992	\$0.01
					1991	\$0.01
					1990	\$0.02
					1976	\$0.20
				Fund '	Total:	\$0.41
				District <sup>*</sup>	Total:	\$0.41
				Totals by Year:	1998	\$0.03
					1997	\$0.02
					1996	\$0.03
					1995	\$0.02
					1994	\$0.02
					1993	\$0.02
					1992	\$0.02
					1991	\$0.02
					1990	\$0.03
					1976	\$0.20



### Fund Revenue Distribution For Period

District	Fund	Account	Description	Year	Period Revenue
EUGENE	TD93-06	3			
	50-5038	EUGENE TD93-06			
		50-5038-27101	Revenue	1997	\$0.04
				1996	\$0.04
				1995	\$0.03
				1994	\$0.02
				1993	\$0.01
		50-5038-27102	Interest Revenue	1997	\$0.06
				1996	
				1995	\$0.05
				1994	
				1993	
				1976	\$1.12
				Fund Total	\$1.47
				District Total	\$1.47
				Totals by Year: 1997	\$0.10
				1996	\$0.09
				1995	\$0.08
				1994	\$0.06
				1993	
				1976	



# LANE COUNTY

### Fund Revenue Distribution For Period

District Fund	Account	Description	Year	Period Revenue
BAILEY SPENC	ER RURAL FIRE PROTECTION	I DIS		
60-600	04 BAILEY SPENCER RFPD			
	60-6004-27101	Revenue	2020	\$2,894.66
			2019	\$76.58
			2018	\$36.20
			2017	\$19.82
			2016	\$2.55
			2015	\$1.24
			2014	\$0.89
			2013	\$0.85
			2012	\$0.35
			2011	\$1.01
			2009	\$0.03
			2008	\$0.06
			2007	\$0.01
			2003	\$0.01
			1998	\$0.09
			1997	\$0.05
			1996	\$0.06
			1995	\$0.04
			1994	\$0.06
			1993	\$0.05
			1992	\$0.06
			1991	\$0.09
			1990	\$0.10
			1989	\$0.09
			1988	\$0.07
			1976	\$0.64
	60-6004-27102	Interest Revenue	2020	\$6.31
			2019	\$4.76
			2018	\$5.55
			2017	\$5.05
			2016	\$0.56
			2015	\$0.45
			2014	\$0.35
			2013	\$0.41
			2012	\$0.19
			2011	\$0.62
			2009	\$0.02
			2008	\$0.04
			2007	\$0.01
			2003	\$0.01
			1998	\$0.14
			1997	\$0.08
			1996	\$0.05
			1995	\$0.08
			1994	\$0.10
			1993	\$0.10
			1992	\$0.11
			1991	\$0.18
			1990	\$0.20
			1989	\$0.20
			1988	\$0.16
			1976	\$1.40



### LANE COUNTY

### Fund Revenue Distribution For Period

COUNTY		Fi	rom 12-01-2020 To 12-31-2020			
District	Fund	Account	Description		Year	Period Revenue
		60-6004-27103	Refund Interest Revenue		2020	(\$5.40)
				Fund	Total:	\$3,057.39
				District	Total:	\$3,057.39
				Totals by Year:	2020	\$2,895.57
					2019	\$81.34
					2018	\$41.75
					2017	\$24.87
					2016	\$3.11
					2015	\$1.69
					2014	\$1.24
					2013	\$1.26
					2012	\$0.54
					2011	\$1.63
					2009	\$0.05
					2008	\$0.10
					2007	\$0.02
					2003	\$0.02
					1998	\$0.23
					1997	\$0.13

1996

1995

1994

1993

1992 1991

1990

1989

1988

1976

\$0.11

\$0.12

\$0.16

\$0.15 \$0.17

\$0.27

\$0.30

\$0.29

\$0.23

\$2.04



# LANE COUNTY

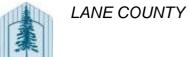
### Fund Revenue Distribution For Period

District Fund	Account	Description	Year	Period Revenue
COBURG RURAL	FIRE PROTECTION DISTRICT			
60-6008	COBURG RFPD			
	60-6008-27101	Revenue	2020	\$14,024.24
			2019	\$361.73
			2018	\$163.58
			2017	\$75.12
			2016	\$9.78
			2015	\$4.80
			2014	\$3.26
			2013	\$2.96
			2012	\$1.34
			2011	\$3.94
			2010	\$0.02
			2009	\$0.14
			2008	\$0.24
			2007	\$0.07
			2006	\$0.02
			2005	\$0.02
			2004	\$0.02
			2003	\$0.05
			2002	\$0.02
			2001	\$0.01
			2000	\$0.01
			1998	\$0.32
			1997	\$0.18
			1996	\$0.22
			1995	\$0.16
			1994	\$0.08
			1993	\$0.13
			1992	\$0.09
			1991	\$0.15
			1990	\$0.16
			1989	\$0.18
			1988	\$0.17
			1976	\$0.29
	60-6008-27102	Interest Revenue	2020	\$30.76
			2019	\$22.32
			2018	\$24.95
			2017	\$19.18
			2016	\$2.15
			2015	\$1.63
			2014	\$1.31
			2013	\$1.39
			2012	\$0.72
			2011	\$2.41
			2009	\$0.10
			2008	\$0.19
			2007	\$0.05
			2006	\$0.01
			2005	\$0.01
			2004	\$0.01
			2003	\$0.05
			2002	\$0.01
			2001	\$0.01



### Fund Revenue Distribution For Period

District	Fund	Account	Description	Year	Period Revenue
		60-6008-27102	Interest Revenue	2000	\$0.01
				1999	\$0.01
				1998	\$0.49
				1997	\$0.28
				1996	\$0.22
				1995	\$0.28
				1994	\$0.15
				1993	\$0.24
				1992	\$0.18
				1991	\$0.30
				1990	\$0.34
				1989	\$0.39
				1988	\$0.37
				1976	\$5.01
		60-6008-27103	Refund Interest Revenue	2020	(\$25.88)
		00 0000 27 100	Return interest revenue		
	62-600	8 COBURG RFPD - BOND		Fund Total:	\$14,743.15
	02-000	62-6008-27101	Revenue	2017	\$9.57
		02 0000 2	1101011100	2016	\$1.11
				2015	\$0.55
				2014	\$0.46
				2013	\$0.50
				2012	\$0.24
				2012	\$0.76
				2009	\$0.02
				2009	\$0.06
				2007	\$0.01
				2003	\$0.01
				1998	\$0.03
				1997	\$0.01
				1996	\$0.01
				1995	\$0.02
				1994	\$0.02
				1993	\$0.02
				1992	\$0.02
				1991	\$0.03
				1990	\$0.04
				1989	\$0.05
				1988	\$0.05
		62-6008-27102	Interest Revenue	2017	\$2.48
				2016	\$0.24
				2015	\$0.18
				2014	\$0.19
				2013	\$0.24
				2012	\$0.14
				2011	\$0.47
				2009	\$0.02
				2008	\$0.03
				2007	\$0.01
				2003	\$0.01
				1998	\$0.04
				1997	\$0.02
				1996	\$0.01
					Ψ0.01



# Fund Revenue Distribution For Period

COUNTY	Ž.		From 12-01-2020 To 12-31-2020		
District	Fund	Account	Description	Year	Period Revenue
		62-6008-27102	Interest Revenue	1994	\$0.03
				1993	\$0.03
				1992	\$0.04
				1991	\$0.06
				1990	\$0.08
				1989	\$0.10
				1988	\$0.11
		00 0000 07400	B ( 11 ) 1B	1976	\$0.42
		62-6008-27103	Refund Interest Revenue	2020	(\$0.09)
				Fund Total:	\$18.48
				District Total:	\$14,761.63
				Totals by Year: 2020	\$14,029.03
				2019	\$384.05
				2018	\$188.53
				2017	\$106.35
				2016	\$13.28
				2015	\$7.16
				2014	\$5.22
				2013	\$5.09
				2012	\$2.44
				2011	\$7.58
				2010	\$0.02
				2009	\$0.28
				2008	\$0.52
				2007	\$0.14
				2006	\$0.03
				2005	\$0.03
				2004	\$0.03
				2003	\$0.12
				2002	\$0.03
				2001	\$0.02
				2000	\$0.02
				1999	\$0.01
				1998	\$0.88
				1997	\$0.49
				1996	\$0.46
				1995	\$0.49
				1994	\$0.28
				1993	\$0.42
				1992	\$0.33
				1991	\$0.54
				1990	\$0.62
				1989	\$0.72
				1988	\$0.70
				1	<b>_</b>

1976

\$5.72



### Fund Revenue Distribution For Period

District	Fund	Account	Description	Year	Period Revenue
CRESW	ELL RUF	RAL FIRE PROTECTION DISTRICT			
	60-6012	2 CRESWELL RFPD			
		60-6012-27101	Revenue	2002	\$0.02
				2001	\$0.01
				2000	\$0.01
				1999	\$0.01
				1998	\$0.37
				1997	\$0.19
				1996	\$0.13
				1995	\$0.09
				1994	\$0.17
				1993	\$0.18
				1992	\$0.21
				1991	\$0.17
				1990	\$0.19
				1989	\$0.21
				1988	\$0.19
				1976	\$0.48
		60-6012-27102	Interest Revenue	2002	\$0.02
				2001	\$0.01
				2000	\$0.01
				1999	\$0.01
				1998	\$0.56
				1997	\$0.31
				1996	\$0.12
				1995	\$0.16
				1994	\$0.31
				1993	\$0.34
				1992	\$0.41
				1991	\$0.34
				1990	\$0.39
				1989	\$0.45
				1988	\$0.42
				1976	\$5.51
				Fund Total:	\$12.00



### Fund Revenue Distribution For Period

From 12-01-2020 To 12-31-2020

District	Fund	Account	Description	Year	Period Revenue
			District *	Total:	\$12.00
			Totals by Year:	2002	\$0.04
				2001	\$0.02
				2000	\$0.02
				1999	\$0.02
				1998	\$0.93
				1997	\$0.50
				1996	\$0.25
				1995	\$0.25
				1994	\$0.48
				1993	\$0.52
				1992	\$0.62
				1991	\$0.51
				1990	\$0.58
				1989	\$0.66

1988

1976

\$0.61

\$5.99



# LANE COUNTY

### Fund Revenue Distribution For Period

District Fund	Account	Description	Year	Period Revenue
DEXTER RURAL	FIRE PROTECTION DISTRICT			
60-6020	DEXTER RFPD			
	60-6020-27101	Revenue	2020	\$7,433.09
			2019	\$192.98
			2018	\$90.49
			2017	\$50.95
			2016	\$6.61
			2015	\$3.24
			2014	\$2.28
			2013	\$2.15
			2012	\$0.89
			2011	\$3.42
			2010	\$0.02
			2009	\$0.12
			2008	\$0.21
			2007	\$0.06
			2003	\$0.02
			1998	\$0.19
			1997	\$0.10
			1996	\$0.15
			1995	\$0.06
			1994	\$0.06
			1993	\$0.06
			1992	\$0.05
			1991	\$0.12
			1990	\$0.14
			1989	\$0.16
			1988	\$0.15
			1976	\$0.32
	60-6020-27102	Interest Revenue	2020	\$16.31
			2019	\$11.92
			2018	\$13.79
			2017	\$13.02
			2016	\$1.46
			2015	\$1.12
			2014	\$0.93
			2013	\$1.04
			2012	\$0.48
			2011	\$2.09
			2009	\$0.08
			2008	\$0.17
			2007	\$0.05
			2006	\$0.01
			2005	\$0.01
			2004	\$0.01
			2003	\$0.03 \$0.04
			2002	\$0.01 \$0.20
			1998	\$0.29
			1997	\$0.16
			1996	\$0.15
			1995	\$0.10
			1994	\$0.11
			1993	\$0.12
			1992	\$0.10



### Fund Revenue Distribution For Period

From 12-01-2020 To 12-31-2020

OUNTY			From 12-01-2020 To 12-31-2020		
istrict	Fund	Account	Description	Year	Period Revenu
		60-6020-27102	Interest Revenue	1991	\$0.2
				1990	\$0.2
				1989	\$0.3
				1988	\$0.3
				1976	\$2.9
		60-6020-27103	Refund Interest Revenue	2020	(\$13.8
				Fund Total:	\$7,841.9
				District Total:	\$7,841.9
				Totals by Year: 2020	\$7,435.5
				2019	\$204.9
				2018	\$104.2
				2017	\$63.9
				2016	\$8.0
				2015	\$4.
				2014	\$3.2
				2013	\$3.
				2012	\$1.3
				2011	\$5.
				2010	\$0.
				2009	\$0
				2008	\$0.
				2007	\$0.
				2006	\$0.
				2005	\$0.
				2004	\$0.
				2003	\$0.
				2002	\$0.
				1998	\$0.
				1997	\$0.: \$0.:
					\$0.: \$0.:
				1996	
				1995	\$0.
				1994	\$0.
				1993	\$0.
				1992	\$0.
				1991	\$0.3
				1990	\$0.4
				1989	\$0.9
				1988	\$0.4

1976

\$3.27



### Fund Revenue Distribution For Period

District	Fund	Account	Description	Year	Period Revenue
DO NOT	USE - S	EE FDLAKRFPD			
	60-6086	LAKE CREEK RFPD - GAP BOND			
		60-6086-27101	Revenue	1998	\$0.03
		60-6086-27102	Interest Revenue	1998	\$0.05
				Fund Total:	\$0.08
				District Total:	\$0.08
				Totals by Year: 1998	\$0.08



### Fund Revenue Distribution For Period

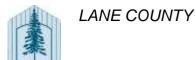
District Fund	Account	Description	Year	Period Revenue
DO NOT USE - S	EE FDLOWRFPD			
60-608	7 LOWELL RFPD - GAP BOND			
	60-6087-27101	Revenue	1998	\$0.06
	60-6087-27102	Interest Revenue	1998	\$0.09
			Fund Total:	\$0.15
			District Total:	\$0.15
			Totals by Year: 1998	\$0.15



# LANE COUNTY

### Fund Revenue Distribution For Period

District Fund	Account	Description	Year	Period Revenue
EUGENE RUR	AL FIRE PROTECTION DISTRICT	Г1		
60-60	28 EUGENE RFPD 1			
	60-6028-27101	Revenue	2020	\$8,042.70
			2019	\$209.68
			2018	\$99.13
			2017	\$54.30
			2016	\$7.12
			2015	\$3.46
			2014	\$2.38
			2013	\$2.10
			2012	\$0.75
			2011	\$2.03
			2009	\$0.07
			2008	\$0.12
			2007	\$0.03
			2003	\$0.02
			1998	\$0.25
			1997	\$0.13
			1996	\$0.15
			1995	\$0.08
			1994	\$0.08
			1993	\$0.08
			1992	\$0.09
			1991	\$0.14
			1990	\$0.17
			1989	\$0.14
			1988	\$0.13
			1976	\$0.44
	60-6028-27102	Interest Revenue	2020	\$17.59
			2019	\$12.94
			2018	\$15.11
			2017	\$13.90
			2016	\$1.57
			2015	\$1.18
			2014	\$0.96
			2013	\$1.01
			2012	\$0.41
			2011	\$1.25
			2009	\$0.06
			2008	\$0.11
			2007	\$0.04
			2006	\$0.01
			2005	\$0.01
			2004	\$0.01
			2003	\$0.04
			2002	\$0.01
			2001	\$0.01
			2000	\$0.01
			1998	\$0.38
			1997	\$0.21
			1996	\$0.15
			1995	\$0.14
			1994	\$0.14
			1993	\$0.15



### Fund Revenue Distribution For Period

From 12-01-2020 To 12-31-2020

From 12-01-2020 To 12-31-2020					
District	Fund	Account	Description	Year	Period Revenue
		60-6028-27102	Interest Revenue	1992	\$0.18
				1991	\$0.29
				1990	\$0.35
				1989	\$0.30
				1988	\$0.28
				1976	\$3.71
		60-6028-27103	Refund Interest Revenue	2020	(\$14.98)
				Fund Total:	\$8,483.30
				District Total:	\$8,483.30
				Totals by Year: 2020	\$8,045.31
				2019	\$222.62
				2018	\$114.24
				2017	\$68.20
				2016	\$8.69
				2015	\$4.64
				2014	\$3.34
				2013	\$3.11
				2012	\$1.16
				2011	\$3.28
				2009	\$0.13
				2008	\$0.23
				2007	\$0.07
				2006	\$0.01
				2005	\$0.01
				2004	\$0.01
				2003	\$0.06
				2002	\$0.01
				2001	\$0.01
				2000	\$0.01
				1998	\$0.63
				1997	\$0.34
				1996	\$0.30
				1995	\$0.22
				1994	\$0.22
				1993	\$0.23
				1992	\$0.27
				1991	\$0.43
				1990	\$0.52
				1989	\$0.44
				1988	\$0.44
				1900	φυ.41

1976

\$4.15



# LANE COUNTY

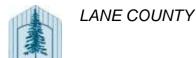
### Fund Revenue Distribution For Period

District Fun	d Account	Description	Year	Period Revenue
GOSHEN RUF	RAL FIRE PROTECTION DISTRIC	т		
60-6	032 GOSHEN RFPD			
	60-6032-27101	Revenue	2020	\$11,106.80
			2019	\$366.42
			2018	\$172.65
			2017	\$96.04
			2016	\$12.76
			2015	\$6.22
			2014	\$4.40
			2013	\$4.18
			2012	\$1.76
			2011	\$3.97
			2010	\$0.02
			2009	\$0.14
			2008	\$0.24
			2007	\$0.07
			2006	\$0.02
			2005	\$0.02
			2004	\$0.02
			2003	\$0.05
			2002	\$0.02
			2001	\$0.01
			2000	\$0.01
			1998	\$0.35
			1997	\$0.18
			1996	\$0.26
			1995	\$0.20
			1994	\$0.20
			1993	\$0.20
			1992	\$0.24
			1991	\$0.30
			1990	\$0.45
			1989	\$0.53
			1988	\$0.43
			1976	\$0.83
	60-6032-27102	Interest Revenue	2020	\$24.37
			2019	\$22.63
			2018	\$26.37
			2017	\$24.54
			2016	\$2.80
			2015	\$2.13
			2014	\$1.78
			2013	\$2.00
			2012	\$0.94
			2011	\$2.42
			2009	\$0.10
			2008	\$0.19 \$0.05
			2007	\$0.05 \$0.01
			2006	\$0.01
			2005	\$0.01
			2004	\$0.01 \$0.05
			2003	\$0.05 \$0.01
			2002	\$0.01
			2001	\$0.01



### Fund Revenue Distribution For Period

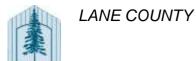
District	Fund	Account	Description	Year	Period Revenue
		60-6032-27102	Interest Revenue	2000	\$0.01
				1999	\$0.01
				1998	\$0.53
				1997	\$0.29
				1996	\$0.25
				1995	\$0.34
				1994	\$0.36
				1993	\$0.38
				1992	\$0.46
				1991	\$0.60
				1990	\$0.93
				1989	\$1.13
				1988	\$0.95
				1976	\$5.12
		60-6032-27103	Refund Interest Revenue	2020	(\$21.27)
				Fund Total:	\$11,880.50



#### Fund Revenue Distribution For Period

From 12-01-2020 To 12-31-2020

**Period Revenue** District Fund Account Description Year **District Total:** \$11,880.50 Totals by Year: 2020 \$11,109.90 2019 \$389.05 2018 \$199.02 2017 \$120.58



### Fund Revenue Distribution For Period

	L DUD		Description		Year	Period Revenue
60	L KUK	AL FIRE PROTECTION DISTRICT				
	0-6034	HAZELDELL RFPD				
		60-6034-27101	Revenue		2020	\$3,304.66
					2019	\$85.82
					2018	\$40.53
					2017	\$22.57
					2016	\$2.95
					2015	\$1.44
					2014	\$0.69
					2013	\$0.96
					2012	\$0.39
					2011	\$1.22
					2009	\$0.04
					2008	\$0.06
					2007	\$0.01
					2003	\$0.01
		60-6034-27102	Interest Revenue		2020	\$7.22
					2019	\$5.32
					2018	\$6.20
					2017	\$5.74
					2016	\$0.61
					2015	\$0.50
					2014	\$0.27 \$0.46
					2013 2012	\$0.46 \$0.22
					2012	\$0.22 \$0.75
					2009	\$0.73 \$0.04
					2009	\$0.04 \$0.06
					2007	\$0.01
					2007	\$0.01
		60-6034-27103	Refund Interest Revenue		2020	(\$6.14)
		66 666 1 27 166	residing interest revenue	Fund	Total:	\$3,482.62
				Distric		\$3,482.62
				Totals by Year:	2020	\$3,305.74
					2019	\$91.14
					2018	\$46.73
					2017	\$28.31
					2016	\$3.56
					2015	\$1.94
					2014	\$0.96
					2013	\$1.42
					2012	\$0.61
					2011	\$1.97
					2009	\$0.08
					2008	\$0.12
					2007	\$0.02
					2003	\$0.02



# LANE COUNTY

### Fund Revenue Distribution For Period

District Fund	d Account	Description	Year	Period Revenue
JUNCTION CI	TY RURAL FIRE PROTECTION D	DIST		
60-60	036 JUNCTION CITY RFPD			
	60-6036-27101	Revenue	2020	\$27,940.62
			2019	\$736.62
			2018	\$339.20
			2017	\$185.03
			2016	\$24.08
			2015	\$11.93
			2014	\$10.35
			2013	\$9.84
			2012	\$4.22
			2011	\$8.64
			2010	\$0.02
			2009	\$0.28
			2008	\$0.51
			2007	\$0.16
			2006	\$0.02
			2005	\$0.03
			2004	\$0.02
			2003	\$0.07
			2002	\$0.02
			2001	\$0.01
			2000	\$0.01
			1998	\$0.30
			1997	\$0.16
			1996	\$0.21
			1995	\$0.16
			1994	\$0.16
			1993	\$0.16
			1992	\$0.19
			1991	\$0.29
			1990	\$0.22
			1989	\$0.21
			1988	\$0.19
			1976	\$0.96
	60-6036-27102	Interest Revenue	2020	\$61.30
			2019	\$45.48
			2018	\$51.78
			2017	\$47.25
			2016	\$5.31
			2015	\$4.12
			2014	\$4.19
			2013	\$4.71
			2012	\$2.29
			2011	\$5.31
			2010	\$0.02
			2009	\$0.21
			2008	\$0.45 \$0.44
			2007	\$0.14
			2006	\$0.03
			2005	\$0.03
			2004	\$0.02
			2003	\$0.08
			2002	\$0.02



### Fund Revenue Distribution For Period

District	Fund	Account	Description	Year	Period Revenue
		60-6036-27102	Interest Revenue	2001	\$0.01
				2000	\$0.01
				1999	\$0.01
				1998	\$0.46
				1997	\$0.25
				1996	\$0.21
				1995	\$0.28
				1994	\$0.29
				1993	\$0.30
				1992	\$0.36
				1991	\$0.58
				1990	\$0.45
				1989	\$0.46
				1988	\$0.43
				1976	\$4.51
		60-6036-27103	Refund Interest Revenue	2020	(\$52.00)
				Fund Total:	\$29.464.24



From 12-01-2020 To 12-31-2020

District Fund Account Description Year Period Revenue

District Total: \$29,464.24

Distric	t Total:	\$29,464.24
Totals by Year:	2020	\$27,949.92
	2019	\$782.10
	2018	\$390.98
	2017	\$232.28
	2016	\$29.39
	2015	\$16.05
	2014	\$14.54
	2013	\$14.55
	2012	\$6.51
	2011	\$13.95
	2010	\$0.04
	2009	\$0.49
	2008	\$0.96
	2007	\$0.30
	2006	\$0.05
	2005	\$0.06
	2004	\$0.04
	2003	\$0.15
	2002	\$0.04
	2001	\$0.02
	2000	\$0.02
	1999	\$0.01
	1998	\$0.76
	1997	\$0.41
	1996	\$0.42
	1995	\$0.44
	1994	\$0.45
	1993	\$0.46
	1992	\$0.55
	1991	\$0.87
	1990	\$0.67
	1989	\$0.67
	1988	\$0.62
	1976	\$5.47



### Fund Revenue Distribution For Period

District Fu	ind Account	Description	Year	Period Revenue
LAKE CREE	K RURAL FIRE PROTECTION DIS	т		
60	-6039 LAKE CREEK RFPD			
	60-6039-27101	Revenue	2020	\$2,448.10
			2019	\$64.48
			2018	\$30.08
			2017	\$17.13
			2016	\$2.30
			2015	\$1.14
			2014	\$0.81
			2013	\$0.72
			2012	\$0.31
			2011	\$0.90
			2009	\$0.02
			2008	\$0.06
			2007	\$0.01
			2003	\$0.01
			1998	\$0.06
			1997	\$0.05
			1996	\$0.06
			1995	\$0.05
			1994	\$0.02
			1993	\$0.03
			1992	\$0.03
			1991	\$0.05
			1990	\$0.06
			1989	\$0.07
			1988	\$0.06
	60-6039-27102	Interest Revenue	2020	\$5.33
			2019	\$3.99
			2018	\$4.58
			2017	\$4.37
			2016	\$0.50
			2015	\$0.39
			2014	\$0.31
			2013	\$0.35
			2012	\$0.17
			2011	\$0.55
			2009	\$0.02
			2008	\$0.03
			2007	\$0.01
			2003	\$0.01
			1998	\$0.09
			1997	\$0.08
			1996	\$0.07
			1995	\$0.09
			1994	\$0.04
			1993	\$0.05
			1992	\$0.06
			1991	\$0.10
			1990	\$0.11
			1989	\$0.14
			1988	\$0.13
			1976	\$1.38
	60-6039-27103	Refund Interest Revenue	2020	(\$4.57)



### Fund Revenue Distribution For Period

From 12-01-2020 To 12-31-2020

District	Fund	Account	Description	Year	Period Revenue
				Fund Total:	\$2,584.99
				District Total:	\$2,584.99
				Totals by Year: 2020	\$2,448.86
				2019	\$68.47
				2018	\$34.66
				2017	\$21.50
				2016	\$2.80
				2015	\$1.53
				2014	\$1.12
				2013	\$1.07
				2012	\$0.48
				2011	\$1.45
				2009	\$0.04
				2008	\$0.09
				2007	\$0.02
				2003	\$0.02
				1998	\$0.15
				1997	\$0.13
				1996	\$0.13
				1995	\$0.14
				1994	\$0.06
				1993	\$0.08
				1992	\$0.09
				1991	\$0.15

1990

1989

1988

1976

\$0.17

\$0.21

\$0.19

\$1.38



# LANE COUNTY

### Fund Revenue Distribution For Period

District Fund	Account	Description	Year	Period Revenue
LANE FIRE AU	THORITY			
60-60	30 LANE COUNTY FIRE DISTRICT #	l		
	60-6030-27101	Revenue	2016	\$49.45
			2015	\$24.14
			2014	\$17.10
			2013	\$16.07
			2012	\$6.64
			2011	\$20.06
			2010	\$0.06
			2009	\$0.64
			2008	\$1.16
			2007	\$0.30
			2006	\$0.06
			2005	\$0.06
			2004	\$0.06
			2003	\$0.20
			2002	\$0.06
			2001	\$0.03
			2000	\$0.03
			1999	\$0.02
			1998	\$1.67
			1997	\$0.88
			1996	\$1.28
			1995	\$0.93
			1994	\$0.87
			1993	\$0.88
			1992	\$0.98
			1991	\$1.53
			1990	\$1.78
			1989	\$1.79
			1988	\$1.70
			1976	\$0.47
	60-6030-27102	Interest Revenue	2016	\$10.85
			2015	\$8.33
			2014	\$6.90
			2013	\$7.66
			2012	\$3.62
			2011	\$12.32
			2010	\$0.04
			2009	\$0.49
			2008	\$0.95
			2007	\$0.28
			2006	\$0.06
			2005	\$0.06
			2004	\$0.06
			2003	\$0.24
			2002	\$0.07 \$0.04
			2001	\$0.04 \$0.04
			2000	\$0.04
			1999	\$0.03
			1998	\$2.53
			1997	\$1.40 \$1.34
			1996	\$1.24
			1995	\$1.60



### Fund Revenue Distribution For Period

District	Fund	Account	Description	Year	Period Revenue
		60-6030-27102	Interest Revenue	1994	\$1.56
				1993	\$1.64
				1992	\$1.90
				1991	\$3.07
				1990	\$3.70
				1989	\$3.83
				1988	\$3.74
				1976	\$25.01
		60-6030-27103	Refund Interest Revenue	2020	(\$2.99)
				Fund Total:	\$251.17
	60-6040				
		60-6040-27101	Revenue	2020	\$96,329.26
				2019	\$2,534.14
				2018	\$1,196.60
				2017	\$665.13
				2016	\$36.61
				2015	\$17.71
				2014	\$11.66
				2013	\$11.16
				2012	\$4.55
				2011	\$13.53
				2010	\$0.04
				2009	\$0.45
				2008	\$0.79
				2007	\$0.21
				2006	\$0.04
				2005	\$0.04
				2004	\$0.04
				2003	\$0.15
				2002	\$0.04
				2001	\$0.02
				2000	\$0.02
				1999	\$0.02
				1998	\$1.27
				1997	\$0.68
				1996	\$0.89
				1995	\$0.67
				1994	\$0.68
				1993	\$0.69
				1992	\$0.76
				1991	\$1.24
				1990	\$1.40
				1989	\$1.53
				1988	\$1.38
		60-6040-27102	Interest Revenue	2020	\$211.28
				2019	\$156.48
				2018	\$182.78
				2017	\$169.88
				2016	\$8.04
				2015	\$6.11
				2014	\$4.71
				2013	\$5.33
				2012	\$2.48
				2011	\$8.29



### Fund Revenue Distribution For Period

District	Fund	Account	Description	Year	Period Revenue
		60-6040-27102	Interest Revenue	2010	\$0.02
				2009	\$0.34
				2008	\$0.65
				2007	\$0.19
				2006	\$0.04
				2005	\$0.04
				2004	\$0.04
				2003	\$0.18
				2002	\$0.05
				2001	\$0.03
				2000	\$0.03
				1999	\$0.02
				1998	\$1.93
				1997	\$1.08
				1996	\$0.85
				1995	\$1.15
				1994	\$1.21
				1993	\$1.28
				1992	\$1.47
				1991	\$2.49
				1990	\$2.90
				1989	\$3.29
				1988	\$3.05
				1976	\$19.24
		60-6040-27103	Refund Interest Revenue	2020	(\$176.54)
				Fund Total:	\$101,453.81



From 12-01-2020 To 12-31-2020

District Fund Account Description Year Period Revenue

District	Total:	\$101,704.98
Totals by Year:	2020	\$96,361.01
	2019	\$2,690.62
	2018	\$1,379.38
	2017	\$835.01
	2016	\$104.95
	2015	\$56.29
	2014	\$40.37
	2013	\$40.22
	2012	\$17.29
	2011	\$54.20
	2010	\$0.16
	2009	\$1.92
	2008	\$3.55
	2007	\$0.98
	2006	\$0.20
	2005	\$0.20
	2004	\$0.20
	2003	\$0.77
	2002	\$0.22
	2001	\$0.12
	2000	\$0.12
	1999	\$0.09
	1998	\$7.40
	1997	\$4.04
	1996	\$4.26
	1995	\$4.35
	1994	\$4.32
	1993	\$4.49
	1992	\$5.11
	1991	\$8.33
	1990	\$9.78
	1989	\$10.44
	1988	\$9.87
	1976	\$44.72



# LANE COUNTY

### Fund Revenue Distribution For Period

District Fund	Account	Description	Year	Period Revenue
LORANE RURA	L FIRE PROTECTION DISTRICT	т		
60-604	42 LORANE RFPD			
	60-6042-27101	Revenue	2020	\$2,192.05
			2019	\$57.63
			2018	\$27.65
			2017	\$15.33
			2016	\$2.28
			2015	\$1.11
			2014	\$0.84
			2013	\$0.77
			2012	\$0.32
			2011	\$1.04
			2009	\$0.03
			2008	\$0.09
			2007	\$0.02
			2003	\$0.01
			1998	\$0.12
			1997	\$0.06
			1996	\$0.09
			1995	\$0.06
			1994	\$0.06
			1993	\$0.03
			1992	\$0.03
			1991	\$0.04
			1990	\$0.06
			1989	\$0.07
			1988	\$0.07
	60-6042-27102	Interest Revenue	2020	\$4.76
			2019	\$3.53
			2018	\$4.20
			2017	\$3.93
			2016	\$0.49
			2015	\$0.39
			2014	\$0.31
			2013	\$0.37
			2012	\$0.17
			2011	\$0.64
			2009	\$0.02
			2008	\$0.07
			2007	\$0.02
			2003	\$0.01
			2002	\$0.01
			1998	\$0.18
			1997	\$0.10
			1996	\$0.08
			1995	\$0.10
			1994	\$0.11
			1993	\$0.06
			1992	\$0.05
			1991	\$0.09 \$0.13
			1990	\$0.12 \$0.15
			1989	\$0.15
			1988	\$0.15 \$1.75
			1976	\$1.75



#### Fund Revenue Distribution For Period

From 12-01-2020 To 12-31-2020

CHESCH			110111 12-01-2020 10 12-31-2020		
District	Fund	Account	Description	Year	Period Revenue
		60-6042-27103	Refund Interest Revenue	2020	(\$4.11)
				Fund Total:	\$2,317.61
				District Total:	\$2,317.61
				Totals by Year: 2020	\$2,192.70
				2019	\$61.16
				2018	\$31.85
				2017	\$19.26
				2016	\$2.77

2015

2014

2013

2012

2011

2009

2008

2007 2003

2002

1998

1997

1996

1995

1994

1993

1992

1991

1990

1989

1988

1976

\$1.50

\$1.15

\$1.14

\$0.49

\$1.68

\$0.05

\$0.16 \$0.04

\$0.02

\$0.01

\$0.30

\$0.16

\$0.17

\$0.16

\$0.17

\$0.09

\$0.08

\$0.13

\$0.18

\$0.22

\$0.22

\$1.75



# LANE COUNTY

### Fund Revenue Distribution For Period

District Fund	Account	Description	Year	Period Revenue
LOWELL RUR	AL FIRE PROTECTION DISTRICT			
60-60-	44 LOWELL RFPD			
	60-6044-27101	Revenue	2020	\$10,124.49
			2019	\$264.95
			2018	\$123.75
			2017	\$68.55
			2016	\$8.93
			2015	\$4.34
			2014	\$3.04
			2013	\$2.87
			2012	\$1.24
			2011	\$3.70
			2010	\$0.02
			2009	\$0.14
			2008	\$0.24
			2007	\$0.07
			2006	\$0.02
			2005	\$0.02
			2004	\$0.02
			2003	\$0.06
			2002	\$0.02
			2001	\$0.01
			2000	\$0.01
			1998	\$0.24
			1997	\$0.16
			1996	\$0.22
			1995	\$0.15
			1994	\$0.15
			1993	\$0.16
			1992	\$0.18
			1991	\$0.28
			1990	\$0.16
			1989	\$0.18
			1988	\$0.16
			1976	\$0.49
	60-6044-27102	Interest Revenue	2020	\$22.16
			2019	\$16.34
			2018	\$18.88
			2017	\$17.52
			2016	\$1.94
			2015	\$1.48
			2014	\$1.21
			2013	\$1.36
			2012	\$0.66
			2011	\$2.26
			2009	\$0.10
			2008	\$0.19
			2007	\$0.06
			2006	\$0.01
			2005	\$0.01
			2004	\$0.01
			2003	\$0.05
			2002	\$0.02
			2001	\$0.01



### Fund Revenue Distribution For Period

District	Fund	Account	Description	Year	Period Revenue
		60-6044-27102	Interest Revenue	2000	\$0.01
				1999	\$0.01
				1998	\$0.36
				1997	\$0.25
				1996	\$0.20
				1995	\$0.27
				1994	\$0.28
				1993	\$0.29
				1992	\$0.35
				1991	\$0.57
				1990	\$0.34
				1989	\$0.40
				1988	\$0.35
				1976	\$4.50
		60-6044-27103	Refund Interest Revenue	2020	(\$18.85)
				Fund Total:	\$10,682.62



From 12-01-2020 To 12-31-2020

District Fund Account Description Year Period Revenue

Distric	t Total:	\$10,682.62
Totals by Year:	2020	\$10,127.80
	2019	\$281.29
	2018	\$142.63
	2017	\$86.07
	2016	\$10.87
	2015	\$5.82
	2014	\$4.25
	2013	\$4.23
	2012	\$1.90
	2011	\$5.96
	2010	\$0.02
	2009	\$0.24
	2008	\$0.43
	2007	\$0.13
	2006	\$0.03
	2005	\$0.03
	2004	\$0.03
	2003	\$0.11
	2002	\$0.04
	2001	\$0.02
	2000	\$0.02
	1999	\$0.01
	1998	\$0.60
	1997	\$0.41
	1996	\$0.42
	1995	\$0.42
	1994	\$0.43
	1993	\$0.45
	1992	\$0.53
	1991	\$0.85
	1990	\$0.50
	1989	\$0.58
	1988	\$0.51
	1976	\$4.99



# LANE COUNTY

### Fund Revenue Distribution For Period

District Fund	Account	Description	Year	Period Revenue
MAPLETON FI	RE DEPARTMENT			
60-60	60 MAPLETON FIRE DISTRICT			
	60-6060-27101	Revenue	2020	\$1,836.51
			2019	\$48.72
			2018	\$23.43
			2017	\$19.25
			2016	\$2.55
			2015	\$1.24
			2014	\$0.88
			2013	\$0.82
			2012	\$0.35
			2011	\$1.04
			2009	\$0.03
			2008	\$0.06
			2007	\$0.01
			2003	\$0.01
			1998	\$0.08
			1997	\$0.04
			1996	\$0.05
			1995	\$0.04
			1994	\$0.04
			1993	\$0.04
			1992	\$0.05
			1991	\$0.07
			1990	\$0.08
			1989	\$0.09
			1988	\$0.08
			1976	\$0.19
	60-6060-27102	Interest Revenue	2020	\$4.01
			2019	\$3.00
			2018	\$3.56
			2017	\$4.93
			2016	\$0.56
			2015	\$0.45
			2014	\$0.35
			2013	\$0.40
			2012	\$0.19
			2011	\$0.64
			2009	\$0.02
			2008	\$0.06
			2007	\$0.01
			2003	\$0.01
			1998	\$0.12
			1997	\$0.06
			1996	\$0.05
			1995	\$0.07
			1994	\$0.07
			1993	\$0.07
			1992	\$0.09
			1991	\$0.14 \$0.17
			1990	\$0.17 \$0.20
			1989	\$0.20
			1988	\$0.18
			1976	\$1.14



#### Fund Revenue Distribution For Period

From 12-01-2020 To 12-31-2020

District Fund	Account	Description	Year	Period Revenue
	60-6060-27103	Refund Interest Revenue	2020	(\$3.49)
			Fund Total:	\$1,952.81
			District Total:	\$1,952.81
		Total	Is by Year: 2020	\$1,837.03
			2019	\$51.72
			2018	\$26.99
			2017	\$24.18

2016

2015

2014

2013

2012

2011

2009

2008

2007 2003

1998

1997

1996

1995

1994

1993

1992

1991

1990

1989

1988

1976

\$3.11

\$1.69

\$1.23

\$1.22

\$0.54

\$1.68

\$0.05

\$0.12 \$0.02

\$0.02

\$0.20

\$0.10

\$0.10

\$0.11

\$0.11

\$0.11

\$0.14

\$0.21

\$0.25

\$0.29

\$0.26

\$1.33



# LANE COUNTY

### Fund Revenue Distribution For Period

District F	Fund A	Account	Description	Year	Period Revenue
		FIRE PROTECTION DISTRICT			
6	60-6072	MCKENZIE RFPD			
	(	60-6072-27101	Revenue	2020	\$32,688.72
				2019	\$797.08
				2018	\$377.04
				2017	\$208.90
				2016	\$27.52
				2015	\$13.45
				2014	\$9.53
				2013	\$9.05
				2012	\$3.76
				2011	\$11.33
				2010	\$0.04
				2009	\$0.40
				2008	\$0.72
				2007	\$0.19
				2006	\$0.04
				2005	\$0.04
				2004	\$0.04
				2003	\$0.14
				2002	\$0.04
				2001	\$0.02
				2000	\$0.02
				1999	\$0.01
				1998	\$0.80
				1997	\$0.42
				1996	\$0.62
				1995	\$0.46
				1994	\$0.46
				1993	\$0.47
				1992	\$0.54
				1991	\$0.84
				1990	\$0.93
				1989	\$0.70
				1988	\$0.63
				1976	\$1.52
	(	60-6072-27102	Interest Revenue	2020	\$71.69
				2019	\$49.21
				2018	\$57.59
				2017	\$53.35
				2016	\$6.00
				2015	\$4.65
				2014	\$3.85
				2013	\$4.32
				2012	\$2.04
				2011	\$6.95
				2010	\$0.02
				2009	\$0.31
				2008	\$0.59
				2007	\$0.18
				2006	\$0.04
				2005	\$0.04
				2004	\$0.04
				2003	\$0.16



### Fund Revenue Distribution For Period

District	Fund	Account	Description	Year	Period Revenue
		60-6072-27102	Interest Revenue	2002	\$0.04
				2001	\$0.03
				2000	\$0.03
				1999	\$0.01
				1998	\$1.21
				1997	\$0.66
				1996	\$0.61
				1995	\$0.80
				1994	\$0.83
				1993	\$0.88
				1992	\$1.04
				1991	\$1.67
				1990	\$1.92
				1989	\$1.50
				1988	\$1.40
				1976	\$11.82
		60-6072-27103	Refund Interest Revenue	2020	(\$60.50)
				Fund Total:	\$34,381.45
	62-6072	2 MCKENZIE RFPD - BOND			
		62-6072-27101	Revenue	1998	\$0.01
				1997	\$0.02
				1996	\$0.04
				1995	\$0.02
				1994	\$0.02
				1993	\$0.02
				1992	\$0.03
				1991	\$0.05
				1990	\$0.07
				1989	\$0.08
				1988	\$0.08
		62-6072-27102	Interest Revenue	1998	\$0.02
				1997	\$0.03
				1996	\$0.03
				1995	\$0.03
				1994	\$0.04
				1993	\$0.05
				1992	\$0.06
				1991	\$0.10
				1990	\$0.14
				1989	\$0.17
				1988	\$0.17
				1976	\$0.51
				Fund Total:	\$1.79



From 12-01-2020 To 12-31-2020

District Fund Account Description Year Period Revenue

Distric	t Total:	\$34,383.24
Totals by Year:	2020	\$32,699.91
	2019	\$846.29
	2018	\$434.63
	2017	\$262.25
	2016	\$33.52
	2015	\$18.10
	2014	\$13.38
	2013	\$13.37
	2012	\$5.80
	2011	\$18.28
	2010	\$0.06
	2009	\$0.71
	2008	\$1.31
	2007	\$0.37
	2006	\$0.08
	2005	\$0.08
	2004	\$0.08
	2003	\$0.30
	2002	\$0.08
	2001	\$0.05
	2000	\$0.05
	1999	\$0.02
	1998	\$2.04
	1997	\$1.13
	1996	\$1.30
	1995	\$1.31
	1994	\$1.35
	1993	\$1.42
	1992	\$1.67
	1991	\$2.66
	1990	\$3.06
	1989	\$2.45
	1988	\$2.28
	1976	\$13.85



# LANE COUNTY

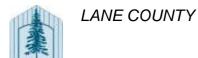
# Fund Revenue Distribution For Period

District Fund	Account	Description	Year	Period Revenue
MOHAWK VALL	EY RURAL FIRE PROTECTION	DIST		
60-604	5 MOHAWK VALLEY RFPD			
	60-6045-27101	Revenue	2020	\$16,419.08
			2019	\$431.74
			2018	\$202.01
			2017	\$92.00
			2016	\$12.00
			2015	\$5.84
			2014	\$4.13
			2013	\$3.86
			2012	\$1.60
			2011	\$4.78
			2010	\$0.02
			2009	\$0.15
			2008	\$0.34
			2007	\$0.10
			2006	\$0.02
			2005	\$0.02
			2004	\$0.02
			2003	\$0.07
			2002	\$0.02
			2001	\$0.01
			2000	\$0.01
			1999	\$0.01
			1998	\$0.41
			1997	\$0.22
			1996	\$0.34
			1995	\$0.19
			1994	\$0.19
			1993	\$0.19
			1992	\$0.22
			1991	\$0.34
			1990	\$0.28
			1989	\$0.49
	00 0045 07400	latered Decrease	1988	\$0.44
	60-6045-27102	Interest Revenue	2020	\$35.99
			2019	\$26.67
			2018	\$30.87
			2017	\$23.49
			2016	\$2.62 \$2.00
			2015	
			2014	\$1.65 \$1.83
			2013 2012	\$1.83 \$0.86
			2012	\$0.86 \$2.92
			2011	\$0.02
			2010	\$0.02 \$0.11
			2009	\$0.11
			2007	\$0.08
			2007	\$0.02
			2005	\$0.02
			2003	\$0.02
			2004	\$0.02
			2003	\$0.02
			2002	ψ0.02



### Fund Revenue Distribution For Period

District	Fund	Account	Description	Year	Period Revenue
		60-6045-27102	Interest Revenue	2001	\$0.01
				2000	\$0.01
				1999	\$0.01
				1998	\$0.63
				1997	\$0.35
				1996	\$0.34
				1995	\$0.32
				1994	\$0.34
				1993	\$0.35
				1992	\$0.42
				1991	\$0.68
				1990	\$0.58
				1989	\$1.04
				1988	\$0.97
				1976	\$6.21
		60-6045-27103	Refund Interest Revenue	2020	(\$30.39)
				Fund Total:	\$17.292.57



From 12-01-2020 To 12-31-2020

District Fund Account Description Year Period Revenue

| District Total: \$17,292.57

District Total:	\$17,292.57
Totals by Year: 2020	\$16,424.68
2019	\$458.41
2018	\$232.88
2017	\$115.49
2016	\$14.62
2015	\$7.84
2014	\$5.78
2013	\$5.69
2012	\$2.46
2011	\$7.70
2010	\$0.04
2009	\$0.26
2008	\$0.63
2007	\$0.18
2006	\$0.04
2005	\$0.04
2004	\$0.04
2003	\$0.15
2002	\$0.04
2001	\$0.02
2000	\$0.02
1999	\$0.02
1998	\$1.04
1997	\$0.57
1996	\$0.68
1995	\$0.51
1994	\$0.53
1993	\$0.54
1992	\$0.64
1991	\$1.02
1990	\$0.86
1989	\$1.53
1988	\$1.41
1976	\$6.21



### Fund Revenue Distribution For Period

District	Fund	Account	Description	Year	Period Revenue
MONRO	E RURAI	FIRE PROTECTION DISTRICT 5J			
	60-6046	6 MONROE RFPD			
		60-6046-27101	Revenue	2020	\$591.36
				2019	\$16.23
				2018	\$8.02
				2017	\$4.44
				2016	\$0.59
				2015	\$0.30
				2014	\$0.20
				2013	\$0.19
				2012	\$0.07
				2011	\$0.24
				1998	\$0.03
				1997	\$0.02
				1996	\$0.01
				1995	\$0.01
				1994	\$0.01
				1993	\$0.01
				1992	\$0.01
				1991	\$0.01
				1990	\$0.02
				1989	\$0.01
				1988	\$0.01
				1976	\$0.04
		60-6046-27102	Interest Revenue	2020	\$1.30
				2019	\$1.01
				2018	\$1.22
				2017	\$1.13
				2016	\$0.11
				2015	\$0.11
				2014	\$0.08
				2013	\$0.09
				2012	\$0.04
				2011	\$0.15
				1998	\$0.05
				1997	\$0.03
				1996	\$0.02
				1995	\$0.02
				1994	\$0.02
				1993	\$0.01
				1992	\$0.02
				1991	\$0.03
				1990	\$0.04
				1989	\$0.03
				1988	\$0.02
				1976	\$0.45
		60-6046-27103	Refund Interest Revenue	2020	(\$1.11)
				Fund Total:	\$626.70



#### Fund Revenue Distribution For Period

From 12-01-2020 To 12-31-2020

District Fund Year **Period Revenue** Account Description **District Total:** \$626.70 Totals by Year: 2020 \$591.55 2019 \$17.24 2018 \$9.24 2017 \$5.57 2016 \$0.70 2015 \$0.41 2014 \$0.28 2013 \$0.28 2012 \$0.11 2011 \$0.39 1998 \$0.08 1997 \$0.05 1996 \$0.03 1995 \$0.03 1994 \$0.03 1993 \$0.02 1992 \$0.03 1991 \$0.04 1990 \$0.06

1989

1988

1976

\$0.04

\$0.03

\$0.49



# LANE COUNTY

### Fund Revenue Distribution For Period

District Fund	Account	Description	Year	Period Revenue
	. OF FORESTRY			
55-000	0 OREGON DEPT. OF FORESTRY			
	55-0000-27101	Revenue	2020	\$5,796.01
			2019	\$148.86
			2018	\$73.44
			2017	\$32.39
			2016	\$4.29
			2015	\$2.09
			2014	\$1.55
			2013	\$1.65
			2012	\$0.67
			2011	\$1.96
			2009	\$0.06
			2008	\$0.12
			2007	\$0.02
			2003	\$0.02
			1998	\$1.27
			1997	\$0.69
			1996	\$0.83
			1995	\$0.63
			1994	\$0.65
			1993	\$0.81
			1992	\$0.97
			1991	\$1.31
			1990	\$1.07
			1989	\$1.42
			1988	\$0.81
			1976	\$1.43
	55-0000-27102	Interest Revenue	2020	\$12.72
			2019	\$9.17
			2018	\$11.22
			2017	\$8.25
			2016	\$0.94
			2015	\$0.73
			2014	\$0.63
			2013	\$0.79
			2012	\$0.38
			2011	\$1.21
			2009	\$0.05
			2008	\$0.09
			2007	\$0.03
			2006	\$0.01
			2005	\$0.01
			2004	\$0.01
			2003	\$0.03
			2002	\$0.01
			1998	\$1.92
			1997	\$1.10
			1996	\$0.80
			1995	\$1.09
			1994	\$1.17
			1993	\$1.51
			1992	\$1.88
			1991	\$2.63



### Fund Revenue Distribution For Period

District	Fund	Account	Description	Year	Period Revenue
		55-0000-27102	Interest Revenue	1990	\$2.22
				1989	\$3.03
				1988	\$1.78
				1976	\$19.59
		55-0000-27103	Refund Interest Revenue	2020	(\$10.72)
				Fund Total:	\$6,149.30
	55-0001				
		55-0001-27101	Revenue	2020	\$6,744.21
				2019	\$182.34
				2018	\$88.83
				2017	\$33.48
				2016	\$4.51
				2015	\$2.26
				2014	\$1.65
				2013	\$1.65
				2012	\$0.68
				2011	\$2.11
				2009	\$0.06
				2008	\$0.21
				2007	\$0.02
				2003	\$0.02
		55-0001-27102	Interest Revenue	2020	\$14.81
				2019	\$11.25
				2018	\$13.59
				2017	\$8.55
				2016	\$0.99
				2015	\$0.79
				2014	\$0.69
				2013	\$0.79
				2012	\$0.38
				2011	\$1.29
				2009	\$0.06
				2008	\$0.12
				2007	\$0.03
				2006	\$0.01
				2005	\$0.01
				2004	\$0.01
				2003	\$0.03
				2002	\$0.01
		55-0001-27103	Refund Interest Revenue	2020	(\$12.51)
				Fund Total:	\$7,102.93
	55-0002	OREGON DEPT. OF FORESTRY			. ,
		55-0002-27101	Revenue	2020	\$9,511.96
				2019	\$253.53
				2018	\$107.33
				2017	\$67.00
				2016	\$8.67
				2015	\$4.25
				2014	\$3.10
				2013	\$2.98
				2012	\$1.22
				2011	\$3.59



### Fund Revenue Distribution For Period

District	Fund	Account	Description	Year	Period Revenue
		55-0002-27101	Revenue	2009	\$0.13
				2008	\$0.24
				2007	\$0.06
				2006	\$0.02
				2005	\$0.02
				2004	\$0.02
				2003	\$0.05
				2002	\$0.02
				2001	\$0.01
				2000	\$0.01
				1999	\$0.01
		55-0002-27102	Interest Revenue	2020	\$20.82
				2019	\$15.66
				2018	\$16.41
				2017	\$17.11
				2016	\$1.91
				2015	\$1.45
				2014	\$1.25
				2013	\$1.42
				2012	\$0.64
				2011	\$2.19
				2009	\$0.10
				2008	\$0.17
				2007	\$0.05
				2006	\$0.01
				2005	\$0.01
				2004	\$0.01
				2003	\$0.05
				2002	\$0.01
				2001	\$0.01
				2000	\$0.01
		EE 0002 27102	Refund Interest Revenue	1999	\$0.01 (\$17.71)
		55-0002-27103	Refund Interest Revenue	2020	(\$17.71)
	55-000	3 OREGON DEPT. OF FORESTRY		Fund Total:	\$10,025.83
	00 000	55-0003-27101	Revenue	2020	\$12,275.92
		00 0000 27 101	revende	2019	\$330.08
				2018	\$142.37
				2017	\$82.39
				2016	\$11.16
				2015	\$5.38
				2014	\$3.82
				2013	\$3.72
				2012	\$1.58
				2011	\$4.76
				2010	\$0.02
				2009	\$0.16
				2008	\$0.43
				2007	\$0.07
				2006	\$0.02
				2005	\$0.02
				2004	\$0.02
				2003	\$0.06
				2002	\$0.02



### Fund Revenue Distribution For Period

District	Fund	Account	Description	Year	Period Revenue
		55-0003-27101	Revenue	2001	\$0.01
				1999	\$0.01
		55-0003-27102	Interest Revenue	2020	\$26.95
				2019	\$20.37
				2018	\$21.72
				2017	\$21.04
				2016	\$2.46
				2015	\$1.84
				2014	\$1.53
				2013	\$1.76
				2012	\$0.85
				2011	\$2.91
				2010	\$0.02
				2009	\$0.11
				2008	\$0.23
				2007	\$0.06
				2006	\$0.01
				2005	\$0.01
				2004	\$0.01
				2003	\$0.05
				2002	\$0.02
				2001	\$0.01
				1999	\$0.01
		55-0003-27103	Refund Interest Revenue	2020	(\$22.88)
				Fund Total:	\$12,941.11



From 12-01-2020 To 12-31-2020

District Fund Account Description Year Period Revenue

District Total: \$36,219.17

Distric	t Total:	\$36,219.17
Totals by Year:	2020	\$34,339.58
	2019	\$971.26
	2018	\$474.91
	2017	\$270.21
	2016	\$34.93
	2015	\$18.79
	2014	\$14.22
	2013	\$14.76
	2012	\$6.40
	2011	\$20.02
	2010	\$0.06
	2009	\$0.73
	2008	\$1.61
	2007	\$0.34
	2006	\$0.08
	2005	\$0.08
	2004	\$0.08
	2003	\$0.31
	2002	\$0.09
	2001	\$0.04
	2000	\$0.02
	1999	\$0.04
	1998	\$3.19
	1997	\$1.79
	1996	\$1.63
	1995	\$1.72
	1994	\$1.82
	1993	\$2.32
	1992	\$2.85
	1991	\$3.94
	1990	\$3.29
	1989	\$4.45
	1988	\$2.59
	1976	\$21.02



# LANE COUNTY

### Fund Revenue Distribution For Period

District Fund	Account	Description	Year	Period Revenue
PLEASANT HIL	L RURAL FIRE PROTECTION DIS	ST		
60-604	48 PLEASANT HILL RFPD			
	60-6048-27101	Revenue	2020	\$8,294.64
			2019	\$215.32
			2018	\$101.39
			2017	\$57.42
			2016	\$7.46
			2015	\$3.62
			2014	\$2.54
			2013	\$2.45
			2012	\$0.99
			2011	\$2.95
			2009	\$0.08
			2008	\$0.15
			2007	\$0.03
			2003	\$0.02
			1998	\$0.27
			1997	\$0.14
			1996	\$0.20
			1995	\$0.15
			1994	\$0.15
			1993	\$0.15
			1992	\$0.20
			1991	\$0.22
			1990	\$0.25
			1989	\$0.33
			1988	\$0.31
			1976	\$0.31
	60-6048-27102	Interest Revenue	2020	\$18.18
			2019	\$13.33
			2018	\$15.49
			2017	\$14.68
			2016	\$1.65
			2015	\$1.25
			2014	\$1.03
			2013	\$1.18
			2012	\$0.54
			2011	\$1.80
			2009	\$0.07
			2008	\$0.13
			2007	\$0.04
			2006	\$0.01
			2005	\$0.01
			2004	\$0.01
			2003	\$0.04
			2002	\$0.01
			2001	\$0.01
			2000	\$0.01
			1999	\$0.01
			1998	\$0.41
			1997	\$0.23
			1996	\$0.19
			1995	\$0.26
			1994	\$0.27



COUNTY			From 12-01-2020 To 12-31-2020		
District	Fund	Account	Description	Year	Period Revenue
		60-6048-27102	Interest Revenue	1993	\$0.29
				1992	\$0.38
				1991	\$0.44
				1990	\$0.52
				1989	\$0.70
				1988	\$0.68
				1976	\$4.10
		60-6048-27103	Refund Interest Revenue	2020	(\$15.45)
				Fund Total:	\$8,754.24
				District Total:	\$8,754.24
				Totals by Year: 2020	\$8,297.37
				2019	\$228.65
				2018	\$116.88
				2017	\$72.10
				2016	\$9.11
				2015	\$4.87
				2014	\$3.57
				2013	\$3.63
				2012	\$1.53
				2011	\$4.75
				2009	\$0.15
				2008	\$0.28
				2007	\$0.07
				2006	\$0.01
				2005	\$0.01
				2004	\$0.01
				2003	\$0.06
				2002	\$0.01
				2001	\$0.01
				2000	\$0.01
				1999	\$0.01
				1998	\$0.68
				1997	\$0.37
				1996	\$0.39
				1995	\$0.41
				1994	\$0.42
				1993	\$0.44
				1992	\$0.58
				1991	\$0.66
				1990	\$0.77
				1989	\$1.03
				1988	\$0.99

1976

\$4.41



# LANE COUNTY

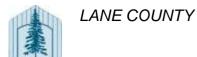
### Fund Revenue Distribution For Period

District Fund	l Account	Description	Year	Period Revenue
SANTA CLARA	RURAL FIRE PROTECTION DI	ST		
60-60	52 SANTA CLARA RFPD			
	60-6052-27101	Revenue	2020	\$21,725.07
			2019	\$572.55
			2018	\$270.79
			2017	\$150.63
			2016	\$19.89
			2015	\$9.72
			2014	\$4.84
			2013	\$7.31
			2012	\$3.00
			2011	\$9.02
			2010	\$0.02
			2009	\$0.28
			2008	\$0.33
			2007	\$0.10
			2006	\$0.02
			2005	\$0.02
			2004	\$0.02
			2003	\$0.07
			2002	\$0.02
			2001	\$0.01
			2000	\$0.01
			1999	\$0.01
			1998	\$0.63
			1997	\$0.34
			1996	\$0.49
			1995	\$0.36
			1994	\$0.36
			1993	\$0.37
			1992	\$0.42
			1991	\$0.66
			1990	\$0.73
			1989	\$0.83
			1988	\$0.75
			1976	\$1.19
	60-6052-27102	Interest Revenue	2020	\$47.65
			2019	\$35.34
			2018	\$41.37
			2017	\$38.46
			2016	\$4.36
			2015	\$3.36
			2014	\$1.96
			2013	\$3.50
			2012	\$1.63
			2011	\$5.55
			2010	\$0.02 \$0.33
			2009	\$0.22 \$0.38
			2008	\$0.28
			2007	\$0.08
			2006	\$0.02
			2005	\$0.02
			2004	\$0.02
			2003	\$0.08



### Fund Revenue Distribution For Period

District Fund	Account	Description	Year	Period Revenue
	60-6052-27102	Interest Revenue	2002	\$0.02
			2001	\$0.01
			2000	\$0.01
			1999	\$0.01
			1998	\$0.96
			1997	\$0.54
			1996	\$0.46
			1995	\$0.62
			1994	\$0.65
			1993	\$0.68
			1992	\$0.82
			1991	\$1.32
			1990	\$1.52
			1989	\$1.78
			1988	\$1.65
			1976	\$9.66
	60-6052-27103	Refund Interest Revenue	2020	(\$40.54)
			Fund Total:	\$22,944.95



From 12-01-2020 To 12-31-2020

District Fund Account Description Year Period Revenue

Distric	t Total:	\$22,944.95
Totals by Year:	2020	\$21,732.18
	2019	\$607.89
	2018	\$312.16
	2017	\$189.09
	2016	\$24.25
	2015	\$13.08
	2014	\$6.80
	2013	\$10.81
	2012	\$4.63
	2011	\$14.57
	2010	\$0.04
	2009	\$0.50
	2008	\$0.61
	2007	\$0.18
	2006	\$0.04
	2005	\$0.04
	2004	\$0.04
	2003	\$0.15
	2002	\$0.04
	2001	\$0.02
	2000	\$0.02
	1999	\$0.02
	1998	\$1.59
	1997	\$0.88
	1996	\$0.95
	1995	\$0.98
	1994	\$1.01
	1993	\$1.05
	1992	\$1.24
	1991	\$1.98
	1990	\$2.25
	1989	\$2.61
	1988	\$2.40
	1976	\$10.85



# LANE COUNTY

### Fund Revenue Distribution For Period

District Fund	Account	Description	Year	Period Revenue
SIUSLAW VALL	EY FIRE & RESCUE			
60-605	6 SIUSLAW VALLEY FIRE & R	ESCUE		
	60-6056-27101	Revenue	2020	\$55,195.83
			2019	\$1,448.27
			2018	\$502.32
			2017	\$276.22
			2016	\$36.42
			2015	\$17.84
			2014	\$12.74
			2013	\$10.02
			2012	\$3.97
			2011	\$11.89
			2010	\$0.02
			2009	\$0.29
			2008	\$0.58
			2007	\$0.16
			2006	\$0.02
			2005	\$0.02
			2004	\$0.02
			2003	\$0.10
			2002	\$0.02
			2001	\$0.01
			2000	\$0.01
			1999	\$0.01
			1998	\$0.84
			1997	\$0.47
			1996	\$0.57
			1995	\$0.18
			1994	\$0.18
			1993	\$0.19
			1992	\$0.21
			1991	\$0.33
			1990	\$0.37
			1989	\$0.41
			1988	\$0.37
			1976	\$0.78
	60-6056-27102	Interest Revenue	2020	\$121.10
	33 333 2 2		2019	\$89.44
			2018	\$76.72
			2017	\$70.51
			2016	\$7.96
			2015	\$6.17
			2014	\$5.15
			2013	\$4.79
			2012	\$2.17
			2011	\$7.30
			2010	\$0.02
			2009	\$0.23
			2008	\$0.46
			2007	\$0.14
			2007	\$0.03
			2005	\$0.03
			2003	\$0.03
			2004	\$0.03
			2003	φυ.12



### Fund Revenue Distribution For Period

District	Fund	Account	Description	Year	Period Revenue
		60-6056-27102	Interest Revenue	2002	\$0.03
				2001	\$0.02
				2000	\$0.02
				1999	\$0.02
				1998	\$1.27
				1997	\$0.74
				1996	\$0.55
				1995	\$0.32
				1994	\$0.33
				1993	\$0.35
				1992	\$0.40
				1991	\$0.66
				1990	\$0.76
				1989	\$0.88
				1988	\$0.82
				1976	\$13.27
		60-6056-27103	Refund Interest Revenue	2020	(\$101.29)
				Fund Total:	\$57,833.20



From 12-01-2020 To 12-31-2020

District Fund Account Description Year Period Revenue

Distric	t Total:	\$57,833.20
Totals by Year:	2020	\$55,215.64
	2019	\$1,537.71
	2018	\$579.04
	2017	\$346.73
	2016	\$44.38
	2015	\$24.01
	2014	\$17.89
	2013	\$14.81
	2012	\$6.14
	2011	\$19.19
	2010	\$0.04
	2009	\$0.52
	2008	\$1.04
	2007	\$0.30
	2006	\$0.05
	2005	\$0.05
	2004	\$0.05
	2003	\$0.22
	2002	\$0.05
	2001	\$0.03
	2000	\$0.03
	1999	\$0.03
	1998	\$2.11
	1997	\$1.21
	1996	\$1.12
	1995	\$0.50
	1994	\$0.51
	1993	\$0.54
	1992	\$0.61
	1991	\$0.99
	1990	\$1.13
	1989	\$1.29
	1988	\$1.19
	1976	\$14.05



### Fund Revenue Distribution For Period

District	Fund	Account	Description	Year	Period Revenue
SOUTH	LANE CO	OUNTY FIRE & RESCUE			
	60-6065	SOUTH LANE COUNTY FIRE &	RESCUE		
		60-6065-27101	Revenue	2020	\$74,473.77
				2019	\$1,945.46
				2018	\$926.27
				2017	\$514.90
				2016	\$67.42
				2015	\$27.22
				2014	\$18.97
				2013	\$17.99
				2012	\$5.29
				2011	\$15.79
				2010	\$0.04
				2009	\$0.50
				2008	\$0.91
				2007	\$0.25
				2006	\$0.04
				2005	\$0.04
				2004	\$0.04
				2003	\$0.16
		60-6065-27102	Interest Revenue	2020	\$163.32
				2019	\$120.11
				2018	\$141.49
				2017	\$131.52
				2016	\$14.79
				2015	\$9.39
				2014	\$7.67
				2013	\$8.61
				2012	\$2.87
				2011	\$9.69
				2010	\$0.04
				2009	\$0.38
				2008	\$0.75
				2007	\$0.21
				2006	\$0.05
				2005	\$0.05
				2004	\$0.05
				2003	\$0.19
		60-6065-27103	Refund Interest Revenue	2020	(\$137.82)
				Fund Total:	\$78,488.42



#### Fund Revenue Distribution For Period

From 12-01-2020 To 12-31-2020

District Fund Description Year **Period Revenue** Account **District Total:** \$78,488.42 \$74,499.27 Totals by Year: 2020 2019 \$2,065.57 2018 \$1,067.76 2017 \$646.42 2016 \$82.21 2015 \$36.61 2014 \$26.64 2013 \$26.60 2012 \$8.16 2011 \$25.48 2010 \$0.08 2009 \$0.88 2008 \$1.66 2007 \$0.46 2006 \$0.09

2005

2004

2003

\$0.09

\$0.09

\$0.35



# LANE COUNTY

### Fund Revenue Distribution For Period

District	Fund	Account	Description	Year	Period Revenue
SOUTHE	RN LAN	E COUNTY FIRE PROTECT	ION DIS		
	60-6064	4 SOUTHERN LANE COU	NTY FIRE PROTECTION DISTRICT		
		60-6064-27101	Revenue	2002	\$0.02
				2001	\$0.01
				2000	\$0.01
				1999	\$0.01
				1998	\$0.50
				1997	\$0.27
				1996	\$0.39
				1995	\$0.29
				1994	\$0.28
				1993	\$0.29
				1992	\$0.33
				1991	\$0.51
				1990	\$0.60
				1989	\$0.74
				1988	\$0.67
				1976	\$3.88
		60-6064-27102	Interest Revenue	2002	\$0.02
				2001	\$0.01
				2000	\$0.01
				1999	\$0.01
				1998	\$0.76
				1997	\$0.43
				1996	\$0.37
				1995	\$0.49
				1994	\$0.51
				1993	\$0.53
				1992	\$0.63
				1991	\$1.02
				1990	\$1.25
				1989	\$1.58
				1988	\$1.48
				1976	\$7.61
				Fund Total:	\$25.51



### Fund Revenue Distribution For Period

From 12-01-2020 To 12-31-2020

District	Fund	Account	Description		Year	Period Revenue
				Distric	t Total:	\$25.51
				Totals by Year:	2002	\$0.04
					2001	\$0.02
					2000	\$0.02
					1999	\$0.02
					1998	\$1.26
					1997	\$0.70
					1996	\$0.76
					1995	\$0.78
					1994	\$0.79
					1993	\$0.82
					1992	\$0.96
					1991	\$1.53
					1990	\$1.85
					1989	\$2.32

1988

1976

\$2.15

\$11.49



### Fund Revenue Distribution For Period

District Fund	l Account	Description	Year	Period Revenue
SWISSHOME	DEADWOOD RURAL FIRE PROTEC	CTION		
60-60	068 SWISSHOME DEADWOOD R	RFPD		
	60-6068-27101	Revenue	2020	\$1,572.26
			2019	\$41.43
			2018	\$15.23
			2017	\$8.51
			2016	\$1.12
			2015	\$0.55
			2014	\$0.38
			2013	\$0.38
			2012	\$0.16
			2011	\$0.48
			2009	\$0.01
			2008	\$0.03
			2007	\$0.01
			1998	\$0.05
			1997	\$0.03
			1996	\$0.04
			1995	\$0.02
			1994	\$0.02
			1993	\$0.02
			1992	\$0.02
			1991	\$0.04
			1990	\$0.05
			1989	\$0.06
			1988	\$0.06
			1976	\$0.28
	60-6068-27102	Interest Revenue	2020	\$3.44
			2019	\$2.54
			2018	\$2.34
			2017	\$2.21
			2016	\$0.24
			2015	\$0.18
			2014	\$0.15
			2013	\$0.17
			2012	\$0.08
			2011	\$0.29
			2009	\$0.01
			2008	\$0.03 \$0.01
			2007 2003	\$0.01 \$0.01
			1998	\$0.07
			1997	\$0.07 \$0.04
			1996	\$0.04 \$0.04
			1995	\$0.04
			1993	\$0.04
			1993	\$0.04 \$0.05
			1993	\$0.05
			1991	\$0.09
			1990	\$0.09
			1989	\$0.13
			1988	\$0.13
			1976	\$0.74
	60-6068-27103	Refund Interest Revenue	2020	(\$2.90)
	00-0000-21 103	IZEIGIIG IIIGIGSI IZEVEIIGE	2020	(φ2.90)



### Fund Revenue Distribution For Period

From 12-01-2020 To 12-31-2020

District	Account	Description	Year	Period Revenue
			Fund Total:	\$1,651.55
			District Total:	\$1,651.55
			Totals by Year: 2020	\$1,572.80
			2019	\$43.97
			2018	\$17.57
			2017	\$10.72
			2016	\$1.36
			2015	\$0.73
			2014	\$0.53
			2013	\$0.55
			2012	\$0.24
			2011	\$0.77
			2009	\$0.02
			2008	\$0.06
			2007	\$0.02
			2003	\$0.01
			1998	\$0.12
			1997	\$0.07
			1996	\$0.08
			1995	\$0.06
			1994	\$0.06
			1993	\$0.07
			1992	\$0.07
			1991	\$0.13

1990

1989

1988

1976

\$0.15

\$0.19

\$0.18

\$1.02



### Fund Revenue Distribution For Period

District Fund	Account	Description	Year	Period Revenue
	IZIE RURAL FIRE PROTECTIO			
60-607	75 UPPER MCKENZIE RFPI	)		
	60-6075-27101	Revenue	2020	\$5,054.08
			2019	\$129.09
			2018	\$60.66
			2017	\$34.50
			2016	\$4.54
			2015	\$2.23
			2014	\$1.57
			2013	\$1.51
			2012	\$0.44
			2011	\$1.32
			2009	\$0.04
			2008	\$0.06
			2007	\$0.01
			2003	\$0.01
			1998	\$0.10
			1997	\$0.05
			1996	\$0.08
			1995	\$0.06
			1994	\$0.06
			1993	\$0.06
			1992	\$0.03
			1991	\$0.04
			1990	\$0.05
			1989	\$0.05
			1988	\$0.05
	60-6075-27102	Interest Revenue	2020	\$11.09
			2019	\$7.92
			2018	\$9.29
			2017	\$8.84
			2016	\$1.00
			2015	\$0.78
			2014	\$0.65
			2013	\$0.72
			2012	\$0.24
			2011	\$0.81
			2009	\$0.03
			2008	\$0.06
			2007	\$0.01
			2003	\$0.01
			1998	\$0.15
			1997	\$0.08
			1996	\$0.08
			1995	\$0.10
			1994	\$0.11
			1993	\$0.12
			1992	\$0.05
			1991	\$0.08 \$0.10
			1990	\$0.10 \$0.11
			1989	\$0.11 \$0.11
			1988	\$0.11 \$1.45
	60 6075 07400	Defund Interest Dever-	1976	\$1.45
	60-6075-27103	Refund Interest Revenue	2020	(\$9.40)



### Fund Revenue Distribution For Period

From 12-01-2020 To 12-31-2020

District	Fund	Account	Description	Year	Period Revenue
				Fund Total:	\$5,325.28
				District Total:	\$5,325.28
				Totals by Year: 2020	\$5,055.77
				2019	\$137.01
				2018	\$69.95
				2017	\$43.34
				2016	\$5.54
				2015	\$3.01
				2014	\$2.22
				2013	\$2.23
				2012	\$0.68
				2011	\$2.13
				2009	\$0.07
				2008	\$0.12
				2007	\$0.02
				2003	\$0.02
				1998	\$0.25
				1997	\$0.13
				1996	\$0.16
				1995	\$0.16
				1994	\$0.17
				1993	\$0.18
				1992	\$0.08
				1991	\$0.12
				1990	\$0.15
				T .	

1989

1988

1976

\$0.16

\$0.16

\$1.45



# LANE COUNTY

### Fund Revenue Distribution For Period

		Description	Year	Period Revenue
WILLAKENZIE F	RURAL FIRE PROTECTION DIST			
60-608	30 WILLAKENZIE RFPD			
	60-6080-27101	Revenue	2020	\$11,861.56
			2019	\$312.25
			2018	\$147.46
			2017	\$81.86
			2016	\$10.79
			2015	\$5.34
			2014	\$3.84
			2013	\$3.82
			2012	\$1.60
			2011	\$4.73
			2010	\$0.02
			2009	\$0.16
			2008	\$0.28
			2007	\$0.07
			2006	\$0.02
			2005	\$0.02
			2004	\$0.02
			2003	\$0.07
			2002	\$0.02
			2001	\$0.01
			2000	\$0.01
			1998	\$0.54
			1997	\$0.28
			1996	\$0.33
			1995	\$0.21
			1994	\$0.22
			1993	\$0.20
			1992	\$0.24
			1991	\$0.37
			1990	\$0.41
			1989	\$0.43
			1988	\$0.39
			1976	\$2.11
	60-6080-27102	Interest Revenue	2020	\$25.99
			2019	\$19.29
			2018	\$22.51
			2017	\$20.92
			2016	\$2.37
			2015	\$1.83
			2014	\$1.53
			2013	\$1.81
			2012	\$0.86
			2011	\$2.89
			2010	\$0.02
			2009	\$0.11
			2008	\$0.23
			2007	\$0.06
			2006	\$0.01
			2005	\$0.02
			2004	\$0.02
			2003	\$0.02
			2002	\$0.07
			2002	ψ0.02



### Fund Revenue Distribution For Period

District	Fund	Account	Description	Year	Period Revenue
		60-6080-27102	Interest Revenue	2001	\$0.01
				2000	\$0.01
				1999	\$0.01
				1998	\$0.81
				1997	\$0.44
				1996	\$0.32
				1995	\$0.36
				1994	\$0.40
				1993	\$0.38
				1992	\$0.46
				1991	\$0.74
				1990	\$0.85
				1989	\$0.93
				1988	\$0.86
				1976	\$7.89
		60-6080-27103	Refund Interest Revenue	2020	(\$22.13)
				Fund Total:	\$12.532.58



### Fund Revenue Distribution For Period

From 12-01-2020 To 12-31-2020

District Fund **Period Revenue** Account Description Year **District Total:** \$12,532.58 Totals by Year: 2020 \$11,865.42 2019 \$331.54 2018 \$169.97 2017 \$102.78 2016 \$13.16 2015 \$7.17 2014 \$5.37 2013 \$5.63 2012 \$2.46 2011 \$7.62 2010 \$0.04 2009 \$0.27 2008 \$0.51 2007 \$0.13 2006 \$0.03 2005 \$0.04 2004 \$0.04 2003 \$0.14 2002 \$0.04 2001 \$0.02 2000 \$0.02 1999 \$0.01 1998 \$1.35 1997 \$0.72 1996 \$0.65 1995 \$0.57 1994 \$0.62

1993

1992

1991

1990

1989

1988

1976

\$0.58

\$0.70

\$1.11

\$1.26

\$1.36

\$1.25

\$10.00



# LANE COUNTY

### Fund Revenue Distribution For Period

District Fund	Account	Description	Year	Period Revenue
ZUMWALT RUF	RAL FIRE PROTECTION DISTR	ICT		
60-60	84 ZUMWALT RFPD			
	60-6084-27101	Revenue	2020	\$6,479.90
			2019	\$171.13
			2018	\$82.82
			2017	\$45.61
			2016	\$6.17
			2015	\$2.87
			2014	\$2.01
			2013	\$1.90
			2012	\$0.77
			2011	\$2.30
			2009	\$0.07
			2008	\$0.12
			2007	\$0.03
			2003	\$0.02
			1998	\$0.24
			1997	\$0.12
			1996	\$0.13
			1995	\$0.14
			1994	\$0.15
			1993	\$0.15
			1992	\$0.17
			1991	\$0.24
			1990	\$0.20
			1989	\$0.22
			1988	\$0.20
			1976	\$0.93
	60-6084-27102	Interest Revenue	2020	\$14.21
			2019	\$10.55
			2018	\$12.65
			2017	\$11.66
			2016	\$1.36
			2015	\$0.99
			2014	\$0.82
			2013	\$0.90
			2012	\$0.42
			2011	\$1.41
			2009	\$0.06
			2008	\$0.12
			2007	\$0.04
			2006	\$0.01
			2005	\$0.01
			2004	\$0.01
			2003	\$0.04
			2002	\$0.01
			2001	\$0.01
			2000	\$0.01
			1998	\$0.37
			1997	\$0.20
			1996	\$0.13
			1995	\$0.24
			1994	\$0.26
			1993	\$0.28



### Fund Revenue Distribution For Period

From 12-01-2020 To 12-31-2020

COUNTY	2		From 12-01-2020 To 12-31-2020		
District	Fund	Account	Description	Year	Period Revenue
		60-6084-27102	Interest Revenue	1992	\$0.33
				1991	\$0.49
				1990	\$0.41
				1989	\$0.47
				1988	\$0.44
				1976	\$3.54
		60-6084-27103	Refund Interest Revenue	2020	(\$12.08)
				Fund Total:	\$6,848.98
				District Total:	\$6,848.98
				Totals by Year: 2020	\$6,482.03
				2019	\$181.68
				2018	\$95.47
				2017	\$57.27
				2016	\$7.53
				2015	\$3.86
				2014	\$2.83
				2013	\$2.80
				2012	\$1.19
				2012	\$3.71
				2009	\$0.13
				2009	\$0.13
				2007	\$0.07
				2006	\$0.01
				2005	\$0.01
				2004	\$0.01
				2003	\$0.06
				2002	\$0.01
				2001	\$0.01
				2000	\$0.01
				1998	\$0.61
				1997	\$0.32
				1996	\$0.26
				1995	\$0.38
				1994	\$0.41
				1993	\$0.43
				1992	\$0.50
				1991	\$0.73
				1990	\$0.61
				1989	\$0.69
				1988	\$0.64

1976

\$4.47



# LANE COUNTY

### Fund Revenue Distribution For Period

District Fu	nd Account	Description	Year	Period Revenue
	E LIBRARY DISTRICT			
69	-6925 FERN RIDGE LIBRARY DI			
	69-6925-27101	Revenue	2020	\$14,283.01
			2019	\$372.57
			2018	\$174.81
			2017	\$97.21
			2016	\$10.89
			2015	\$5.24
			2014	\$3.66
			2013	\$3.32
			2012	\$1.41
			2011	\$4.35
			2010	\$0.02
			2009	\$0.15
			2008	\$0.27
			2007	\$0.07
			2006	\$0.02
			2005	\$0.02
			2003	\$0.02
			2002	\$0.01
			2001	\$0.01
			2000	\$0.01
			1998	\$0.21
			1997	\$0.11
			1996	\$0.15
			1995	\$0.10
			1994	\$0.13
	69-6925-27102	Interest Revenue	2020	\$31.32
			2019	\$23.00
			2018	\$26.73
			2017	\$24.83
			2016	\$2.40
			2015	\$1.79
			2014	\$1.46
			2013	\$1.58
			2012	\$0.76
			2011	\$2.66
			2009	\$0.11
			2008	\$0.20
			2007	\$0.06
			2006	\$0.01
			2005	\$0.01
			2004	\$0.01
			2003	\$0.03
			2002	\$0.01
			2001	\$0.01
			2000	\$0.01
			1999	\$0.01
			1998	\$0.32
			1997	\$0.18
			1996	\$0.15
			1995	\$0.18
			1994	\$0.24
			1976	\$3.15



### Fund Revenue Distribution For Period

COUNTY			From 12-01-2020 To 12-31-2020		
District	Fund	Account	Description	Year	Period Revenue
		69-6925-27103	Refund Interest Revenue	2020	(\$26.47)
				Fund Total:	\$15,052.52
				District Total:	\$15,052.52
				Totals by Year: 2020	\$14,287.86
				2019	\$395.57
				2018	\$201.54
				2017	\$122.04
				2016	\$13.29
				2015	\$7.03
				2014	\$5.12
				2013	\$4.90
				2012	\$2.17
				2011	\$7.01
				2010	\$0.02
				2009	\$0.26
				2008	\$0.47
				2007	\$0.13
				2006	\$0.03
				2005	\$0.03
				2004	\$0.01
				2003	\$0.05
				2002	\$0.02
				2001	\$0.02
				2000	\$0.02
				1999	\$0.01
				1998	\$0.53
				1997	\$0.29

1996

1995 1994

1976

\$0.30 \$0.28

\$0.37

\$3.15



### Fund Revenue Distribution For Period

District	Fund	Account	Description	Year	Period Revenue
LANE LI	BRARY [	DISTRICT			
	69-6950	LANE LIBRARY DISTRICT			
		69-6950-27101	Revenue	2020	\$8,826.87
				2019	\$232.24
				2018	\$108.89
				2017	\$59.45
				2016	\$7.77
				2015	\$3.75
				2014	\$2.65
				2013	\$2.56
				2012	\$1.07
				2011	\$3.10
				2009	\$0.09
				2008	\$0.16
				2007	\$0.03
		69-6950-27102	Interest Revenue	2020	\$19.33
				2019	\$14.36
				2018	\$16.64
				2017	\$15.18
				2016	\$1.70
				2015	\$1.30
				2014	\$1.07
				2013	\$1.22
				2012	\$0.57
				2011	\$1.91
				2009	\$0.07
				2008	\$0.14
				2007	\$0.04
				2006	\$0.01
				2005	\$0.01
		69-6950-27103	Refund Interest Revenue	2020	(\$16.44)
				Fund Total:	\$9,305.74
				District Total:	\$9,305.74
				Totals by Year: 2020	\$8,829.76
				2019	\$246.60
				2018	\$125.53
				2017	\$74.63
				2016	\$9.47
				2015	\$5.05
				2014	\$3.72
				2013	\$3.78
				2012	\$1.64
				2011	\$5.01
				2009	\$0.16
				2009	\$0.30
				2007	\$0.07
				2006	\$0.01
				2005	\$0.01



# LANE COUNTY

### Fund Revenue Distribution For Period

District Fund	d Account	Description	Year	Period Revenue
SIUSLAW PUE	BLIC LIBRARY DISTRICT			
69-69	975 SIUSLAW PUBLIC LIBRA	ARY DISTRICT		
	69-6975-27101	Revenue	2020	\$20,443.96
			2019	\$537.21
			2018	\$251.51
			2017	\$139.44
			2016	\$18.35
			2015	\$8.99
			2014	\$6.42
			2013	\$6.15
			2012	\$2.57
			2011	\$7.77
			2010	\$0.02
			2009	\$0.25
			2008	\$0.51
			2007	\$0.13
			2006	\$0.02
			2005	\$0.02
			2004	\$0.02
			2003	\$0.09
			2002	\$0.02
			2001	\$0.01
			2000	\$0.01
			1999	\$0.01
			1998	\$0.83
			1997	\$0.43
			1996	\$0.54
			1995	\$0.42
			1994	\$0.43
			1993	\$0.27
			1992	\$0.31
			1991	\$0.48
			1990	\$0.68
			1989	\$0.35
			1988	\$0.31
	69-6975-27102	Interest Revenue	2020	\$44.84
			2019	\$33.16
			2018	\$38.41
			2017	\$35.60
			2016	\$4.04
			2015	\$3.07
			2014	\$2.58
			2013	\$2.96
			2012	\$1.40
			2011	\$4.77
			2010	\$0.02
			2009	\$0.19
			2008	\$0.43
			2007	\$0.13
			2006	\$0.03
			2005	\$0.03
			2004	\$0.03
			2003	\$0.12
			2002	\$0.03



### Fund Revenue Distribution For Period

District	Fund	Account	Description	Year	Period Revenue
		69-6975-27102	Interest Revenue	2001	\$0.02
				2000	\$0.02
				1999	\$0.02
				1998	\$1.26
				1997	\$0.69
				1996	\$0.52
				1995	\$0.72
				1994	\$0.77
				1993	\$0.51
				1992	\$0.60
				1991	\$0.96
				1990	\$1.41
				1989	\$0.74
				1988	\$0.69
				1976	\$12.31
		69-6975-27103	Refund Interest Revenue	2020	(\$38.13)
				Fund Total:	\$21.583.48



### Fund Revenue Distribution For Period

From 12-01-2020 To 12-31-2020

District Fund Account Description Year Period Revenue

District Total:	\$21,583.48
Totals by Year: 2020	\$20,450.67
2019	\$570.37
2018	\$289.92
2017	\$175.04
2016	\$22.39
2015	\$12.06
2014	\$9.00
2013	\$9.11
2012	\$3.97
2011	\$12.54
2010	\$0.04
2009	\$0.44
2008	\$0.94
2007	\$0.26
2006	\$0.05
2005	\$0.05
2004	\$0.05
2003	\$0.21
2002	\$0.05
2001	\$0.03
2000	\$0.03
1999	\$0.03
1998	\$2.09
1997	\$1.12
1996	\$1.06
1995	\$1.14
1994	\$1.20
1993	\$0.78
1992	\$0.91
1991	\$1.44
1990	\$2.09
1989	\$1.09
1988	\$1.00
1976	\$12.31



### Fund Revenue Distribution For Period

District	Fund	Account	Description	Year	Period Revenue
DO NOT	USE - S	EE PARRPRD			_
	70-7011	RIVER ROAD PARK & REC - GAP BO	ND		
		70-7011-27101	Revenue	1998	\$0.04
		70-7011-27102	Interest Revenue	1998	\$0.06
				Fund Total:	\$0.10
				District Total:	\$0.10
				Totals by Year: 1998	\$0.10



### Fund Revenue Distribution For Period

District	Fund	Account	Description	Year	Period Revenue
DO NOT	USE - S	EE PAWPRD			
	70-7021	WILLAMALANE PARK & F	RECREATION DIST - GAP BONDS		
		70-7021-27101	Revenue	1998	\$0.15
		70-7021-27102	Interest Revenue	1998	\$0.23
				Fund Total:	\$0.38
				District Total:	\$0.38
				Totals by Year: 1998	\$0.38



# LANE COUNTY

### Fund Revenue Distribution For Period

District Fund	Account	Description	Year	Period Revenue
RIVER ROAD F	PARK & RECREATION DISTR	ст		
70-70	010 RIVER ROAD PARK & F	RECREATION DISTRICT		
	70-7010-27101	Revenue	2020	\$39,585.00
			2019	\$1,041.46
			2018	\$494.92
			2017	\$273.35
			2016	\$36.18
			2015	\$17.76
			2014	\$13.78
			2013	\$13.34
			2012	\$5.52
			2011	\$16.43
			2010	\$0.06
			2009	\$0.51
			2008	\$0.85
			2007	\$0.23
			2006	\$0.04
			2005	\$0.04
			2004	\$0.04
			2003	\$0.17
			2002	\$0.04
			2001	\$0.03
			2000	\$0.03
			1999	\$0.02
			1998	\$1.66
			1997	\$0.93
			1996	\$1.37
			1995	\$0.83
			1994	\$0.83
			1993	\$0.85
			1992	\$0.98
			1991	\$1.55
			1990	\$1.73
			1989	\$1.93
			1988	\$1.74
			1976	\$4.28
	70-7010-27102	Interest Revenue	2020	\$86.82
			2019	\$64.29
			2018	\$75.57
			2017	\$69.83
			2016	\$7.91
			2015	\$6.13
			2014	\$5.57
			2013	\$6.36
			2012	\$2.99 \$10.00
			2011	\$10.09 \$0.04
			2010 2009	\$0.04 \$0.39
			2009	\$0.39 \$0.72
			2007 2006	\$0.20 \$0.05
			2006	\$0.05 \$0.05
			2005	\$0.05 \$0.05
			2004	
			2003	\$0.21



### Fund Revenue Distribution For Period

District Fund	Account	Description	Year	Period Revenue
	70-7010-27102	Interest Revenue	2002	\$0.06
			2001	\$0.04
			2000	\$0.04
			1999	\$0.03
			1998	\$2.51
			1997	\$1.47
			1996	\$1.33
			1995	\$1.43
			1994	\$1.49
			1993	\$1.59
			1992	\$1.90
			1991	\$3.11
			1990	\$3.58
			1989	\$4.13
			1988	\$3.83
			1976	\$26.31
	70-7010-27103	Refund Interest Revenue	2020	(\$73.87)
			Fund Total:	\$41,834.73



### Fund Revenue Distribution For Period

From 12-01-2020 To 12-31-2020

 District
 Fund
 Account
 Description
 Year
 Period Revenue

 District Total:
 \$41,834.73

 Totals by Year:
 2020
 \$39,597.95

 2019
 \$1,105.75

 2018
 \$570.40

District Total:		\$41,834.73
Totals by Year:	2020	\$39,597.95
	2019	\$1,105.75
	2018	\$570.49
	2017	\$343.18
	2016	\$44.09
	2015	\$23.89
	2014	\$19.35
	2013	\$19.70
	2012	\$8.51
	2011	\$26.52
	2010	\$0.10
	2009	\$0.90
	2008	\$1.57
	2007	\$0.43
	2006	\$0.09
	2005	\$0.09
	2004	\$0.09
	2003	\$0.38
	2002	\$0.10
	2001	\$0.07
	2000	\$0.07
	1999	\$0.05
	1998	\$4.17
	1997	\$2.40
	1996	\$2.70
	1995	\$2.26
	1994	\$2.32
	1993	\$2.44
	1992	\$2.88
	1991	\$4.66
	1990	\$5.31
	1989	\$6.06
	1988	\$5.57
	1976	\$30.59



# LANE COUNTY

### Fund Revenue Distribution For Period

District Fund	Account	Description	Year	Period Revenue
VILLAMALANE	PARK & RECREATION DIST	RICT		
70-7020	WILLAMALANE PARK 8	RECREATION DISTRICT		
	70-7020-27101	Revenue	2020	\$228,608.48
			2019	\$6,142.32
			2018	\$2,925.92
			2017	\$1,630.77
			2016	\$216.95
			2015	\$105.86
			2014	\$78.59
			2013	\$75.79
			2012	\$26.13
			2011	\$77.59
			2010	\$0.24
			2009	\$2.52
			2008	\$4.75
			2007	\$1.28
			2006	\$0.26
			2005	\$0.26
			2004	\$0.24
			2003	\$0.98
			2002	\$0.26
			2001	\$0.18
			2000	\$0.1
			1999	\$0.1
			1998	\$7.10
			1997	\$3.9
			1996	\$5.46
			1995	\$4.1
			1994	\$4.23
			1993	\$4.10
			1992	\$4.8
			1991	\$7.48
			1990	\$8.6
			1989	\$9.8
			1988	\$9.2
			1976	\$13.3
	70-7020-27102	Interest Revenue	2020	\$501.4
			2019	\$379.23
			2018	\$446.89
			2017	\$416.49
			2016	\$47.6
			2015	\$36.50
			2014	\$31.77
			2013	\$36.2
			2012	\$14.20
			2011	\$47.63 \$0.10
			2010	\$0.16 \$1.00
			2009	\$1.9 \$3.0
			2008 2007	\$3.9 \$1.1
			2007	\$1.13 \$0.29
			2006	\$0.2°
			2005	\$0.27 \$0.27



### Fund Revenue Distribution For Period

District Fund	Account	Description	Year	Period Revenue
	70-7020-27102	Interest Revenue	2002	\$0.32
			2001	\$0.19
			2000	\$0.19
			1999	\$0.16
			1998	\$10.87
			1997	\$6.27
			1996	\$5.29
			1995	\$7.10
			1994	\$7.60
			1993	\$7.65
			1992	\$9.30
			1991	\$14.98
			1990	\$17.99
			1989	\$21.18
			1988	\$20.28
			1976	\$112.12
	70-7020-27103	Refund Interest Revenue	2020	(\$427.67)
			Fund Total:	\$241,762.88



### Fund Revenue Distribution For Period

From 12-01-2020 To 12-31-2020

District Fund Account Description Year Period Revenue

Distric	t Total:	\$241,762.88
Totals by Year:	2020	\$228,682.22
	2019	\$6,521.55
	2018	\$3,372.81
	2017	\$2,047.26
	2016	\$264.56
	2015	\$142.36
	2014	\$110.36
	2013	\$112.00
	2012	\$40.33
	2011	\$125.22
	2010	\$0.40
	2009	\$4.43
	2008	\$8.71
	2007	\$2.43
	2006	\$0.51
	2005	\$0.53
	2004	\$0.51
	2003	\$2.14
	2002	\$0.58
	2001	\$0.34
	2000	\$0.33
	1999	\$0.27
	1998	\$18.03
	1997	\$10.22
	1996	\$10.75
	1995	\$11.21
	1994	\$11.83
	1993	\$11.75
	1992	\$14.11
	1991	\$22.46
	1990	\$26.67
	1989	\$31.06
	1988	\$29.49
	1976	\$125.45



### Fund Revenue Distribution For Period

District	Fund	Account	Description	Year	Period Revenue
ALSEA	SCHOOL	DISTRICT 7J			
	45-4114	ALSEA SCHOOL DISTRICT 7J			
		45-4114-27101	Revenue	2020	\$200.11
				2019	\$5.23
				2018	\$2.48
				2017	\$1.38
				2016	\$0.19
				2015	\$0.10
				2014	\$0.07
				2013	\$0.07
				2012	\$0.02
				2011	\$0.07
				1998	\$0.01
				1994	\$0.01
				1993	\$0.01
				1992	\$0.02
				1991	\$0.03
				1990	\$0.03
				1989	\$0.04
				1988	\$0.03
				1976	\$0.12
		45-4114-27102	Interest Revenue	2020	\$0.71
				2019	\$0.49
				2018	\$0.61
				2017	\$0.52
				2016	\$0.04
				2015	\$0.03
				2014	\$0.05
				2013	\$0.05
				2012	\$0.02
				2011	\$0.07
				1998	\$0.02
				1997	\$0.01
				1996	\$0.01
				1995	\$0.01
				1994	\$0.03
				1993	\$0.03
				1992	\$0.05
				1991	\$0.10
				1990	\$0.09
				1989	\$0.14
				1988	\$0.12
				1976	\$0.16
		45-4114-27103	Refund Interest Revenue	2020	(\$0.37)
				Fund Total:	\$213.01



#### Fund Revenue Distribution For Period

From 12-01-2020 To 12-31-2020

District Fund Description Year **Period Revenue** Account **District Total:** \$213.01 Totals by Year: 2020 \$200.45 2019 \$5.72 2018 \$3.09 2017 \$1.90 2016 \$0.23 2015 \$0.13 2014 \$0.12 2013 \$0.12 2012 \$0.04 2011 \$0.14 1998 \$0.03 1997 \$0.01 \$0.01 1996 1995 \$0.01 1994 \$0.04 1993 \$0.04 1992 \$0.07 1991 \$0.13 1990 \$0.12

1989

1988

1976

\$0.18

\$0.15

\$0.28



# LANE COUNTY

### Fund Revenue Distribution For Period

District	Fund	Account	Description	Year	Period Revenue
BETHEL	SCHOO	L DISTRICT 52			
	45-4052	BETHEL SCHOOL DISTRICT 52			
		45-4052-27101	Revenue	2020	\$334,480.15
				2019	\$8,796.25
				2018	\$4,126.12
				2017	\$2,247.32
				2016	\$287.78
				2015	\$188.37
				2014	\$132.64
				2013	\$124.06
				2012	\$52.37
				2011	\$155.69
				2010	\$0.50
				2009	\$5.82
				2008	\$10.64
				2007	\$2.69
				2006	\$0.54
				2005	\$0.52
				2004	\$0.49
				2003	\$1.96
				2002	\$0.52
				2001	\$0.29
				2000	\$0.28
				1999	\$0.22
				1998	\$16.36
				1997	\$8.64
				1996	\$10.41
				1995	\$7.12
				1994	\$7.82
				1993	\$9.25
				1992	\$12.00
				1991	\$23.32
				1990	\$29.09
				1989	\$31.49
				1988	\$26.13
				1976	\$78.61
		45-4052-27102	Interest Revenue	2020	\$1,155.85
				2019	\$854.51
				2018	\$990.71
				2017	\$901.99
				2016	\$96.88
				2015	\$100.68
				2014	\$84.45
				2013	\$93.38
				2012	\$44.87
				2011	\$150.52
				2010	\$0.54
				2009	\$6.94
				2008	\$13.28
				2007	\$3.78
				2006	\$0.81
				2005	\$0.84
				2004	\$0.84
				2003	\$3.61



### Fund Revenue Distribution For Period

District	Fund	Account	Description	Year	Period Revenue
		45-4052-27102	Interest Revenue	2002	\$1.01
				2001	\$0.59
				2000	\$0.61
				1999	\$0.51
				1998	\$39.12
				1997	\$21.59
				1996	\$15.87
				1995	\$19.36
				1994	\$22.11
				1993	\$27.17
				1992	\$36.58
				1991	\$73.62
				1990	\$95.03
				1989	\$106.29
				1988	\$90.62
				1976	\$386.15
		45-4052-27103	Refund Interest Revenue	2020	(\$631.05)
				Fund Total:	\$355,685.12
	47-452	1 BETHEL SCHOOL DISTRICT 52	BOND		
		47-4521-27101	Revenue	2020	\$122,614.49
				2019	\$2,747.75
				2018	\$1,276.97
				2017	\$718.11
				2016	\$92.99
		47-4521-27102	Interest Revenue	2020	\$423.67
				2019	\$266.94
				2018	\$306.64
				2017	\$288.19
				2016	\$31.31
		47-4521-27103	Refund Interest Revenue	2020	(\$216.87)
				Fund Total:	\$128,550.19



### Fund Revenue Distribution For Period

From 12-01-2020 To 12-31-2020

District Fund Account Description Year Period Revenue

District Total: \$484,235,31

Distric	t Total:	\$484,235.31
Totals by Year:	2020	\$457,826.24
	2019	\$12,665.45
	2018	\$6,700.44
	2017	\$4,155.61
	2016	\$508.96
	2015	\$289.05
	2014	\$217.09
	2013	\$217.44
	2012	\$97.24
	2011	\$306.21
	2010	\$1.04
	2009	\$12.76
	2008	\$23.92
	2007	\$6.47
	2006	\$1.35
	2005	\$1.36
	2004	\$1.33
	2003	\$5.57
	2002	\$1.53
	2001	\$0.88
	2000	\$0.89
	1999	\$0.73
	1998	\$55.48
	1997	\$30.23
	1996	\$26.28
	1995	\$26.48
	1994	\$29.93
	1993	\$36.42
	1992	\$48.58
	1991	\$96.94
	1990	\$124.12
	1989	\$137.78
	1988	\$116.75
	1976	\$464.76



# LANE COUNTY

### Fund Revenue Distribution For Period

District Fund	Account	Description	Year	Period Revenue
BLACHLY SCHOO	OL DISTRICT 90			
45-4090	BLACHLY SCHOOL DISTRICT			
	45-4090-27101	Revenue	2020	\$6,293.40
			2019	\$166.06
			2018	\$76.74
			2017	\$42.65
			2016	\$5.62
			2015	\$2.75
			2014	\$1.93
			2013	\$1.79
			2012	\$0.77
			2011	\$2.24
			2009	\$0.07
			2008	\$0.12
			2007	\$0.03
			2003	\$0.02
			1998	\$0.20
			1997	\$0.11
			1996	\$0.14
			1995	\$0.11
			1994	\$0.21
			1993	\$0.25
			1992	\$0.35
			1991	\$0.66
			1990	\$0.90
			1989	\$1.12
			1988	\$1.09
			1976	\$3.22
	45-4090-27102	Interest Revenue	2020	\$21.77
			2019	\$16.14
			2018	\$18.43
			2017	\$17.13
			2016	\$1.90
			2015	\$1.48
			2014	\$1.24
			2013	\$1.36
			2012	\$0.66
			2011	\$2.17
			2009	\$0.10
			2008	\$0.18
			2007	\$0.05
			2006	\$0.01
			2005	\$0.01
			2004	\$0.01
			2003	\$0.05 \$0.01
			2002	\$0.01 \$0.01
			2001	\$0.01 \$0.01
			2000	\$0.01 \$0.01
			1999	
			1998 1997	\$0.48 \$0.27
			1997	\$0.27 \$0.23
			1995	\$0.31 \$0.58
			1994	\$0.58



### Fund Revenue Distribution For Period

COUNTY			From 12-01-2020 To 12-31-2020	50	
District	Fund	Account	Description	Year	Period Revenue
		45-4090-27102	Interest Revenue	1993	\$0.73
				1992	\$1.06
				1991	\$2.07
				1990	\$2.94
				1989	\$3.78
				1988	\$3.79
				1976	\$4.85
		45-4090-27103	Refund Interest Revenue	2020	(\$11.73)
				Fund Total:	\$6,694.64
				District Total:	\$6,694.64
				Totals by Year: 2020	\$6,303.44
				2019	\$182.20
				2018	\$95.17
				2017	\$59.78
				2016	\$7.52
				2015	\$4.23
				2014	\$3.17
				2013	\$3.15
				2012	\$1.43
				2011	\$4.41
				2009	\$0.17
				2008	\$0.30
				2007	\$0.08
				2006	\$0.01
				2005	\$0.01
				2004	\$0.01
				2003	\$0.07
				2002	\$0.01
				2001	\$0.01
				2000	\$0.01
				1999	\$0.01
				1998	\$0.68
				1997	\$0.38
				1996	\$0.37
				1995	\$0.42
				1994	\$0.79
				1993	\$0.79
				1993	\$1.41
				1992	\$2.73
				1990	\$3.84
				1989	\$4.90
				1988	\$4.88

1976

\$8.07



# LANE COUNTY

### Fund Revenue Distribution For Period

District Fund	Account	Description	Year	Period Revenue
CRESWELL SCI	HOOL DISTRICT 40			
45-404	0 CRESWELL SCHOOL DISTRICT 40			
	45-4040-27101	Revenue	2020	\$97,658.38
			2019	\$2,659.62
			2018	\$1,291.84
			2017	\$714.38
			2016	\$104.35
			2015	\$51.04
			2014	\$36.92
			2013	\$34.81
			2012	\$14.60
			2011	\$43.88
			2010	\$0.14
			2009	\$1.41
			2008	\$2.60
			2007	\$0.67
			2006	\$0.10
			2005	\$0.10
			2004	\$0.10
			2003	\$0.42
			2002	\$0.10
			2001	\$0.06
			2000	\$0.06
			1999	\$0.03
			1998	\$2.02
			1997	\$1.05
			1996	\$1.40
			1995	\$1.01
			1994	\$1.35
			1993	\$1.64
			1992	\$2.22
			1991	\$4.27
			1990	\$6.77
			1989	\$6.77
			1988	\$7.32
			1976	\$15.80
	45-4040-27102	Interest Revenue	2020	\$337.48
			2019	\$258.36
			2018	\$310.19
			2017	\$286.75
			2016	\$35.14
			2015	\$27.30
			2014	\$23.51
			2013	\$26.19
			2012 2011	\$12.51 \$42.43
			2010	\$0.14
			2010	\$1.66
			2009	\$3.27
			2007	\$0.93
			2007	\$0.93 \$0.16
			2005	\$0.17
			2005	\$0.17 \$0.18
			2004	\$0.78
			2003	φυ.76



### Fund Revenue Distribution For Period

District F	und	Account	Description	Year	Period Revenue
		45-4040-27102	Interest Revenue	2002	\$0.20
				2001	\$0.12
				2000	\$0.13
				1999	\$0.06
				1998	\$4.83
				1997	\$2.64
				1996	\$2.13
				1995	\$2.75
				1994	\$3.83
				1993	\$4.81
				1992	\$6.75
				1991	\$13.47
				1990	\$22.12
				1989	\$22.87
				1988	\$25.39
				1976	\$47.14
		45-4040-27103	Refund Interest Revenue	2020	(\$183.70)
				Fund Total:	\$104,009.92



### Fund Revenue Distribution For Period

From 12-01-2020 To 12-31-2020

 District
 Fund
 Account
 Description
 Year
 Period Revenue

 District Total:
 \$104,009.92

 Totals by Year:
 2020
 \$97,812.16

 2019
 \$2,917.98

District Total:	\$104,009.92
Totals by Year: 2020	\$97,812.16
2019	\$2,917.98
2018	\$1,602.03
2017	\$1,001.13
2016	\$139.49
2015	\$78.34
2014	\$60.43
2013	\$61.00
2012	\$27.11
2011	\$86.31
2010	\$0.28
2009	\$3.07
2008	\$5.87
2007	\$1.60
2006	\$0.26
2005	\$0.27
2004	\$0.28
2003	\$1.20
2002	\$0.30
2001	\$0.18
2000	\$0.19
1999	\$0.09
1998	\$6.85
1997	\$3.69
1996	\$3.53
1995	\$3.76
1994	\$5.18
1993	\$6.45
1992	\$8.97
1991	\$17.74
1990	\$28.89
1989	\$29.64
1988	\$32.71
1976	\$62.94



# LANE COUNTY

#### Fund Revenue Distribution For Period

District Fund	Account	Description	Year	Period Revenue
CROW-APPLE	SATE-LORANE SCHOOL DIST	RICT 66		
45-40	66 CROW-APPLEGATE-LOP	RANE SCHOOL DISTRICT 66		
	45-4066-27101	Revenue	2020	\$36,217.03
			2019	\$929.3
			2018	\$435.17
			2017	\$231.5
			2016	\$25.92
			2015	\$12.33
			2014	\$8.5
			2013	\$8.02
			2012	\$3.3
			2011	\$10.93
			2010	\$0.0
			2009	\$0.3
			2008	\$0.70
			2007	\$0.19
			2006	\$0.0
			2005	\$0.0
			2004	\$0.0
			2003	\$0.12
			2002	\$0.04
			2001	\$0.02
			2000	\$0.0
			1999	\$0.0
			1998	\$1.1
			1997	\$0.6
			1996	\$0.74
			1995	\$0.4
			1994	\$0.72
			1993	\$0.9
			1992	\$1.14
			1991	\$2.12
			1990	\$2.49
			1989	\$3.80
			1988	\$4.42
			1976	\$11.8
	45-4066-27102	Interest Revenue	2020	\$125.1
			2019	\$90.20
			2018	\$104.49
			2017	\$92.9
			2016	\$8.7
			2015	\$6.5
			2014	\$5.4
			2013	\$6.0
			2012	\$2.8
			2011	\$10.5
			2010	\$0.0 \$0.4
			2009	\$0.4 \$0.0
			2008 2007	\$0.93 \$0.20
			2007	\$0.2 \$0.0
			2006	\$0.00 \$0.00
				\$0.09 \$0.09
				\$0.09 \$0.22
			2004 2003	



#### Fund Revenue Distribution For Period

District Fur	d Account	Description	Year	Period Revenue
	45-4066-27102	Interest Revenue	2002	\$0.08
			2001	\$0.05
			2000	\$0.05
			1999	\$0.03
			1998	\$2.70
			1997	\$1.52
			1996	\$1.15
			1995	\$1.19
			1994	\$2.03
			1993	\$2.84
			1992	\$3.47
			1991	\$6.68
			1990	\$8.14
			1989	\$12.82
			1988	\$15.34
			1976	\$27.18
	45-4066-27103	Refund Interest Revenue	2020	(\$66.90)
			Fund Total:	\$38,387.60



From 12-01-2020 To 12-31-2020

District Fund Account Description Year Period Revenue

Distric	t Total:	\$38,387.60
Totals by Year:	2020	\$36,275.28
	2019	\$1,019.61
	2018	\$539.66
	2017	\$324.49
	2016	\$34.64
	2015	\$18.90
	2014	\$13.98
	2013	\$14.04
	2012	\$6.15
	2011	\$21.50
	2010	\$0.08
	2009	\$0.82
	2008	\$1.62
	2007	\$0.45
	2006	\$0.10
	2005	\$0.09
	2004	\$0.09
	2003	\$0.34
	2002	\$0.12
	2001	\$0.07
	2000	\$0.07
	1999	\$0.05
	1998	\$3.83
	1997	\$2.13
	1996	\$1.89
	1995	\$1.63
	1994	\$2.75
	1993	\$3.81
	1992	\$4.61
	1991	\$8.80
	1990	\$10.63
	1989	\$16.62
	1988	\$19.76
	1976	\$38.99



# LANE COUNTY

#### Fund Revenue Distribution For Period

District Fund	Account	Description	Year	Period Revenue
EUGENE SCHOO	OL DISTRICT 4J			
45-400	4 EUGENE SCHOOL DISTRICT 4J			
	45-4004-27101	Revenue	2020	\$2,570,555.90
			2019	\$66,873.42
			2018	\$28,887.64
			2017	\$15,636.28
			2016	\$2,017.37
			2015	\$980.27
			2014	\$684.95
			2013	\$631.30
			2012	\$245.16
			2011	\$771.33
			2010	\$2.48
			2009	\$27.74
			2008	\$49.19
			2007	\$13.11
			2006	\$2.66
			2005	\$2.49
			2004	\$2.12
			2003	\$8.27
			2002	\$2.24
			2001	\$1.15
			2000	\$1.16
			1999	\$0.79
			1998	\$58.16
			1997	\$32.71
			1996	\$42.71
			1995	\$31.77
			1994	\$39.27
			1993	\$47.64
			1992	\$61.29
			1991	\$114.40
			1990	\$149.99
			1989	\$167.30
			1988	\$141.87
	45 4004 07400	Interest Devenue	1976	\$441.41
	45-4004-27102	Interest Revenue	2020	\$8,858.74
			2019	\$6,496.50
			2018	\$6,936.16 \$6,275.76
			2017	\$6,275.76
			2016	\$679.17 \$533.80
			2015 2014	\$523.89 \$436.34
			2013	\$436.21 \$475.11
			2012	\$209.97
			2012	\$209.97 \$745.75
			2010	\$2.69
			2010	\$33.09
			2009	\$63.72
			2007	\$18.37
			2007	\$4.03
			2005	\$4.03 \$4.04
			2003	\$3.67
			2004	\$15.29
			2003	φ13.29



#### Fund Revenue Distribution For Period

District Fun	d Account	Description	Year	Period Revenue
	45-4004-27102	Interest Revenue	2002	\$4.36
			2001	\$2.37
			2000	\$2.51
			1999	\$1.80
			1998	\$139.04
			1997	\$81.77
			1996	\$65.12
			1995	\$86.37
			1994	\$110.97
			1993	\$139.93
			1992	\$186.96
			1991	\$361.14
			1990	\$489.96
			1989	\$564.70
			1988	\$491.93
			1976	\$1,462.41
	45-4004-27103	Refund Interest Revenue	2020	(\$4,745.10)
			Fund Total:	\$2,719,953.94



From 12-01-2020 To 12-31-2020

District Fund Account Description Year Period Revenue

District Total: \$2,719,953.94

Distric	t Total:	\$2,719,953.94
Totals by Year:	2020	\$2,574,669.54
	2019	\$73,369.92
	2018	\$35,823.80
	2017	\$21,912.04
	2016	\$2,696.54
	2015	\$1,504.16
	2014	\$1,121.16
	2013	\$1,106.41
	2012	\$455.13
	2011	\$1,517.08
	2010	\$5.17
	2009	\$60.83
	2008	\$112.91
	2007	\$31.48
	2006	\$6.69
	2005	\$6.53
	2004	\$5.79
	2003	\$23.56
	2002	\$6.60
	2001	\$3.52
	2000	\$3.67
	1999	\$2.59
	1998	\$197.20
	1997	\$114.48
	1996	\$107.83
	1995	\$118.14
	1994	\$150.24
	1993	\$187.57
	1992	\$248.25
	1991	\$475.54
	1990	\$639.95
	1989	\$732.00
	1988	\$633.80
	1976	\$1,903.82



# LANE COUNTY

#### Fund Revenue Distribution For Period

District Fund	I Account	Description	Year	Period Revenue
FERN RIDGE	SCHOOL DISTRICT 28J			
45-40	28 FERN RIDGE SCHOOL D	ISTRICT 28J		
	45-4028-27101	Revenue	2020	\$130,760.73
			2019	\$3,504.15
			2018	\$1,636.34
			2017	\$902.35
			2016	\$117.24
			2015	\$57.42
			2014	\$40.25
			2013	\$38.41
			2012	\$15.77
			2011	\$47.90
			2010	\$0.14
			2009	\$1.51
			2008	\$2.74
			2007	\$0.70
			2006	\$0.14
			2005	\$0.14
			2004	\$0.13
			2003	\$0.53
			2002	\$0.13
			2001	\$0.07
			2000	\$0.07
			1999	\$0.05
			1998	\$4.02
			1997	\$1.47
			1996	\$1.99
			1995	\$1.43
			1994	\$2.00
			1993	\$2.53
			1992	\$3.34
			1991	\$6.07
			1990	\$9.09
			1989	\$9.70
			1988	\$9.72
			1976	\$24.22
	45-4028-27102	Interest Revenue	2020	\$451.85
			2019	\$340.43
			2018	\$392.90
			2017	\$362.17
			2016	\$39.46
			2015	\$30.70
			2014	\$25.64
			2013	\$28.90
			2012	\$13.49
			2011	\$46.29
			2010	\$0.16
			2009	\$1.80
			2008	\$3.43
			2007	\$0.98
			2006	\$0.22
			2005	\$0.23
			2004	\$0.23
			2003	\$0.97



#### Fund Revenue Distribution For Period

District Fund	Account	Description	Year	Period Revenue
	45-4028-27102	Interest Revenue	2002	\$0.25
			2001	\$0.15
			2000	\$0.16
			1999	\$0.12
			1998	\$9.62
			1997	\$3.66
			1996	\$3.02
			1995	\$3.90
			1994	\$5.67
			1993	\$7.44
			1992	\$10.18
			1991	\$19.17
			1990	\$29.70
			1989	\$32.74
			1988	\$33.71
			1976	\$65.51
	45-4028-27103	Refund Interest Revenue	2020	(\$244.03)
			Fund Total:	\$138,923.31



From 12-01-2020 To 12-31-2020

District Fund Account Description Year Period Revenue

District Total: \$138,923.31

Distric	t Total:	\$138,923.31
Totals by Year:	2020	\$130,968.55
	2019	\$3,844.58
	2018	\$2,029.24
	2017	\$1,264.52
	2016	\$156.70
	2015	\$88.12
	2014	\$65.89
	2013	\$67.31
	2012	\$29.26
	2011	\$94.19
	2010	\$0.30
	2009	\$3.31
	2008	\$6.17
	2007	\$1.68
	2006	\$0.36
	2005	\$0.37
	2004	\$0.36
	2003	\$1.50
	2002	\$0.38
	2001	\$0.22
	2000	\$0.23
	1999	\$0.17
	1998	\$13.64
	1997	\$5.13
	1996	\$5.01
	1995	\$5.33
	1994	\$7.67
	1993	\$9.97
	1992	\$13.52
	1991	\$25.24
	1990	\$38.79
	1989	\$42.44
	1988	\$43.43
	1976	\$89.73



# LANE COUNTY

#### Fund Revenue Distribution For Period

District	Fund	Account	Description	Year	Period Revenue
HARRIS		CHOOL DISTRICT 7			
	45-4055	HARRISBURG SCHOOL			
		45-4055-27101	Revenue	1998	\$0.02
				1997	\$0.01
				1996	\$0.01
				1995	\$0.04
				1994	\$0.05
				1993	\$0.07
				1992	\$0.08
				1991	\$0.13
				1990	\$0.24
				1989	\$0.22
				1988	\$0.17
		45-4055-27102	Interest Revenue	1998	\$0.05
				1997	\$0.02
				1996	\$0.02
				1995	\$0.10
				1994	\$0.15
				1993	\$0.20
				1992	\$0.23
				1991	\$0.40
				1990	\$0.78
				1989	\$0.73
				1988	\$0.58
				1976	\$0.43
				Fund Total:	\$4.73
	45-4155				<b>.</b>
		45-4155-27101	Revenue	2020	\$3,720.36
				2019	\$97.69
				2018	\$59.16
				2017	\$31.65
				2016	\$4.14
				2015	\$2.07
				2014	\$1.46
				2013	\$1.34
				2012	\$0.59
				2011	\$1.75
				2009	\$0.06
				2008	\$0.09
				2007	\$0.02
				2003	\$0.02
				1998	\$0.13
				1997	\$0.07
				1996	\$0.09
				1995	\$0.04
				1994	\$0.06
				1993	\$0.07
				1992	\$0.10
				1991	\$0.18
				1990	\$0.29
				1989	\$0.33
				1988	\$0.30
				1976	\$1.94



#### Fund Revenue Distribution For Period

District	Fund	Account	Description	Year	Period Revenue
		45-4155-27102	Interest Revenue	2020	\$12.82
				2019	\$9.47
				2018	\$14.22
				2017	\$12.69
				2016	\$1.42
				2015	\$1.10
				2014	\$0.95
				2013	\$1.01
				2012	\$0.51
				2011	\$1.69
				2009	\$0.06
				2008	\$0.12
				2007	\$0.04
				2006	\$0.01
				2005	\$0.01
				2004	\$0.01
				2003	\$0.04
				2002	\$0.01
				2001	\$0.01
				2000	\$0.01
				1998	\$0.32
				1997	\$0.17
				1996	\$0.14
				1995	\$0.11
				1994	\$0.16
				1993	\$0.22
				1992	\$0.32
				1991	\$0.56
				1990	\$0.93
				1989	\$1.12
				1988	\$1.02
				1976	\$3.06
		45-4155-27103	Refund Interest Revenue	2020	(\$7.04)
				Fund Total:	\$3,981.29
	47-411		ICT		
		47-4111-27101	Revenue	2020	\$1,277.65
				2019	\$36.35
		47-4111-27102	Interest Revenue	2020	\$4.43
				2019	\$3.49
		47-4111-27103	Refund Interest Revenue	2020	(\$2.24)
				Fund Total:	\$1,319.68



#### Fund Revenue Distribution For Period

From 12-01-2020 To 12-31-2020

District Fund Account Description Year Period Revenue

Distric	t Total:	\$5,305.70
Totals by Year:	2020	\$5,005.98
	2019	\$147.00
	2018	\$73.38
	2017	\$44.34
	2016	\$5.56
	2015	\$3.17
	2014	\$2.41
	2013	\$2.35
	2012	\$1.10
	2011	\$3.44
	2009	\$0.12
	2008	\$0.21
	2007	\$0.06
	2006	\$0.01
	2005	\$0.01
	2004	\$0.01
	2003	\$0.06
	2002	\$0.01
	2001	\$0.01
	2000	\$0.01
	1998	\$0.52
	1997	\$0.27
	1996	\$0.26
	1995	\$0.29
	1994	\$0.42
	1993	\$0.56
	1992	\$0.73
	1991	\$1.27
	1990	\$2.24
	1989	\$2.40
	1988	\$2.07
	1976	\$5.43



# LANE COUNTY

#### Fund Revenue Distribution For Period

District	Fund	Account	Description	Year	Period Revenue
JUNCTIO		SCHOOL DISTRICT 69			
	45-4069				
		45-4069-27101	Revenue	2020	\$145,256.40
				2019	\$3,833.42
				2018	\$1,787.42
				2017	\$982.55
				2016	\$128.37
				2015	\$46.26
				2014	\$32.60
				2013	\$29.79
				2012	\$12.37
				2011	\$37.12
				2010	\$0.12
				2009	\$1.23
				2008	\$2.21
				2007	\$0.58
				2006	\$0.12
				2005	\$0.11
				2004	\$0.10
				2003	\$0.54
				2002	\$0.14
				2001	\$0.08
				2000	\$0.08
				1999	\$0.06
				1998	\$4.34
				1997	\$2.33
				1996	\$3.07
				1995	\$2.26
				1994	\$3.19
				1993	\$3.31
				1992	\$4.35
				1991	\$7.89
				1990	\$10.98
				1989	\$12.39
				1988	\$11.20
				1976	\$42.59
		45-4069-27102	Interest Revenue	2020	\$501.94
				2019	\$372.41
				2018	\$429.20
				2017	\$394.34
				2016	\$43.22
				2015	\$24.70
				2014	\$20.76
				2013	\$22.43
				2012	\$10.59
				2011	\$35.89
				2010	\$0.12
				2009	\$1.45
				2008	\$2.80
				2007	\$0.80
				2006	\$0.17
				2005	\$0.18
				2004	\$0.17
				2003	\$1.00



#### Fund Revenue Distribution For Period

District Fu	nd Account	Description	Year	Period Revenue
	45-4069-27102	Interest Revenue	2002	\$0.27
			2001	\$0.16
			2000	\$0.17
			1999	\$0.13
			1998	\$10.37
			1997	\$5.84
			1996	\$4.67
			1995	\$6.14
			1994	\$9.01
			1993	\$9.73
			1992	\$13.24
			1991	\$24.90
			1990	\$35.87
			1989	\$41.84
			1988	\$38.83
			1976	\$104.38
	45-4069-27103	Refund Interest Revenue	2020	(\$267.68)
			Fund Total:	\$154,159.61



From 12-01-2020 To 12-31-2020

District Fund Account Description Year Period Revenue

District Total: \$154 159 61

Distric	t Total:	\$154,159.61
Totals by Year:	2020	\$145,490.66
	2019	\$4,205.83
	2018	\$2,216.62
	2017	\$1,376.89
	2016	\$171.59
	2015	\$70.96
	2014	\$53.36
	2013	\$52.22
	2012	\$22.96
	2011	\$73.01
	2010	\$0.24
	2009	\$2.68
	2008	\$5.01
	2007	\$1.38
	2006	\$0.29
	2005	\$0.29
	2004	\$0.27
	2003	\$1.54
	2002	\$0.41
	2001	\$0.24
	2000	\$0.25
	1999	\$0.19
	1998	\$14.71
	1997	\$8.17
	1996	\$7.74
	1995	\$8.40
	1994	\$12.20
	1993	\$13.04
	1992	\$17.59
	1991	\$32.79
	1990	\$46.85
	1989	\$54.23
	1988	\$50.03
	1976	\$146.97



# LANE COUNTY

#### Fund Revenue Distribution For Period

District Fund Account	Description	Year	Period Revenue
ANE COMMUNITY COLLEGE			
48-4180 LANE COMMUN	NITY COLLEGE		
48-4180-27101	Revenue	2020	\$657,264.83
		2019	\$15,000.96
		2018	\$7,088.41
		2017	\$3,909.96
		2016	\$507.52
		2015	\$241.80
		2014	\$179.24
		2013	\$169.03
		2012	\$70.38
		2011	\$214.67
		2010	\$0.66
		2009	\$6.88
		2008	\$12.44
		2007	\$3.18
		2006	\$0.64
		2005	\$0.64
		2004	\$0.60
		2003	\$2.36
		2002	\$0.61
		2001	\$0.34
		2000	\$0.33
		1999	\$0.25
		1998	\$19.28
		1997	\$9.78
		1996	\$13.20
		1995	\$9.75
		1994	\$10.07
		1993	\$12.59
		1992	\$16.77
		1991	\$30.64
		1990	\$34.88
		1989	\$39.44
		1988	\$35.88
		1976	\$92.42
48-4180-27102	Interest Revenue	2020	\$2,268.64
		2019	\$1,457.31
		2018	\$1,701.98
		2017	\$1,569.29
		2016	\$170.88
		2015	\$129.23
		2014	\$114.15
		2013	\$127.21
		2012	\$60.28
		2011	\$207.55 \$0.71
		2010 2009	\$0.71 \$8.21
		2009	\$8.21 \$15.60
		2008	\$15.60 \$4.44
		2007	\$4.44 \$0.97
		2006	\$0.97 \$1.05
		2005	\$1.05 \$1.04



#### Fund Revenue Distribution For Period

District F	und Acc	ount	Description	Year	Period Revenue
	48-4	180-27102	Interest Revenue	2002	\$1.20
				2001	\$0.70
				2000	\$0.71
				1999	\$0.57
				1998	\$46.09
				1997	\$24.45
				1996	\$20.13
				1995	\$26.52
				1994	\$28.49
				1993	\$36.97
				1992	\$51.10
				1991	\$96.73
				1990	\$113.94
				1989	\$133.14
				1988	\$124.44
				1976	\$437.21
	48-4	1180-27103	Refund Interest Revenue	2020	(\$1,205.87)
				Fund Total:	\$692,779.87



From 12-01-2020 To 12-31-2020

District Fund Account Description Year Period Revenue

District Total: \$692,779.87

Distric	t Total:	\$692,779.87
Totals by Year:	2020	\$658,327.60
	2019	\$16,458.27
	2018	\$8,790.39
	2017	\$5,479.25
	2016	\$678.40
	2015	\$371.03
	2014	\$293.39
	2013	\$296.24
	2012	\$130.66
	2011	\$422.22
	2010	\$1.37
	2009	\$15.09
	2008	\$28.04
	2007	\$7.62
	2006	\$1.61
	2005	\$1.69
	2004	\$1.64
	2003	\$6.74
	2002	\$1.81
	2001	\$1.04
	2000	\$1.04
	1999	\$0.82
	1998	\$65.37
	1997	\$34.23
	1996	\$33.33
	1995	\$36.27
	1994	\$38.56
	1993	\$49.56
	1992	\$67.87
	1991	\$127.37
	1990	\$148.82
	1989	\$172.58
	1988	\$160.32
	1976	\$529.63



# LANE COUNTY

#### Fund Revenue Distribution For Period

District Fund	d Account	Description	Year	Period Revenue
LANE EDUCA	TION SERVICE DISTRICT			
05-0	000 LANE EDUCATION SER	VICE DISTRICT		
	05-0000-27101	Revenue	2020	\$151,040.02
			2019	\$3,954.08
			2018	\$1,859.31
			2017	\$1,023.60
			2016	\$133.48
			2015	\$65.30
			2014	\$46.00
			2013	\$43.10
			2012	\$17.97
			2011	\$54.07
			2010	\$0.16
			2009	\$1.78
			2008	\$3.17
			2007	\$0.86
			2006	\$0.16
			2005	\$0.16
			2004	\$0.15
			2003	\$0.59
			2002	\$0.16
			2001	\$0.09
			2000	\$0.08
			1999	\$0.06
			1998	\$4.74
			1997	\$2.52
			1996	\$3.40
			1995	\$2.43
			1994	\$3.60
			1993	\$4.51
			1992	\$5.97
			1991	\$10.91
			1990	\$14.63
			1989	\$16.50
			1988	\$14.93
	05-0000-27102	Interest Revenue	2020	\$521.25
			2019	\$384.09
			2018	\$446.44
			2017	\$410.85
			2016	\$44.94
			2015	\$34.91
			2014	\$29.30
			2013	\$32.43
			2012	\$15.37
			2011	\$52.26
			2010	\$0.18
			2009	\$2.14
			2008	\$4.11
			2007	\$1.18
			2006	\$0.25
			2005	\$0.26
			2004	\$0.26
			2003	\$1.10
			2002	\$0.30



#### Fund Revenue Distribution For Period

District	Fund	Account	Description	Year	Period Revenue
		05-0000-27102	Interest Revenue	2001	\$0.18
				2000	\$0.18
				1999	\$0.14
				1998	\$11.34
				1997	\$6.31
				1996	\$5.20
				1995	\$6.62
				1994	\$10.19
				1993	\$13.24
				1992	\$18.18
				1991	\$34.43
				1990	\$47.77
				1989	\$55.72
				1988	\$51.80
				1976	\$112.84
		05-0000-27103	Refund Interest Revenue	2020	(\$280.99)
				Fund Total:	\$160,403.26



From 12-01-2020 To 12-31-2020

District Fund Account Description Year Period Revenue

District Total: \$160,403.26

Distric	t Total:	\$160,403.26
Totals by Year:	2020	\$151,280.28
	2019	\$4,338.17
	2018	\$2,305.75
	2017	\$1,434.45
	2016	\$178.42
	2015	\$100.21
	2014	\$75.30
	2013	\$75.53
	2012	\$33.34
	2011	\$106.33
	2010	\$0.34
	2009	\$3.92
	2008	\$7.28
	2007	\$2.04
	2006	\$0.41
	2005	\$0.42
	2004	\$0.41
	2003	\$1.69
	2002	\$0.46
	2001	\$0.27
	2000	\$0.26
	1999	\$0.20
	1998	\$16.08
	1997	\$8.83
	1996	\$8.60
	1995	\$9.05
	1994	\$13.79
	1993	\$17.75
	1992	\$24.15
	1991	\$45.34
	1990	\$62.40
	1989	\$72.22
	1988	\$66.73
	1976	\$112.84



# LANE COUNTY

#### Fund Revenue Distribution For Period

District Fund	d Account	Description	Year	Period Revenue
	JNTY SCHOOL DISTRICT 143			
45-4	143 LINCOLN COUNTY SCH	OOL DISTRICT		
	45-4143-27101	Revenue	2020	\$5,116.26
			2019	\$129.90
			2018	\$63.03
			2017	\$34.80
			2016	\$4.54
			2015	\$2.26
			2014	\$1.55
			2013	\$1.50
			2012	\$0.61
			2011	\$2.03
			2009	\$0.06
			2008	\$0.10
			2007	\$0.02
			2003	\$0.01
			1998	\$0.16
			1997	\$0.09
			1996	\$0.13
			1995	\$0.09
			1994	\$0.11
			1993	\$0.13
			1992	\$0.15
			1991	\$0.23
			1990	\$0.30
			1989	\$0.30
			1988	\$0.24
			1976	\$0.92
	45-4143-27102	Interest Revenue	2020	\$17.65
			2019	\$12.62
			2018	\$15.13
			2017	\$14.00
			2016	\$1.56
			2015	\$1.23
			2014	\$1.00
			2013	\$1.13
			2012	\$0.52
			2011	\$1.96
			2009	\$0.07
			2008	\$0.14
			2007	\$0.04
			2006	\$0.01
			2005	\$0.01
			2004	\$0.01
			2003	\$0.04
			2002	\$0.01
			2001	\$0.01
			2000	\$0.01
			1998	\$0.39
			1997	\$0.22
			1996	\$0.18
			1995	\$0.25
			1994	\$0.31
			1993	\$0.38



#### Fund Revenue Distribution For Period

District	Fund	Account	Description	Year	Period Revenue
		45-4143-27102	Interest Revenue	1992	\$0.45
				1991	\$0.74
				1990	\$0.99
				1989	\$1.03
				1988	\$0.83
				1976	\$3.99
		45-4143-27103	Refund Interest Revenue	2020	(\$9.51)
				Fund Total:	\$5,426.92
	45-416	5 LINCOLN COUNTY SCHO	OL DISTRICT 165		
		45-4165-27101	Revenue	1998	\$0.01
				1997	\$0.01
				1996	\$0.01
				1995	\$0.01
				1994	\$0.02
				1993	\$0.02
				1992	\$0.02
				1991	\$0.04
				1990	\$0.04
				1989	\$0.06
				1988	\$0.04
				1976	\$0.64
		45-4165-27102	Interest Revenue	1998	\$0.03
				1997	\$0.02
				1996	\$0.03
				1995	\$0.02
				1994	\$0.04
				1993	\$0.04
				1992	\$0.07
				1991	\$0.14
				1990	\$0.14
				1989	\$0.21
				1988	\$0.15
				1976	\$0.32
				Fund Total:	\$2.13



#### Fund Revenue Distribution For Period

From 12-01-2020 To 12-31-2020

District Fund Account Description Year Period Revenue

District Total: \$5,429.05

Distric	t Total:	\$5,429.05
Totals by Year:	2020	\$5,124.40
	2019	\$142.52
	2018	\$78.16
	2017	\$48.80
	2016	\$6.10
	2015	\$3.49
	2014	\$2.55
	2013	\$2.63
	2012	\$1.13
	2011	\$3.99
	2009	\$0.13
	2008	\$0.24
	2007	\$0.06
	2006	\$0.01
	2005	\$0.01
	2004	\$0.01
	2003	\$0.05
	2002	\$0.01
	2001	\$0.01
	2000	\$0.01
	1998	\$0.59
	1997	\$0.34
	1996	\$0.35
	1995	\$0.37
	1994	\$0.48
	1993	\$0.57
	1992	\$0.69
	1991	\$1.15
	1990	\$1.47
	1989	\$1.60
	1988	\$1.26
	1976	\$5.87



#### Fund Revenue Distribution For Period

District	Fund	Account	Description	Year	Period Revenue
LINN-BE	ENTON-L	INCOLN ESD			
	45-4170				
		45-4170-27101	Revenue	2020	\$609.36
				2019	\$15.84
				2018	\$7.54
				2017	\$4.18
				2016	\$0.56
				2015	\$0.28
				2014	\$0.19
				2013	\$0.17
				2012	\$0.06
				2011	\$0.23
				1998	\$0.02
				1997	\$0.01
				1996	\$0.01
				1995	\$0.01
				1994	\$0.02
				1993	\$0.01
				1992	\$0.01
				1991	\$0.01
				1990	\$0.03
				1989	\$0.03
				1988	\$0.02
		45-4170-27102	Interest Revenue	2020	\$2.10
				2019	\$1.53
				2018	\$1.82
				2017	\$1.66
				2016	\$0.17
				2015	\$0.14
				2014	\$0.12
				2013	\$0.14
				2012	\$0.06
				2011	\$0.22
				2008	\$0.02
				1998	\$0.05
				1997	\$0.03
				1996	\$0.03
				1995	\$0.03
				1994	\$0.05
				1993	\$0.02
				1992	\$0.03
				1991	\$0.04
				1990	\$0.08
				1989	\$0.10
				1988	\$0.08
				1976	\$0.50
		45-4170-27103	Refund Interest Revenue	2020	(\$1.15)
				Fund Total:	\$646.46



#### Fund Revenue Distribution For Period

From 12-01-2020 To 12-31-2020

District Fund Year **Period Revenue** Account Description **District Total:** \$646.46 Totals by Year: 2020 \$610.31 2019 \$17.37 2018 \$9.36 2017 \$5.84 2016 \$0.73 2015 \$0.42 2014 \$0.31 2013 \$0.31 2012 \$0.12 2011 \$0.45

2008

1998

1997

1996

1995

1994

1993

1992

1991 1990

1989

1988

1976

\$0.02

\$0.07

\$0.04

\$0.04

\$0.04

\$0.07

\$0.03

\$0.04 \$0.05

\$0.11

\$0.13

\$0.10

\$0.50



# LANE COUNTY

#### Fund Revenue Distribution For Period

District Fund	Account	Description	Year	Period Revenue
LOWELL SCHO	OL DISTRICT 71			
45-407	1 LOWELL SCHOOL DISTRICT 71			
	45-4071-27101	Revenue	2020	\$29,719.47
			2019	\$779.73
			2018	\$363.50
			2017	\$165.19
			2016	\$20.43
			2015	\$9.83
			2014	\$6.79
			2013	\$6.34
			2012	\$2.80
			2011	\$8.40
			2010	\$0.02
			2009	\$0.27
			2008	\$0.48
			2007	\$0.13
			2006	\$0.02
			2005	\$0.02
			2004	\$0.02
			2003	\$0.09
			2002	\$0.02
			2001	\$0.01
			2000	\$0.01
			1999	\$0.01
			1998	\$0.79
			1997	\$0.42 \$0.51
			1996	\$0.51
			1995 1994	\$0.39 \$0.51
			1993 1992	\$0.59 \$0.78
			1991	\$1.56
			1990	\$2.73
			1989	\$3.31
			1988	\$3.31 \$3.11
			1976	\$9.10
	45-4071-27102	Interest Revenue	2020	\$102.68
	43-4071-27102	interest Nevenue	2019	\$75.73
			2018	\$87.26
			2017	\$66.31
			2016	\$6.89
			2015	\$5.27
			2014	\$4.33
			2013	\$4.78
			2012	\$2.41
			2011	\$8.11
			2010	\$0.02
			2009	\$0.32
			2008	\$0.63
			2007	\$0.19
			2006	\$0.04
			2005	\$0.04
			2004	\$0.04
			2003	\$0.18



#### Fund Revenue Distribution For Period

District Fund	Account	Description	Year	Period Revenue
	45-4071-27102	Interest Revenue	2002	\$0.05
			2001	\$0.03
			2000	\$0.03
			1999	\$0.02
			1998	\$1.88
			1997	\$1.05
			1996	\$0.80
			1995	\$1.05
			1994	\$1.44
			1993	\$1.73
			1992	\$2.37
			1991	\$4.91
			1990	\$8.93
			1989	\$11.17
			1988	\$10.80
			1976	\$18.86
	45-4071-27103	Refund Interest Revenue	2020	(\$54.90)
			Fund Total:	\$31,482.83



From 12-01-2020 To 12-31-2020

District Fund Account Description Year Period Revenue

District Total: \$31,482.83

Distric	t Total:	\$31,482.83
Totals by Year:	2020	\$29,767.25
	2019	\$855.46
	2018	\$450.76
	2017	\$231.50
	2016	\$27.32
	2015	\$15.10
	2014	\$11.12
	2013	\$11.12
	2012	\$5.21
	2011	\$16.51
	2010	\$0.04
	2009	\$0.59
	2008	\$1.11
	2007	\$0.32
	2006	\$0.06
	2005	\$0.06
	2004	\$0.06
	2003	\$0.27
	2002	\$0.07
	2001	\$0.04
	2000	\$0.04
	1999	\$0.03
	1998	\$2.67
	1997	\$1.47
	1996	\$1.31
	1995	\$1.44
	1994	\$1.95
	1993	\$2.32
	1992	\$3.15
	1991	\$6.47
	1990	\$11.66
	1989	\$14.48
	1988	\$13.91
	1976	\$27.96



# LANE COUNTY

#### Fund Revenue Distribution For Period

District Fund	Account	Description	Year	Period Revenue
MAPLETON SC	HOOL DISTRICT 32			
45-40	32 MAPLETON SCHOOL DISTRICT 32			
	45-4032-27101	Revenue	2020	\$17,496.68
			2019	\$465.90
			2018	\$217.41
			2017	\$120.74
			2016	\$15.76
			2015	\$6.02
			2014	\$4.17
			2013	\$4.01
			2012	\$1.72
			2011	\$5.13
			2010	\$0.02
			2009	\$0.19
			2008	\$0.33
			2007	\$0.09
			2006	\$0.02
			2005	\$0.02
			2004	\$0.02
			2003	\$0.07
			2002	\$0.02
			2001	\$0.01
			2000	\$0.01
			1999	\$0.01
			1998	\$0.52
			1997	\$0.28
			1996	\$0.38
			1995	\$0.29
			1994	\$0.48
			1993	\$0.60
			1992	\$0.86
			1991	\$1.57
			1990	\$2.33
			1989	\$2.78
			1988	\$2.62
	45 4000 07400	Interest Davisson	1976	\$9.61
	45-4032-27102	Interest Revenue	2020	\$60.50
			2019	\$45.27
			2018	\$52.18
			2017	\$48.45
			2016	\$5.28
			2015 2014	\$3.21 \$2.63
			2014	\$2.63 \$3.01
			2013	\$3.01 \$1.48
			2012	\$1.48 \$4.97
			2011	\$4.97 \$0.02
			2010	\$0.02 \$0.21
			2009	\$0.44
			2007	\$0.44
			2007	\$0.03
			2005	\$0.03
			2005	\$0.03
			2004	\$0.12
			2003	φυ. 12



#### Fund Revenue Distribution For Period

District Fund	Account	Description	Year	Period Revenue
	45-4032-27102	Interest Revenue	2002	\$0.03
			2001	\$0.02
			2000	\$0.02
			1999	\$0.02
			1998	\$1.24
			1997	\$0.70
			1996	\$0.59
			1995	\$0.78
			1994	\$1.37
			1993	\$1.77
			1992	\$2.61
			1991	\$4.94
			1990	\$7.60
			1989	\$9.38
			1988	\$9.08
			1976	\$12.45
	45-4032-27103	Refund Interest Revenue	2020	(\$32.35)
			Fund Total:	\$18,608.90



From 12-01-2020 To 12-31-2020

District Fund Account Description Year Period Revenue

District Total	\$18,608.90
Totals by Year: 2020	\$17,524.83
2019	\$511.17
2018	\$269.59
2017	\$169.19
2016	\$21.04
2015	\$9.23
2014	\$6.80
2013	\$7.02
2012	\$3.20
2011	\$10.10
2010	\$0.04
2009	\$0.40
2008	\$0.77
2007	\$0.21
2006	\$0.05
2005	\$0.05
2004	\$0.05
2003	\$0.19
2002	\$0.05
2001	\$0.03
2000	\$0.03
1999	\$0.03
1998	\$1.76
1997	\$0.98
1996	\$0.97
1995	\$1.07
1994	\$1.85
1993	\$2.37
1992	\$3.47
1991	\$6.51
1990	\$9.93
1989	\$12.16
1988	\$11.70
1976	\$22.06



# LANE COUNTY

#### Fund Revenue Distribution For Period

District Fund	d Account	Description	Year	Period Revenue
MARCOLA SC	HOOL DISTRICT 79J			
45-4	079 MARCOLA SCHOOL DIST	RICT 79J		
	45-4079-27101	Revenue	2020	\$26,187.15
			2019	\$688.18
			2018	\$321.51
			2017	\$176.19
			2016	\$23.14
			2015	\$11.24
			2014	\$5.41
			2013	\$5.04
			2012	\$2.10
			2011	\$6.24
			2010	\$0.02
			2009	\$0.21
			2008	\$0.36
			2007	\$0.10
			2006	\$0.02
			2005	\$0.02
			2004	\$0.02
			2003	\$0.07
			2002	\$0.02
			2001	\$0.01
			2000	\$0.01
			1999	\$0.01
			1998	\$0.74
			1997	\$0.40
			1996	\$0.48
			1995	\$0.26
			1994	\$0.38
			1993	\$0.48
			1992	\$0.40
			1991	\$0.70
			1990	\$1.44
			1989	\$2.21
			1988	\$2.57
			1976	\$6.01
	45-4079-27102	Interest Revenue	2020	\$90.49
			2019	\$66.83
			2018	\$77.17
			2017	\$70.74
			2016	\$7.77
			2015	\$6.02
			2014	\$3.45 \$3.70
			2013	\$3.79 \$4.84
			2012	\$1.81 \$6.04
			2011	\$6.04 \$0.02
			2010 2009	\$0.02 \$0.24
			2009	\$0.24 \$0.48
			2008	\$0.48 \$0.14
			2007	\$0.14 \$0.03
			2006	\$0.03
			2005	\$0.03
			2004	\$0.03 \$0.13
			2003	φυ. 13



#### Fund Revenue Distribution For Period

District Fund	d Account	Description	Year	Period Revenue
	45-4079-27102	Interest Revenue	2002	\$0.04
			2001	\$0.03
			2000	\$0.03
			1999	\$0.02
			1998	\$1.76
			1997	\$1.00
			1996	\$0.73
			1995	\$0.70
			1994	\$1.07
			1993	\$1.42
			1992	\$1.21
			1991	\$2.21
			1990	\$4.71
			1989	\$7.45
			1988	\$8.92
			1976	\$17.82
	45-4079-27103	Refund Interest Revenue	2020	(\$48.76)
			Fund Total:	\$27,778.71



From 12-01-2020 To 12-31-2020

District Fund Account Description Year Period Revenue

Distric	t Total:	\$27,778.71
Totals by Year:	2020	\$26,228.88
	2019	\$755.01
	2018	\$398.68
	2017	\$246.93
	2016	\$30.91
	2015	\$17.26
	2014	\$8.86
	2013	\$8.83
	2012	\$3.91
	2011	\$12.28
	2010	\$0.04
	2009	\$0.45
	2008	\$0.84
	2007	\$0.24
	2006	\$0.05
	2005	\$0.05
	2004	\$0.05
	2003	\$0.20
	2002	\$0.06
	2001	\$0.04
	2000	\$0.04
	1999	\$0.03
	1998	\$2.50
	1997	\$1.40
	1996	\$1.21
	1995	\$0.96
	1994	\$1.45
	1993	\$1.90
	1992	\$1.61
	1991	\$2.91
	1990	\$6.15
	1989	\$9.66
	1988	\$11.49
	1976	\$23.83



# LANE COUNTY

#### Fund Revenue Distribution For Period

District Fund	Account	Description	Year	Period Revenue
MCKENZIE SC	HOOL DISTRICT 68			
45-40	68 MCKENZIE SCHOOL DISTRI	CT 68		
	45-4068-27101	Revenue	2020	\$37,375.37
			2019	\$979.68
			2018	\$464.38
			2017	\$255.84
			2016	\$48.21
			2015	\$23.64
			2014	\$16.79
			2013	\$16.03
			2012	\$6.76
			2011	\$19.66
			2010	\$0.06
			2009	\$0.64
			2008	\$1.15
			2007	\$0.31
			2006	\$0.06
			2005	\$0.06
			2004	\$0.06
			2003	\$0.22
			2002	\$0.06
			2001	\$0.03
			2000	\$0.03
			1999	\$0.02
			1998	\$1.92
			1997	\$0.66
			1996	\$0.86
			1995	\$0.62
			1994	\$0.98
			1993	\$1.23
			1992	\$1.71
			1991	\$2.47
			1990	\$2.72
			1989	\$3.53
			1988	\$3.75
			1976	\$13.33
	45-4068-27102	Interest Revenue	2020	\$129.19
			2019	\$95.18
			2018	\$111.51
			2017	\$102.67
			2016	\$16.23
			2015	\$12.65
			2014	\$10.70
			2013	\$12.06
			2012	\$5.80 \$10.03
			2011	\$19.02 \$0.06
			2010 2009	\$0.06 \$0.76
			2009	\$0.76 \$1.52
			2007 2006	\$0.44 \$0.09
			2006	\$0.09 \$0.10
				\$0.10
			2004 2003	\$0.10 \$0.40
			2003	φυ.40



### Fund Revenue Distribution For Period

District Fund	Account	Description	Year	Period Revenue
	45-4068-27102	Interest Revenue	2002	\$0.12
			2001	\$0.07
			2000	\$0.07
			1999	\$0.06
			1998	\$4.59
			1997	\$1.64
			1996	\$1.31
			1995	\$1.67
			1994	\$2.76
			1993	\$3.61
			1992	\$5.20
			1991	\$7.81
			1990	\$8.87
			1989	\$11.91
			1988	\$13.02
			1976	\$29.30
	45-4068-27103	Refund Interest Revenue	2020	(\$70.56)
			Fund Total:	\$39,782.77



### Fund Revenue Distribution For Period

From 12-01-2020 To 12-31-2020

District Fund Account Description Year Period Revenue

Distric	t Total:	\$39,782.77
Totals by Year:	2020	\$37,434.00
	2019	\$1,074.86
	2018	\$575.89
	2017	\$358.51
	2016	\$64.44
	2015	\$36.29
	2014	\$27.49
	2013	\$28.09
	2012	\$12.56
	2011	\$38.68
	2010	\$0.12
	2009	\$1.40
	2008	\$2.67
	2007	\$0.75
	2006	\$0.15
	2005	\$0.16
	2004	\$0.16
	2003	\$0.62
	2002	\$0.18
	2001	\$0.10
	2000	\$0.10
	1999	\$0.08
	1998	\$6.51
	1997	\$2.30
	1996	\$2.17
	1995	\$2.29
	1994	\$3.74
	1993	\$4.84
	1992	\$6.91
	1991	\$10.28
	1990	\$11.59
	1989	\$15.44
	1988	\$16.77
	1976	\$42.63



# LANE COUNTY

### Fund Revenue Distribution For Period

District	Fund	Account	Description	Year	Period Revenue
MONRO	E SCHO	OL DISTRICT 1J			
	45-4102	MONROE SCHOOL DISTRICT 1J			
		45-4102-27101	Revenue	2020	\$1,569.00
				2019	\$42.02
				2018	\$24.42
				2017	\$8.63
				2016	\$1.14
				2015	\$0.55
				2014	\$0.40
				2013	\$0.39
				2012	\$0.16
				2011	\$0.49
				2009	\$0.01
				2008	\$0.03
				2007	\$0.01
				1998	\$0.05
				1997	\$0.03
				1996	\$0.03
				1995	\$0.02 \$0.03
				1994 1993	\$0.03 \$0.04
				1993	\$0.05
				1991	\$0.09
				1990	\$0.13
				1989	\$0.14
				1988	\$0.11
		45-4102-27102	Interest Revenue	2020	\$5.38
		40 4102 27 102	interest Nevenue	2019	\$4.07
				2018	\$5.87
				2017	\$3.46
				2016	\$0.38
				2015	\$0.31
				2014	\$0.25
				2013	\$0.29
				2012	\$0.14
				2011	\$0.47
				2009	\$0.02
				2008	\$0.03
				2007	\$0.01
				2003	\$0.01
				1998	\$0.12
				1997	\$0.07
				1996	\$0.04
				1995	\$0.07
				1994	\$0.09
				1993	\$0.12
				1992	\$0.16
				1991	\$0.29
				1990	\$0.43
				1989	\$0.48
				1988	\$0.37
				1976	\$1.30
		45-4102-27103	Refund Interest Revenue	2020	(\$2.93)



### LANE COUNTY

### Fund Revenue Distribution For Period

From 12-01-2020 To 12-31-2020

District	Fund	Account	Description	Y	'ear	Period Revenue
				Fund T	otal:	\$1,669.27
				District T	otal:	\$1,669.27
				Totals by Year: 2	:020	\$1,571.45
				2	019	\$46.09
				2	.018	\$30.29
				2	.017	\$12.09
				2	016	\$1.52
				2	.015	\$0.86
				2	014	\$0.65
				2	.013	\$0.68
				2	.012	\$0.30
				2	.011	\$0.96
				2	.009	\$0.03
				2	800	\$0.06
				2	:007	\$0.02
				2	2003	\$0.01
				1:	998	\$0.17
				1:	997	\$0.10
				1:	996	\$0.07
				1:	995	\$0.09
				1:	994	\$0.12
				1:	993	\$0.16
				1:	992	\$0.21
				1:	991	\$0.38
				1:	990	\$0.56

1989

1988

1976

\$0.62

\$0.48

\$1.30



# LANE COUNTY

### Fund Revenue Distribution For Period

District	Fund	Account	Description	Year	Period Revenue
OAKRID		OOL DISTRICT 76			
	45-4076	OAKRIDGE SCHOOL DISTRICT 7	6		
		45-4076-27101	Revenue	2020	\$32,812.18
				2019	\$863.50
				2018	\$394.35
				2017	\$221.01
				2016	\$29.28
				2015	\$14.11
				2014	\$9.73
				2013	\$9.38
				2012	\$4.00
				2011	\$11.12
				2010	\$0.04
				2009	\$0.43
				2008	\$0.79
				2007	\$0.20
				2006	\$0.04
				2005	\$0.04
				2004	\$0.04
				2003	\$0.15
				2002	\$0.04
				2001	\$0.02
				2000	\$0.02
				1999	\$0.02
				1998	\$0.95
				1997	\$0.52
				1996	\$0.71
				1995	\$0.52
				1994	\$0.78
				1993	\$1.04
				1992	\$1.32
				1991	\$2.77
				1990	\$5.01
				1989	\$5.67
				1988	\$4.92
				1976	\$20.90
		45-4076-27102	Interest Revenue	2020	\$113.41
		43 4070 27 102	merest revenue	2019	\$83.86
				2018	\$94.70
				2017	\$88.75
				2016	\$9.85
				2015	\$7.52
				2014	\$6.20
				2014	\$7.05
				2013	\$3.43
				2011 2010	\$10.75 \$0.04
				2010	\$0.04 \$0.51
				2008	\$0.99
				2007	\$0.28
				2006	\$0.06
				2005	\$0.06
				2004	\$0.06
				2003	\$0.26



### Fund Revenue Distribution For Period

District Fund	I Account	Description	Year	Period Revenue
	45-4076-27102	Interest Revenue	2002	\$0.08
			2001	\$0.05
			2000	\$0.05
			1999	\$0.04
			1998	\$2.28
			1997	\$1.29
			1996	\$1.07
			1995	\$1.43
			1994	\$2.20
			1993	\$3.05
			1992	\$4.03
			1991	\$8.74
			1990	\$16.37
			1989	\$19.15
			1988	\$17.07
			1976	\$23.03
	45-4076-27103	Refund Interest Revenue	2020	(\$61.05)
			Fund Total:	\$34,882.26



### Fund Revenue Distribution For Period

From 12-01-2020 To 12-31-2020

District Fund Account Description Year Period Revenue

Distric	t Total:	\$34,882.26
Totals by Year:	2020	\$32,864.54
	2019	\$947.36
	2018	\$489.05
	2017	\$309.76
	2016	\$39.13
	2015	\$21.63
	2014	\$15.93
	2013	\$16.43
	2012	\$7.43
	2011	\$21.87
	2010	\$0.08
	2009	\$0.94
	2008	\$1.78
	2007	\$0.48
	2006	\$0.10
	2005	\$0.10
	2004	\$0.10
	2003	\$0.41
	2002	\$0.12
	2001	\$0.07
	2000	\$0.07
	1999	\$0.06
	1998	\$3.23
	1997	\$1.81
	1996	\$1.78
	1995	\$1.95
	1994	\$2.98
	1993	\$4.09
	1992	\$5.35
	1991	\$11.51
	1990	\$21.38
	1989	\$24.82
	1988	\$21.99
	1976	\$43.93



# LANE COUNTY

### Fund Revenue Distribution For Period

District Fund	Account	Description	Year	Period Revenue
PLEASANT HILL	L SCHOOL DISTRICT 1			
45-400	1 PLEASANT HILL SCHOO	L DISTRICT 1		
	45-4001-27101	Revenue	2020	\$88,546.20
			2019	\$2,244.42
			2018	\$1,109.99
			2017	\$601.20
			2016	\$78.01
			2015	\$37.60
			2014	\$25.64
			2013	\$23.92
			2012	\$9.90
			2011	\$29.98
			2010	\$0.10
			2009	\$1.08
			2008	\$1.89
			2007	\$0.50
			2006	\$0.10
			2005	\$0.10
			2004	\$0.10
			2003	\$0.34
			2002	\$0.10
			2001	\$0.05
			2000	\$0.05
			1999	\$0.04
			1998	\$2.75
			1997	\$1.71
			1996	\$1.47
			1995	\$1.12
			1994	\$1.66
			1993	\$1.98
			1992	\$2.67
			1991	\$4.78
			1990	\$8.93
			1989	\$10.22
			1988	\$9.13
			1976	\$23.07
	45-4001-27102	Interest Revenue	2020	\$306.00
			2019	\$218.03
			2018	\$266.55
			2017	\$241.34
			2016	\$26.27
			2015	\$20.11
			2014	\$16.34 \$17.00
			2013	\$17.99
			2012	\$8.48 \$28.98
			2011	
			2010 2009	\$0.10 \$1.28
			2009	\$1.28 \$2.46
			2008	\$2.46 \$0.72
			2007	\$0.72 \$0.16
			2006	\$0.16 \$0.17
			2005	\$0.17 \$0.16
			2004	\$0.16 \$0.65
			2003	φυ.υσ



### Fund Revenue Distribution For Period

District Fund	Account	Description	Year	Period Revenue
	45-4001-27102	Interest Revenue	2002	\$0.18
			2001	\$0.11
			2000	\$0.11
			1999	\$0.09
			1998	\$6.58
			1997	\$4.27
			1996	\$2.25
			1995	\$3.04
			1994	\$4.68
			1993	\$5.82
			1992	\$8.12
			1991	\$15.08
			1990	\$29.16
			1989	\$34.49
			1988	\$31.67
			1976	\$76.31
	45-4001-27103	Refund Interest Revenue	2020	(\$164.62)
			Fund Total:	\$93,993.93



### Fund Revenue Distribution For Period

From 12-01-2020 To 12-31-2020

District Fund Account Description Year Period Revenue

District Total:	\$93,993.93
Totals by Year: 2020	\$88,687.58
2019	\$2,462.45
2018	\$1,376.54
2017	\$842.54
2016	\$104.28
2015	\$57.71
2014	\$41.98
2013	\$41.91
2012	\$18.38
2011	\$58.96
2010	\$0.20
2009	\$2.36
2008	\$4.35
2007	\$1.22
2006	\$0.26
2005	\$0.27
2004	\$0.26
2003	\$0.99
2002	\$0.28
2001	\$0.16
2000	\$0.16
1999	\$0.13
1998	\$9.33
1997	\$5.98
1996	\$3.72
1995	\$4.16
1994	\$6.34
1993	\$7.80
1992	\$10.79
1991	\$19.86
1990	\$38.09
1989	\$44.71
1988	\$40.80
1976	\$99.38



# LANE COUNTY

### Fund Revenue Distribution For Period

District Fund	Account	Description	Year	Period Revenue
SIUSLAW SCHO	OOL DISTRICT 97J			
45-409	7 SIUSLAW SCHOOL DISTRICT 97J			
	45-4097-27101	Revenue	2020	\$177,428.76
			2019	\$4,653.58
			2018	\$2,586.37
			2017	\$1,443.19
			2016	\$188.46
			2015	\$91.54
			2014	\$65.32
			2013	\$62.29
			2012	\$26.09
			2011	\$79.70
			2010	\$0.26
			2009	\$2.71
			2008	\$4.34
			2007	\$1.13
			2006	\$0.22
			2005	\$0.22
			2004	\$0.21
			2003	\$0.81
			2002	\$0.21
			2001	\$0.12
			2000	\$0.12
			1999	\$0.09
			1998	\$5.30
			1997	\$2.84
			1996	\$3.96
			1995	\$3.00
			1994	\$4.33
			1993	\$5.41
			1992	\$6.30
			1991	\$9.95
			1990	\$10.10
			1989	\$11.49
			1988	\$10.74
			1976	\$26.82
	45-4097-27102	Interest Revenue	2020	\$613.12
			2019	\$452.08
			2018	\$621.01
			2017	\$579.21
			2016	\$63.46
			2015	\$48.92
			2014	\$41.59
			2013	\$46.87
			2012	\$22.35
			2011	\$77.06
			2010	\$0.28 \$2.24
			2009	\$3.24
			2008	\$5.53
			2007	\$1.59
			2006	\$0.34 \$0.35
			2005	\$0.35
			2004	\$0.36 \$1.50
			2003	\$1.50



### Fund Revenue Distribution For Period

District Fu	ind Account	Description	Year	Period Revenue
	45-4097-27102	Interest Revenue	2002	\$0.41
			2001	\$0.25
			2000	\$0.26
			1999	\$0.21
			1998	\$12.67
			1997	\$7.11
			1996	\$6.05
			1995	\$8.15
			1994	\$12.25
			1993	\$15.91
			1992	\$19.19
			1991	\$31.40
			1990	\$33.00
			1989	\$38.80
			1988	\$37.25
			1976	\$127.10
	45-4097-27103	Refund Interest Revenue	2020	(\$334.13)
			Fund Total:	\$189,330.72



### Fund Revenue Distribution For Period

From 12-01-2020 To 12-31-2020

District Fund Account Description Year Period Revenue

Distric	t Total:	\$189,330.72
Totals by Year:	2020	\$177,707.75
	2019	\$5,105.66
	2018	\$3,207.38
	2017	\$2,022.40
	2016	\$251.92
	2015	\$140.46
	2014	\$106.91
	2013	\$109.16
	2012	\$48.44
	2011	\$156.76
	2010	\$0.54
	2009	\$5.95
	2008	\$9.87
	2007	\$2.72
	2006	\$0.56
	2005	\$0.57
	2004	\$0.57
	2003	\$2.31
	2002	\$0.62
	2001	\$0.37
	2000	\$0.38
	1999	\$0.30
	1998	\$17.97
	1997	\$9.95
	1996	\$10.01
	1995	\$11.15
	1994	\$16.58
	1993	\$21.32
	1992	\$25.49
	1991	\$41.35
	1990	\$43.10
	1989	\$50.29
	1988	\$47.99
	1976	\$153.92



# LANE COUNTY

### Fund Revenue Distribution For Period

District Fund	Account	Description	Year	Period Revenue
SOUTH LANE	SCHOOL DISTRICT 45J			
45-40	45 SOUTH LANE SCHOOL	DISTRICT 45J		
	45-4045-27101	Revenue	2020	\$205,499.49
			2019	\$5,084.63
			2018	\$2,526.94
			2017	\$1,406.16
			2016	\$191.82
			2015	\$83.86
			2014	\$59.19
			2013	\$58.08
			2012	\$23.43
			2011	\$72.30
			2010	\$0.24
			2009	\$2.40
			2008	\$4.26
			2007	\$1.14
			2006	\$0.22
			2005	\$0.22
			2004	\$0.20
			2003	\$0.79
			2002	\$0.22
			2001	\$0.12
			2000	\$0.12
			1999	\$0.06
			1998	\$4.77
			1997	\$2.57
			1996	\$3.49
			1995	\$2.53
			1994	\$3.80
			1993	\$4.88
			1992	\$6.47
			1991	\$12.23
			1990	\$17.83
			1989	\$19.75
			1988	\$15.62
			1976	\$53.20
	45-4045-27102	Interest Revenue	2020	\$710.12
			2019	\$493.98
			2018	\$606.73
			2017	\$564.36
			2016	\$64.57
			2015	\$44.81
			2014	\$37.69
			2013	\$43.69
			2012	\$20.08
			2011	\$69.91
			2010	\$0.25
			2009	\$2.87
			2008	\$5.56
			2007	\$1.60
			2006	\$0.34
			2005	\$0.36
			2004	\$0.35
			2003	\$1.47



### Fund Revenue Distribution For Period

District Fund	I Account	Description	Year	Period Revenue
	45-4045-27102	Interest Revenue	2002	\$0.42
			2001	\$0.25
			2000	\$0.27
			1999	\$0.14
			1998	\$11.40
			1997	\$6.43
			1996	\$5.33
			1995	\$6.87
			1994	\$10.74
			1993	\$14.35
			1992	\$19.72
			1991	\$38.60
			1990	\$58.25
			1989	\$66.68
			1988	\$54.16
			1976	\$114.94
	45-4045-27103	Refund Interest Revenue	2020	(\$380.65)
			Fund Total:	\$217,859.67



### Fund Revenue Distribution For Period

From 12-01-2020 To 12-31-2020

District Fund Account Description Year Period Revenue

Distric	t Total:	\$217,859.67
Totals by Year:	2020	\$205,828.96
	2019	\$5,578.61
	2018	\$3,133.67
	2017	\$1,970.52
	2016	\$256.39
	2015	\$128.67
	2014	\$96.88
	2013	\$101.77
	2012	\$43.51
	2011	\$142.21
	2010	\$0.49
	2009	\$5.27
	2008	\$9.82
	2007	\$2.74
	2006	\$0.56
	2005	\$0.58
	2004	\$0.55
	2003	\$2.26
	2002	\$0.64
	2001	\$0.37
	2000	\$0.39
	1999	\$0.20
	1998	\$16.17
	1997	\$9.00
	1996	\$8.82
	1995	\$9.40
	1994	\$14.54
	1993	\$19.23
	1992	\$26.19
	1991	\$50.83
	1990	\$76.08
	1989	\$86.43
	1988	\$69.78
	1976	\$168.14



# LANE COUNTY

### Fund Revenue Distribution For Period

District Fund	Account	Description	Year	Period Revenue
SPRINGFIELD	SCHOOL DISTRICT 19			
45-40	19 SPRINGFIELD SCHOOL	DISTRICT 19		
	45-4019-27101	Revenue	2020	\$689,272.95
			2019	\$18,104.84
			2018	\$8,481.80
			2017	\$4,739.70
			2016	\$621.84
			2015	\$299.66
			2014	\$210.20
			2013	\$192.43
			2012	\$81.39
			2011	\$246.56
			2010	\$0.76
			2009	\$7.88
			2008	\$14.20
			2007	\$3.78
			2006	\$0.74
			2005	\$0.72
			2004	\$0.68
			2003	\$2.64
			2002	\$0.69
			2001	\$0.40
			2000	\$0.39
			1999	\$0.30
			1998	\$23.75
			1997	\$12.72
			1996	\$17.21
			1995	\$12.78
			1994	\$16.58
			1993	\$17.45
			1992	\$24.29
			1991	\$44.95
			1990	\$61.39
			1989	\$69.04
			1988	\$63.98
			1976	\$161.67
	45-4019-27102	Interest Revenue	2020	\$2,381.88
			2019	\$1,758.83
			2018	\$2,036.55
			2017	\$1,902.30
			2016	\$209.36
			2015	\$160.14
			2014	\$133.88
			2013	\$144.81
			2012	\$69.71
			2011	\$238.39
			2010	\$0.82
			2009	\$9.40
			2008	\$18.39
			2007	\$5.30 \$1.43
			2006	\$1.13 \$1.16
			2005	\$1.16
			2004	\$1.17
			2003	\$4.89



### Fund Revenue Distribution For Period

District Fund	Account	Description	Year	Period Revenue
	45-4019-27102	Interest Revenue	2002	\$1.34
			2001	\$0.82
			2000	\$0.84
			1999	\$0.69
			1998	\$56.76
			1997	\$31.79
			1996	\$26.23
			1995	\$34.75
			1994	\$46.89
			1993	\$51.26
			1992	\$74.04
			1991	\$141.90
			1990	\$200.51
			1989	\$233.08
			1988	\$221.91
			1976	\$568.56
	45-4019-27103	Refund Interest Revenue	2020	(\$1,283.98)
			Fund Total:	\$732,295.86



### Fund Revenue Distribution For Period

From 12-01-2020 To 12-31-2020

District Fund Account Description Year Period Revenue

Distric	t Total:	\$732,295.86
Totals by Year:	2020	\$690,370.85
	2019	\$19,863.67
	2018	\$10,518.35
	2017	\$6,642.00
	2016	\$831.20
	2015	\$459.80
	2014	\$344.08
	2013	\$337.24
	2012	\$151.10
	2011	\$484.95
	2010	\$1.58
	2009	\$17.28
	2008	\$32.59
	2007	\$9.08
	2006	\$1.87
	2005	\$1.88
	2004	\$1.85
	2003	\$7.53
	2002	\$2.03
	2001	\$1.22
	2000	\$1.23
	1999	\$0.99
	1998	\$80.51
	1997	\$44.51
	1996	\$43.44
	1995	\$47.53
	1994	\$63.47
	1993	\$68.71
	1992	\$98.33
	1991	\$186.85
	1990	\$261.90
	1989	\$302.12
	1988	\$285.89
	1976	\$730.23



### Fund Revenue Distribution For Period

District	Fund	Account	Description	Year	Period Revenue
LANE CO	N YTNUC	METROPOLITAN WW SER	DISTICT		
	81-8101	I LC METROPOLITAN V	VW SERVICE DISTRICT		
		81-8101-27101	Revenue	2001	\$0.01
				2000	\$0.01
				1999	\$0.03
				1998	\$2.72
				1997	\$1.73
				1996	\$2.18
				1995	\$1.80
				1994	\$1.59
				1993	\$1.69
				1992	\$1.65
				1991	\$6.21
				1990	\$5.20
				1989	\$6.60
				1988	\$7.82
		81-8101-27102	Interest Revenue	2001	\$0.01
				2000	\$0.01
				1999	\$0.04
				1998	\$4.13
				1997	\$2.74
				1996	\$2.10
				1995	\$3.10
				1994	\$2.86
				1993	\$3.16
				1992	\$3.19
				1991	\$12.44
				1990	\$10.77
				1989	\$14.14 \$17.24
				1988	\$17.21
				1976	\$48.97
				Fund Total:	\$164.11
				District Total:	\$164.11
				Totals by Year: 2001	\$0.02
				2000	\$0.02
				1999	\$0.07
				1998	\$6.85
				1997	\$4.47
				1996	\$4.28
				1995	\$4.90
				1994	\$4.45
				1993	\$4.85
				1993	\$4.84
				1991	\$18.65
				1990	\$15.97
				1989	\$20.74
				1988	\$25.03
				1976	\$48.97



# LANE COUNTY

### Fund Revenue Distribution For Period

District Fund Accou	nt	Description	Year	Period Revenue
PORT OF SIUSLAW				
75-0000 POF	T OF SIUSLAW			
75-000	0-27101	Revenue	2020	\$6,639.97
			2019	\$174.60
			2018	\$81.78
			2017	\$45.39
			2016	\$5.97
			2015	\$2.91
			2014	\$2.08
			2013	\$2.00
			2012	\$0.83
			2011	\$2.51
			2009	\$0.07
			2008	\$0.13
			2007	\$0.03
			2003	\$0.02
			1998	\$0.20
			1997	\$0.11
			1996	\$0.14
			1995	\$0.11
			1994	\$0.10
			1993	\$0.11
			1992	\$0.12
			1991	\$0.18
			1990	\$0.20
			1989	\$0.23
			1988	\$0.21
			1976	\$0.83
75-000	0-27102	Interest Revenue	2020	\$14.57
			2019	\$10.74
			2018	\$12.50
			2017	\$11.60
			2016	\$1.31
			2015	\$1.01
			2014	\$0.84
			2013	\$0.95
			2012	\$0.45
			2011	\$1.54
			2009	\$0.06
			2008	\$0.12
			2007	\$0.04
			2006	\$0.01
			2005	\$0.01
			2004	\$0.01
			2003	\$0.03
			2002	\$0.01
			2001	\$0.01
			2000	\$0.01
			1998	\$0.31
			1997	\$0.17
			1996	\$0.13
			1995	\$0.18
			1994	\$0.18
			1993	\$0.20



### Fund Revenue Distribution For Period

From 12-01-2020 To 12-31-2020

COUNTY	From 12-01-2020 To 12-31-2020				
District	Fund	Account	Description	Year	Period Revenue
		75-0000-27102	Interest Revenue	1992	\$0.22
				1991	\$0.35
				1990	\$0.41
				1989	\$0.49
				1988	\$0.46
				1976	\$3.07
		75-0000-27103	Refund Interest Revenue	2020	(\$12.35)
				Fund Total:	\$7,010.47
				District Total:	\$7,010.47
				Totals by Year: 2020	\$6,642.19
				2019	\$185.34
				2018	\$94.28
				2017	\$56.99
				2016	\$7.28
				2015	\$3.92
				2014	\$2.92
				2013	\$2.95
				2012	\$1.28
				2011	\$4.05
				2009	\$0.13
				2008	\$0.25
				2007	\$0.07
				2006	\$0.01
				2005	\$0.01
				2004	\$0.01
				2003	\$0.05
				2002	\$0.01
				2001	\$0.01
				2000	\$0.01
				1998	\$0.51
				1997	\$0.28
				1996	\$0.27
				1995	\$0.29
				1994	\$0.28
				1993	\$0.31
				1992	\$0.34
				1991	\$0.53
				1990	\$0.53
				1989	\$0.61
				1988	\$0.72 \$0.67
				1988	φυ.67

1976

\$3.90



# LANE COUNTY

### Fund Revenue Distribution For Period

District Fu	und Account	Description	Year	Period Revenue
WESTERN	LANE AMBULANCE DISTRICT			
65	5-0000 WESTERN LANE AMBU	ILANCE DISTRICT		
	65-0000-27101	Revenue	2020	\$32,057.98
			2019	\$842.54
			2018	\$394.39
			2017	\$218.39
			2016	\$28.68
			2015	\$14.06
			2014	\$10.05
			2013	\$9.68
			2012	\$4.03
			2011	\$8.94
			2010	\$0.02
			2009	\$0.28
			2008	\$0.51
			2007	\$0.10
			2006	\$0.02
			2005	\$0.02
			2004	\$0.02
			2003	\$0.06
			2002	\$0.02
			2001	\$0.01
			2000	\$0.01
			1999	\$0.01
			1998	\$0.42
			1997	\$0.22
			1996	\$0.30
			1995	\$0.22
			1994	\$0.22
			1993	\$0.22
			1992	\$0.24
			1991	\$0.32
			1990	\$0.39
			1989	\$0.79
			1988	\$0.72
			1976	\$1.56
	65-0000-27102	Interest Revenue	2020	\$70.30
			2019	\$52.04
			2018	\$60.24
			2017	\$55.77
			2016	\$6.27
			2015	\$4.84
			2014	\$4.05
			2013	\$4.62
			2012	\$2.20 \$5.40
			2011	\$5.49 \$0.02
			2010 2009	\$0.02 \$0.22
			2009	\$0.22 \$0.35
			2008 2007	\$0.09
			2007	\$0.09
			2006	\$0.02 \$0.02
			2005 2004	\$0.02 \$0.01
			2004	
			2003	\$0.06



### Fund Revenue Distribution For Period

District Fund	Account	Description	Year	Period Revenue
	65-0000-27102	Interest Revenue	2002	\$0.02
			2001	\$0.01
			2000	\$0.01
			1999	\$0.01
			1998	\$0.63
			1997	\$0.35
			1996	\$0.29
			1995	\$0.38
			1994	\$0.40
			1993	\$0.41
			1992	\$0.47
			1991	\$0.64
			1990	\$0.81
			1989	\$1.69
			1988	\$1.58
			1976	\$6.30
	65-0000-27103	Refund Interest Revenue	2020	(\$59.72)
			Fund Total:	\$33,816.33



### Fund Revenue Distribution For Period

From 12-01-2020 To 12-31-2020

District Fund Account Description Year Period Revenue

Distric	t Total:	\$33,816.33
Totals by Year:	2020	\$32,068.56
	2019	\$894.58
	2018	\$454.63
	2017	\$274.16
	2016	\$34.95
	2015	\$18.90
	2014	\$14.10
	2013	\$14.30
	2012	\$6.23
	2011	\$14.43
	2010	\$0.04
	2009	\$0.50
	2008	\$0.86
	2007	\$0.19
	2006	\$0.04
	2005	\$0.04
	2004	\$0.03
	2003	\$0.12
	2002	\$0.04
	2001	\$0.02
	2000	\$0.02
	1999	\$0.02
	1998	\$1.05
	1997	\$0.57
	1996	\$0.59
	1995	\$0.60
	1994	\$0.62
	1993	\$0.63
	1992	\$0.71
	1991	\$0.96
	1990	\$1.20
	1989	\$2.48
	1988	\$2.30
	1976	\$7.86



# LANE COUNTY

### Fund Revenue Distribution For Period

District	Fund	Account	Description	Year	Period Revenue
DEARBO	ORN ISLA	AND WATER CONTROL DISTRI	ст		
	68-9010	DEARBORN ISLAND WATE	R CONTROL DISTRICT		
		68-9010-27101	Revenue	2020	\$97.94
				2019	\$2.60
				2018	\$1.30
				2017	\$0.72
				2016	\$0.15
				2015	\$0.07
				2014	\$0.05
				2013	\$0.07
				2012	\$0.03
				2011	\$0.09
		68-9010-27102	Interest Revenue	2020	\$0.19
				2019	\$0.15
				2018	\$0.20
				2017	\$0.16 \$0.02
				2016 2015	\$0.02 \$0.01
				2015	\$0.01
				2013	\$0.02
				2013	\$0.02
				2011	\$0.02
		68-9010-27103	Refund Interest Revenue	2020	(\$0.18)
		00 3010 27 103	Refulla litterest Revenue		<del></del>
				Fund Total:	\$103.69
				District Total:	\$103.69
				Totals by Year: 2020	\$97.95
				2019	\$2.75
				2018	\$1.50
				2017	\$0.88
				2016	\$0.17
				2015	\$0.08
				2014	\$0.07
				2013	\$0.09
				2012	\$0.05
				2011	\$0.15



### Fund Revenue Distribution For Period

District		Account	Description Description		Year	Period Revenue
			Description		Teal	Period Revenue
DEXTER		RY DISTRICT				
	74-0000	74-0000-27101	Revenue		2020	\$258.28
		74-0000-27101	Reveilue		2020	\$236.26 \$7.22
					2018	\$2.97
					2015	\$0.10
					2014	\$0.12
					2013	\$0.08
					2012	\$0.03
					2011	\$0.08
					1990	\$0.01
		74 0000 07400			1989	\$0.01
		74-0000-27102	Interest Revenue		2020	\$0.56
					2019 2018	\$0.45 \$0.47
					2015	\$0.47 \$0.02
					2013	\$0.02
					2013	\$0.05
					2012	\$0.02
					2011	\$0.05
					1998	\$0.01
					1992	\$0.01
					1991	\$0.01
					1990	\$0.01
					1989	\$0.02
					1976	\$0.04
		74-0000-27103	Refund Interest Revenue		2020	(\$0.48)
				Fund	l Total:	\$270.19
				District	t Total:	\$270.19
				Totals by Year:	2020	\$258.36
					2019	\$7.67
					2018	\$3.44
					2015	\$0.12
					2014	\$0.17
					2013	\$0.13
					2012	\$0.05
					2011	\$0.13
					1998	\$0.01
					1992	\$0.01
					1991	\$0.01
					1990	\$0.02
					1989	\$0.03
					1976	\$0.04



# LANE COUNTY

### Fund Revenue Distribution For Period

District	Fund	Account	Description		Year	Period Revenue
FERTILE	DISTRIC	CT IMPROVEMENT				
	68-6830	FERTILE DISTRICT IMPROVEMENT				
		68-6830-27101	Revenue		2020	\$31.17
					2019	\$0.82
					2018	\$0.41
					2017	\$0.23
					2016	\$0.03
					2015	\$0.01
					2014	\$0.01
					2013	\$0.01
					2011	\$0.01
		68-6830-27102	Interest Revenue		2020	\$0.03
					2018	\$0.04
					2017	\$0.05
					2011	\$0.01
					1976	\$0.02
		68-6830-27103	Refund Interest Revenue		2020	(\$0.05)
				Fund	Total:	\$32.80
				District	Total:	\$32.80
			[ <del>-</del> 1	Totals by Year:	2020	\$31.15
					2019	\$0.82
					2018	\$0.45
					2017	\$0.28
					2016	\$0.03
					2015	\$0.01
					2014	\$0.01
					2013	\$0.01
					2011	\$0.02
					1976	\$0.02



# LANE COUNTY

### Fund Revenue Distribution For Period

			Year	Period Revenue
I S PARK CO	MMUNITY RELATIONS PROGRA	AM		
57-00	000 M S PARK COMMUNITY R	RELATIONS FEE		
	57-0000-27101	Revenue	2020	\$916.80
			2019	\$24.46
			2018	\$12.08
			2017	\$6.65
			2016	\$0.89
			2015	\$0.51
			2014	\$0.37
			2013	\$0.39
			2012	\$0.17
			2011	\$0.51
			2009	\$0.01
			2008	\$0.03
			2007	\$0.01
			2003	\$0.01
			1998	\$0.05
			1997	\$0.03
			1996	\$0.03
			1995	\$0.02
			1994	\$0.03
			1993	\$0.03
			1992	\$0.03
			1991	\$0.05
			1990	\$0.05
			1989	\$0.10
	57-0000-27102	Interest Revenue	2020	\$1.98
			2019	\$1.52
			2018	\$1.85
			2017	\$1.72
			2016	\$0.19
			2015	\$0.17
			2014	\$0.15
			2013	\$0.18
			2012	\$0.08
			2011	\$0.31
			2009	\$0.01
			2008	\$0.03
			2007	\$0.01
			2003	\$0.01
			1998	\$0.07
			1997	\$0.04
			1996	\$0.03
			1995	\$0.04
			1994	\$0.05
			1993	\$0.05
			1992	\$0.06
			1991	\$0.10
			1990	\$0.11
			1989	\$0.21
			1976	\$0.73
	57-0000-27103	Refund Interest Revenue	2020	(\$1.73)
			Fund Total:	\$971.28
			i dila rotal.	ψ9/1.2



#### Fund Revenue Distribution For Period

From 12-01-2020 To 12-31-2020

District Fund **Period Revenue** Account Description Year **District Total:** \$971.28 Totals by Year: 2020 \$917.05 2019 \$25.98 2018 \$13.93 2017 \$8.37 2016 \$1.08 2015 \$0.68 2014 \$0.52 2013 \$0.57 2012 \$0.25 2011 \$0.82 2009 \$0.02 2008 \$0.06 2007 \$0.02 2003 \$0.02 1998 \$0.12

1997

1996

1995

1994 1993

1992

1991

1990

1989

1976

\$0.07

\$0.06

\$0.06 \$0.08

\$0.08

\$0.09

\$0.15

\$0.16

\$0.31

\$0.73



### Fund Revenue Distribution For Period

District	Fund	Account	Description	Year	Period Revenue
COBUR	G URBAN	N RENEWAL DISTRICT			
	50-5006	COBURG URBAN REN	EWAL AGENCY		
		50-5006-27101	Revenue	2020	\$7,862.59
				2019	\$210.03
				2018	\$101.41
				2017	\$54.78
				2016	\$7.03
				2015	\$2.52
				2014	\$2.26
				2013	\$1.53
				2012	\$0.99
				2011	\$3.15
				2010	\$0.02
				2009	\$0.13
				2008	\$0.24
				2007	\$0.06
				2006	\$0.02
				2005	\$0.02
				2004	\$0.02
				2003	\$0.05
		50-5006-27102	Interest Revenue	2020	\$17.23
				2019	\$12.96
				2018	\$15.49
				2017	\$14.02
				2016	\$1.55
				2015	\$0.87
				2014	\$0.92
				2013	\$0.74
				2012	\$0.54
				2011	\$1.93
				2009	\$0.09
				2008	\$0.19
				2007	\$0.05
				2006	\$0.01
				2005	\$0.01
				2004	\$0.01
				2003	\$0.05
		50-5006-27103	Refund Interest Revenue	2020	(\$14.52)
				Fund Total:	\$8,298.99



#### Fund Revenue Distribution For Period

From 12-01-2020 To 12-31-2020

District Fund Description Year **Period Revenue** Account **District Total:** \$8,298.99 Totals by Year: 2020 \$7,865.30 2019 \$222.99 2018 \$116.90 2017 \$68.80 2016 \$8.58 2015 \$3.39 2014 \$3.18 2013 \$2.27 2012 \$1.53 2011 \$5.08 2010 \$0.02 2009 \$0.22 2008 \$0.43 2007 \$0.11 2006 \$0.03

2005

2004

2003

\$0.03

\$0.03

\$0.10



# LANE COUNTY

### Fund Revenue Distribution For Period

From 12-01-2020 To 12-31-2020

District	Fund	Account	Description		Year	Period Revenue
COTTAC	SE GROV	E URBAN RENEWAL				
	50-5011	COTTAGE GROVE URBAN RENEWA	L			
		50-5011-27101	Revenue		2003	\$0.08
					2002	\$0.02
					2001	\$0.01
					2000	\$0.01
					1999	\$0.01
					1976	\$2.54
		50-5011-27102	Interest Revenue		2003	\$0.09
					2002	\$0.02
					2001	\$0.02
					2000	\$0.02
					1999	\$0.01
				Fund	l Total:	\$2.83
				Distric	t Total:	\$2.83
				Totals by Year:	2003	\$0.17
					2002	\$0.04
					2001	\$0.03
					2000	\$0.03
					1999	\$0.02
					1976	\$2.54

Page 1



### Fund Revenue Distribution For Period

District	Fund	Account	Description	Year	Period Revenue
CRESWE	ELL URB	SAN RENEWAL DISTRICT			
	50-5160	CRESWELL URBAN RENEWAL			
		50-5160-27101	Revenue	2020	\$362.66
		50-5160-27102	Interest Revenue	2020	\$0.79
		50-5160-27103	Refund Interest Revenue	2020	(\$0.61)
				Fund Total:	\$362.84
				District Total:	\$362.84
				Totals by Year: 2020	\$362.84



# LANE COUNTY

### Fund Revenue Distribution For Period

District	Fund	Account	Description	Year	Period Revenue
EUGENE		I RENEWAL DOWNTOWN			
	50-5031				
		50-5031-27101	Revenue	2020	\$50,503.93
				2019	\$1,309.49
				2018	\$651.78
				2017	\$325.36
				2016	\$43.95
				2015	\$21.06
				2014	\$14.59
				2013	\$13.86
				2012	\$5.76
				2011	\$18.40
				2010	\$0.06
				2009	\$0.58
				2008	\$1.11
				2007	\$0.31
				2006	\$0.06
				2005	\$0.06
				2004	\$0.08
				2003	\$0.28
				2002	\$0.10
				2001	\$0.04
				2000	\$0.04
				1999	\$0.03
				1998	\$2.24
				1997	\$1.34
				1996	\$2.51
				1995	\$1.74
				1994	\$1.58
				1993	\$1.63
				1992	\$2.03
				1991	\$3.45
				1990	\$4.08
				1989	\$5.23
				1988	\$4.88
				1976	\$11.67
		50-5031-27102	Interest Revenue	2020	\$110.39
				2019	\$80.83
				2018	\$99.55
				2017	\$83.14
				2016	\$9.64
				2015	\$7.26
				2014	\$5.90
				2013	\$6.62
				2012	\$3.15
				2011	\$11.30
				2010	\$0.04
				2009	\$0.43
				2008	\$0.97 \$0.30
				2007	\$0.29
				2006	\$0.06
				2005	\$0.07
				2004	\$0.09 \$0.33
				2003	\$0.33



### Fund Revenue Distribution For Period

District Fund	Account	Description	Year	Period Revenue
	50-5031-27102	Interest Revenue	2002	\$0.11
			2001	\$0.06
			2000	\$0.06
			1999	\$0.04
			1998	\$3.39
			1997	\$2.13
			1996	\$2.43
			1995	\$3.00
			1994	\$2.83
			1993	\$3.04
			1992	\$3.93
			1991	\$6.91
			1990	\$8.46
			1989	\$11.21
			1988	\$10.74
			1976	\$38.16
	50-5031-27103	Refund Interest Revenue	2020	(\$93.73)
			Fund Total:	\$53,376.14



From 12-01-2020 To 12-31-2020

District Fund Account Description Year Period Revenue

District Total: \$53,376.14

Distric	t Total:	\$53,376.14
Totals by Year:	2020	\$50,520.59
	2019	\$1,390.32
	2018	\$751.33
	2017	\$408.50
	2016	\$53.59
	2015	\$28.32
	2014	\$20.49
	2013	\$20.48
	2012	\$8.91
	2011	\$29.70
	2010	\$0.10
	2009	\$1.01
	2008	\$2.08
	2007	\$0.60
	2006	\$0.12
	2005	\$0.13
	2004	\$0.17
	2003	\$0.61
	2002	\$0.21
	2001	\$0.10
	2000	\$0.10
	1999	\$0.07
	1998	\$5.63
	1997	\$3.47
	1996	\$4.94
	1995	\$4.74
	1994	\$4.41
	1993	\$4.67
	1992	\$5.96
	1991	\$10.36
	1990	\$12.54
	1989	\$16.44
	1988	\$15.62
	1976	\$49.83



# LANE COUNTY

#### Fund Revenue Distribution For Period

District Fund	Account	Description	Year	Period Revenue
EUGENE URBA	N RENEWAL RIVERFRONT			
50-503	3 EUGENE URBAN REN	EWAL RIVERFRONT		
	50-5033-27101	Revenue	2020	\$59,982.63
			2019	\$1,420.57
			2018	\$604.55
			2017	\$332.85
			2016	\$40.97
			2015	\$15.84
			2014	\$9.61
			2013	\$9.14
			2012	\$2.97
			2011	\$8.49
			2010	\$0.02
			2009	\$0.25
			2008	\$0.40
			2007	\$0.11
			2006	\$0.02
			2005	\$0.02
			2004	\$0.02
			2003	\$0.07
			2002	\$0.02
			2001	\$0.01
			2000	\$0.01
			1999	\$0.01
			1998	\$0.65
			1997	\$0.36
			1996	\$0.76
			1995	\$0.52
			1994	\$0.41
			1993	\$0.28
			1992	\$0.11
			1991	\$0.19
			1990	\$0.30
			1989	\$0.03
	50 5000 07400	Internal Decreases	1988	\$0.09
	50-5033-27102	Interest Revenue	2020	\$131.24
			2019	\$87.71
			2018	\$92.35
			2017	\$85.06
			2016	\$8.97 \$5.47
			2015	
			2014	\$3.89
			2013 2012	\$4.36 \$1.62
			2012 2011	\$1.62 \$5.21
			2010	\$0.02
			2010	\$0.02 \$0.19
			2009	\$0.19
			2007	\$0.09
			2007	\$0.09
			2005	\$0.02
			2003	\$0.02
			2004	\$0.02
			2003	\$0.02
			2002	ψ0.02



#### Fund Revenue Distribution For Period

District	Fund	Account	Description	Year	Period Revenue
		50-5033-27102	Interest Revenue	2001	\$0.02
				2000	\$0.02
				1999	\$0.01
				1998	\$0.99
				1997	\$0.58
				1996	\$0.73
				1995	\$0.89
				1994	\$0.73
				1993	\$0.53
				1992	\$0.22
				1991	\$0.39
				1990	\$0.63
				1989	\$0.07
				1988	\$0.20
				1976	\$10.31
		50-5033-27103	Refund Interest Revenue	2020	(\$108.91)
				Fund Total:	\$62,766,37



From 12-01-2020 To 12-31-2020

District Fund Account Description Year Period Revenue

Distric	t Total:	\$62,766.37
Totals by Year:	2020	\$60,004.96
	2019	\$1,508.28
	2018	\$696.90
	2017	\$417.91
	2016	\$49.94
	2015	\$21.31
	2014	\$13.50
	2013	\$13.50
	2012	\$4.59
	2011	\$13.70
	2010	\$0.04
	2009	\$0.44
	2008	\$0.74
	2007	\$0.20
	2006	\$0.04
	2005	\$0.04
	2004	\$0.04
	2003	\$0.15
	2002	\$0.04
	2001	\$0.03
	2000	\$0.03
	1999	\$0.02
	1998	\$1.64
	1997	\$0.94
	1996	\$1.49
	1995	\$1.41
	1994	\$1.14
	1993	\$0.81
	1992	\$0.33
	1991	\$0.58
	1990	\$0.93
	1989	\$0.10
	1988	\$0.29
	1976	\$10.31



#### Fund Revenue Distribution For Period

District	Fund	Account	Description	Year	Period Revenue
EUGENE	URBAN	RENEWAL SL DOWNTOWN			
	50-5032	EUGENE URBAN RENEWAL SPECIA	L LEVY - DOWNTOWN		
		50-5032-27101	Revenue	1998	\$2.14
				1997	\$1.16
		50-5032-27102	Interest Revenue	1998	\$3.24
				1997	\$1.84
				1976	\$32.87
				Fund Total:	\$41.25
				District Total:	\$41.25
				Totals by Year: 1998	\$5.38
				1997	\$3.00
				1976	\$32.87



### Fund Revenue Distribution For Period

District	Fund	Account	Description	Year	Period Revenue
EUGEN	E URBAN	I RENEWAL SL RIVERFRO	NT		
	50-5034	EUGENE URBAN RENE	EWAL SPECIAL LEVY - RIVERFRONT		
		50-5034-27101	Revenue	1997	\$0.31
		50-5034-27102	Interest Revenue	1997	\$0.49
				1976	\$8.76
				Fund Total:	\$9.56
				District Total:	\$9.56
				Totals by Year: 1997	\$0.80
				1976	\$8.76



# LANE COUNTY

#### Fund Revenue Distribution For Period

District	Fund	Account	Description	Year	Period Revenue
SPRINGF	IELD E	CONOMIC DEVELOPMENT			
	50-5056	S SPRINGFIELD DOWNTO	OWN URBAN RENEWAL		
		50-5056-27101	Revenue	2020	\$16,433.53
				2019	\$414.58
				2018	\$196.78
				2017	\$77.87
				2016	\$7.83
				2015	\$3.51
				2014	\$3.09
				2013	\$1.98
				2012	\$0.46
				2011	\$1.68
				2009	\$0.07
				2008	\$0.09
		50-5056-27102	Interest Revenue	2020	\$36.01
				2019	\$25.59
				2018	\$30.08
				2017	\$19.86
				2016	\$1.71
				2015	\$1.23
				2014	\$1.24
				2013	\$0.94
				2012	\$0.25
				2011	\$1.03
				2009	\$0.06
				2008	\$0.02
		50-5056-27103	Refund Interest Revenue	2020	(\$30.01)
				Fund Total:	\$17,229.48
	50-5057	GLENWOOD URBAN RE	ENEWAL		<b>*</b> · · · <b>,</b> == · · · ·
		50-5057-27101	Revenue	2020	\$20,811.93
				2019	\$529.21
				2018	\$263.69
				2017	\$132.97
				2016	\$18.26
				2015	\$8.71
				2014	\$6.13
				2013	\$5.33
				2012	\$2.24
				2011	\$2.75
				2009	\$0.09
				2008	\$0.22
				2007	\$0.06
		50-5057-27102	Interest Revenue	2020	\$45.66
		55 5001 Z1 10Z	interest Neverius	2019	\$32.67
				2018	\$32.07 \$40.27
				2017	\$33.97
				2017	\$33.97 \$4.01
					\$3.00
				2015	
				2014	\$2.47
				2013	\$2.54
				2012	\$1.23
				2011	\$1.69
				2009	\$0.07



#### Fund Revenue Distribution For Period

CHESTON						
District	Fund	Account	Description	Yea	ear	Period Revenue
		50-5057-27102	Interest Revenue	200	08	\$0.18
				200	07	\$0.05
				200	06	\$0.01
		50-5057-27103	Refund Interest Revenue	202	20	(\$38.70)
				Fund Tot	tal:	\$21,910.71
				District Tot	tal:	\$39,140.19
				Totals by Year: 202	20	\$37,258.42
				201	19	\$1,002.05
				201	18	\$530.82
				201	17	\$264.67
				201	16	\$31.81
				201	15	\$16.45
				201	14	\$12.93
				201	13	\$10.79
				201	12	\$4.18
				201	11	\$7.15
				200	09	\$0.29
				200	80	\$0.51
				200	07	\$0.11
				200	06	\$0.01



District	Fund	Account	Description		Year	Period Revenue
URBAN	RENEWA	AL AGENCY OF CITY OF FLORENCE				_
	50-5043	FLORENCE URBAN RENEWAL				
		50-5043-27101	Revenue		2020	\$11,020.84
					2019	\$286.36
					2018	\$132.95
					2017	\$65.41
					2016	\$7.32
					2015	\$3.35
					2014	\$2.35
					2013	\$2.12
					2012	\$0.77
					2011	\$2.77
					2009	\$0.07
					2008	\$0.09
					2007	\$0.01
		50-5043-27102	Interest Revenue		2020	\$24.17
					2019	\$17.66
					2018	\$20.31
					2017	\$16.68
					2016	\$1.63
					2015	\$1.16
					2014	\$0.96
					2013	\$1.02
					2012	\$0.42
					2011	\$1.69
					2009	\$0.06
					2008	\$0.05
		E0 E042 27402	Refund Interest Revenue		2007	\$0.01
		50-5043-27103	Refund interest Revenue		2020	(\$20.30)
				Fund	d Total:	\$11,589.93
				Distric	t Total:	\$11,589.93
				Totals by Year:	2020	\$11,024.71
					2019	\$304.02
					2018	\$153.26
					2017	\$82.09
					2016	\$8.95
					2015	\$4.51
					2014	\$3.31
					2013	\$3.14
					2012	\$1.19
					2011	\$4.46
					2009	\$0.13
					2008	\$0.14
					2007	\$0.02
					2001	ψ0.02



# LANE COUNTY

#### Fund Revenue Distribution For Period

District	Fund	Account	Description	Year	Period Revenue
VENETA		RENEWAL AGENCY			
	50-5061				
		50-5061-27101	Revenue	2020	\$15,554.95
				2019	\$405.65
				2018	\$185.80
				2017	\$100.27
				2016	\$13.43
				2015	\$6.99
				2014	\$5.36
				2013	\$4.86
				2012	\$2.04
				2011	\$6.29
				2010	\$0.02
				2009	\$0.21
				2008	\$0.36
				2007	\$0.10
				2006	\$0.02
				2005	\$0.02
				2004	\$0.02
				2003	\$0.07
				2002	\$0.02
				2001	\$0.01
				2000	\$0.01
				1999	\$0.01
				1998	\$0.45
				1997	\$0.21
				1996	\$0.05
				1995	\$0.04
				1994	\$0.04
				1993	\$0.05
				1992	\$0.17
				1991	\$0.32
				1990	\$0.25
				1989	\$0.18
			<u>-</u>	1988	\$0.11
		50-5061-27102	Interest Revenue	2020	\$34.11
				2019	\$25.01
				2018	\$28.38
				2017	\$25.65
				2016	\$2.95
				2015	\$2.41
				2014	\$2.16
				2013	\$2.31
				2012	\$1.13
				2011	\$3.86
				2010	\$0.02
				2009	\$0.16
				2008	\$0.30
				2007	\$0.08
				2006	\$0.02
				2005	\$0.02
				2004	\$0.02
				2003	\$0.08
				2002	\$0.02



#### Fund Revenue Distribution For Period

District	Fund	Account	Description	Year	Period Revenue
		50-5061-27102	Interest Revenue	2001	\$0.01
				2000	\$0.01
				1999	\$0.01
				1998	\$0.68
				1997	\$0.33
				1996	\$0.04
				1995	\$0.07
				1994	\$0.08
				1993	\$0.09
				1992	\$0.33
				1991	\$0.63
				1990	\$0.51
				1989	\$0.40
				1988	\$0.24
				1976	\$5.86
		50-5061-27103	Refund Interest Revenue	2020	(\$28.99)
				Fund Total:	\$16,397.37



From 12-01-2020 To 12-31-2020

District Fund Account Description Year Period Revenue

Distric	t Total:	\$16,397.37
Totals by Year:	2020	\$15,560.07
	2019	\$430.66
	2018	\$214.18
	2017	\$125.92
	2016	\$16.38
	2015	\$9.40
	2014	\$7.52
	2013	\$7.17
	2012	\$3.17
	2011	\$10.15
	2010	\$0.04
	2009	\$0.37
	2008	\$0.66
	2007	\$0.18
	2006	\$0.04
	2005	\$0.04
	2004	\$0.04
	2003	\$0.15
	2002	\$0.04
	2001	\$0.02
	2000	\$0.02
	1999	\$0.02
	1998	\$1.13
	1997	\$0.54
	1996	\$0.09
	1995	\$0.11
	1994	\$0.12
	1993	\$0.14
	1992	\$0.50
	1991	\$0.95
	1990	\$0.76
	1989	\$0.58
	1988	\$0.35
	1976	\$5.86



# LANE COUNTY

#### Fund Revenue Distribution For Period

District	Fund	Account	Description		Year	Period Revenue
CRESW	ELL WAT	ER CONTROL DISTRICT				
	67-6707	CRESWELL WATER CONTROL DIST	RICT			
		67-6707-27101	Revenue		2020	\$70.57
					2019	\$1.90
					2018	\$0.24
					2017	\$0.11
					2011	\$0.01
					1976	\$0.02
		67-6707-27102	Interest Revenue		2020	\$0.14
					2019	\$0.13
					2017	\$0.01
					1988	\$0.01
					1976	\$0.02
		67-6707-27103	Refund Interest Revenue		2020	(\$0.11)
				Fund	l Total:	\$73.05
				Distric	t Total:	\$73.05
				Totals by Year:	2020	\$70.60
					2019	\$2.03
					2018	\$0.24
					2017	\$0.12
					2011	\$0.01
					1988	\$0.01
					1976	\$0.04



# LANE COUNTY

#### Fund Revenue Distribution For Period

District	Fund	Account	Description	Year	Period Revenue
JUNCTIO	ON CITY	WATER CONTROL-SPECIAL	L		
	68-6836	JUNCTION CITY WATER	R CONTROL - SPECIAL DISTRICT		
		68-6836-27101	Revenue	2020	\$705.44
				2019	\$19.14
				2018	\$9.78
				2017	\$5.32
				2016	\$0.71
				2015	\$0.37
				2014	\$0.20
				2013	\$0.15
				2012	\$0.05
				2011	\$0.16
		68-6836-27102	Interest Revenue	2020	\$1.52
				2019	\$1.17
				2018	\$1.47
				2017	\$1.38
				2016	\$0.15
				2015	\$0.13
				2014	\$0.08
				2013	\$0.07
				2012	\$0.03
				2011	\$0.10
				2003	\$0.01
		68-6836-27103	Refund Interest Revenue	2020	(\$1.31)
				Fund Total:	\$746.12
				District Total:	\$746.12
				Totals by Year: 2020	\$705.65
				2019	\$20.31
				2018	\$11.25
				2017	\$6.70
				2016	\$0.86
				2015	\$0.50
				2014	\$0.28
				2013	\$0.22
				2012	\$0.08
				2011	\$0.26
				2003	\$0.20
				2003	φυ.υ1



#### Fund Revenue Distribution For Period

District	Fund	Account	Description	Year	Period Revenue
RIVER F	ROAD WA	ATER CONTROL SUBDISTRICT 1			
	68-6845	RIVER ROAD WATER CONTROL S	UBDISTRICT 1		
		68-6845-27101	Revenue	2020	\$278.54
				2019	\$7.20
				2018	\$3.37
				2017	\$1.94
				2016	\$0.25
				2015	\$0.12
				2014	\$0.08
				2013	\$0.08
				2012	\$0.03
				2011	\$0.10
				1998	\$0.01
				1992	\$0.01
				1991	\$0.01
				1990	\$0.01
				1989	\$0.01
				1988	\$0.01
				1976	\$0.04
		68-6845-27102	Interest Revenue	2020	\$0.58
				2019	\$0.45
				2018	\$0.50
				2017	\$0.48
				2016	\$0.03
				2015	\$0.03
				2014	\$0.03
				2013	\$0.04
				2012	\$0.02
				2011	\$0.06
				1998	\$0.01
				1997	\$0.01
				1996	\$0.01
				1995	\$0.01
				1994	\$0.01
				1993	\$0.01
				1992	\$0.01
				1991	\$0.02
				1990	\$0.02
				1989	\$0.02
				1988	\$0.02
				1976	\$0.02
		68-6845-27103	Refund Interest Revenue	2020	(\$0.50)
				Fund Total:	\$293.81



#### Fund Revenue Distribution For Period

From 12-01-2020 To 12-31-2020

District Fund Description Year **Period Revenue** Account **District Total:** \$293.81 Totals by Year: 2020 \$278.62 2019 \$7.65 2018 \$3.87 2017 \$2.42 2016 \$0.28 2015 \$0.15 2014 \$0.11 2013 \$0.12 2012 \$0.05 2011 \$0.16 1998 \$0.02 1997 \$0.01 1996 \$0.01 1995 \$0.01 1994 \$0.01 1993 \$0.01 1992 \$0.02 1991 \$0.03

1990

1989

1988

1976

\$0.03

\$0.03

\$0.03

\$0.17



#### Fund Revenue Distribution For Period

District	Fund	Account	Description	Year	Period Revenue
BLUE R	IVER WA	TER DISTRICT			
	67-6705	BLUE RIVER WATER DISTRICT			
		67-6705-27101	Revenue	2020	\$455.50
				2019	\$11.98
				2018	\$5.85
				2017	\$3.00
				2016	\$0.41
				2015	\$0.19
				2014	\$0.13
				2013	\$0.14
				2012	\$0.05
				2011	\$0.16
				1998	\$0.01
				1997	\$0.01
				1996	\$0.01
				1995	\$0.01
				1994	\$0.01
				1993	\$0.01
				1992	\$0.01
				1991	\$0.02
				1990	\$0.02
				1989	\$0.02
				1988	\$0.02
				1976	\$0.15
		67-6705-27102	Interest Revenue	2020	\$1.01
				2019	\$0.71
				2018	\$0.88
				2017	\$0.74
				2016	\$0.07
				2015	\$0.05
				2014	\$0.05
				2013	\$0.07
				2012	\$0.03
				2011	\$0.10
				1998	\$0.02
				1997	\$0.01
				1996	\$0.01
				1995	\$0.01
				1994	\$0.01
				1993	\$0.02
				1992	\$0.02
				1991	\$0.03
				1990	\$0.04
				1989	\$0.05
				1988	\$0.05
				1976	\$0.23
		67-6705-27103	Refund Interest Revenue	2020	(\$0.85)
				Fund Total:	\$481.07



#### LANE COUNTY

#### Fund Revenue Distribution For Period

From 12-01-2020 To 12-31-2020

District Fund Year **Period Revenue** Account Description **District Total:** \$481.07 Totals by Year: 2020 \$455.66 2019 \$12.69 2018 \$6.73 2017 \$3.74 2016 \$0.48 2015 \$0.24 2014 \$0.18 2013 \$0.21 2012 \$0.08 2011 \$0.26 1998 \$0.03 1997 \$0.02 \$0.02 1996 1995 \$0.02 1994 \$0.02 1993 \$0.03 1992 \$0.03 1991 \$0.05

1990

1989

1988

1976

\$0.06

\$0.07

\$0.07

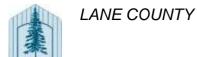
\$0.38



# LANE COUNTY

#### Fund Revenue Distribution For Period

District Fu	nd Account	Description	Year	Period Revenue
	WATER DISTRICT			
67-	6710 GLENWOOD WATER DIS	TRICT		
	67-6710-27101	Revenue	2020	\$3,546.23
			2019	\$96.20
			2018	\$47.05
			2017	\$27.00
			2016	\$3.65
			2015	\$1.84
			2014	\$1.35
			2013	\$1.35
			2012	\$0.57
			2011	\$1.76
			2009	\$0.06
			2008	\$0.12
			2007	\$0.02
			2003	\$0.02
			1998	\$0.33
			1997	\$0.19
			1996	\$0.19
			1995	\$0.13
			1994	\$0.14
			1993	\$0.14
			1992	\$0.15
			1991	\$0.24
			1990	\$0.29
			1989	\$0.18
			1988	\$0.29
			1976	\$1.15
	67-6710-27102	Interest Revenue	2020	\$7.77
			2019	\$5.95
			2018	\$7.20
			2017	\$6.89
			2016	\$0.82
			2015	\$0.64
			2014	\$0.54
			2013	\$0.65
			2012	\$0.31
			2011	\$1.07
			2009	\$0.04
			2008	\$0.09
			2007	\$0.03
			2006	\$0.01
			2005	\$0.01
			2004	\$0.01
			2003	\$0.03
			2001	\$0.01
			2000	\$0.01
			1999	\$0.01
			1998	\$0.51
			1997	\$0.30
			1996	\$0.20
			1995	\$0.23
			1994	\$0.24
			1993	\$0.25



From 12-01-2020 To 12-31-2020

COUNTY			From 12-01-2020 To 12-31-2020		
District	Fund	Account	Description	Year	Period Revenue
		67-6710-27102	Interest Revenue	1992	\$0.29
				1991	\$0.49
				1990	\$0.60
				1989	\$0.38
				1988	\$0.64
				1976	\$5.45
		67-6710-27103	Refund Interest Revenue	2020	(\$6.65)
				Fund Total:	\$3,765.66
				District Total:	\$3,765.66
				Totals by Year: 2020	\$3,547.35
				2019	\$102.15
				2018	\$54.25
				2017	\$33.89
				2016	\$4.47
				2015	\$2.48
				2014	\$1.89
				2013	\$2.00
				2012	\$0.88
				2011	\$2.83
				2009	\$0.10
				2008	\$0.21
				2007	\$0.05
				2006	\$0.01
				2005	\$0.01
				2004	\$0.01
				2003	\$0.05
				2001	\$0.01
				2000	\$0.01
				1999	\$0.01
				1998	\$0.84
				1997	\$0.49
				1996	\$0.39
				1995	\$0.36
				1994	\$0.38
				1993	\$0.39
				1992	\$0.44
				1991	\$0.73
				1990	\$0.89
				1989	\$0.56
				1988	\$0.93
					_

1976

\$6.60



#### Fund Revenue Distribution For Period

District	Fund	Account	Description	Year	Period Revenue
HECETA	WATER	PUD			
	67-671	5 HECETA WATER PUD			
		67-6715-27101	Revenue	2015	\$0.90
				2014	\$0.64
				2013	\$0.63
				2012	\$0.28
				2011	\$0.90
				2009	\$0.02
				2008	\$0.06
				2007	\$0.01
				2003	\$0.01
				1998	\$0.13
				1997	\$0.08
				1996	\$0.03
				1995	\$0.01
				1994	\$0.08
				1993	\$0.09
				1992	\$0.12
				1991	\$0.19
				1990	\$0.24
				1989	\$0.24
				1988	\$0.26
				1976	\$1.93
		67-6715-27102	Interest Revenue	2015	\$0.32
				2014	\$0.25
				2013	\$0.29
				2012	\$0.16
				2011	\$0.55
				2009	\$0.02
				2008	\$0.04
				2007	\$0.01
				2003	\$0.01
				1998	\$0.20
				1997	\$0.12
				1996	\$0.02
				1995	\$0.02
				1994	\$0.14
				1993	\$0.17
				1992	\$0.22
				1991	\$0.39
				1990	\$0.50
				1989	\$0.51
				1988	\$0.57
		67-6715-27103	Refund Interest Revenue	1976 2020	\$2.19 (\$0.16)
				Fund Total:	\$13.39
				Fully Total:	φ13.39



# LANE COUNTY

#### Fund Revenue Distribution For Period

From 12-01-2020 To 12-31-2020

District	Fund	Account	Description	Year	Period Revenue
			Distri	ct Total:	\$13.39
			Totals by Year	2020	(\$0.16)
				2015	\$1.22
				2014	\$0.89
				2013	\$0.92
				2012	\$0.44
				2011	\$1.45
				2009	\$0.04
				2008	\$0.10
				2007	\$0.02
				2003	\$0.02
				1998	\$0.33
				1997	\$0.20
				1996	\$0.05
				1995	\$0.03
				1994	\$0.22
				1993	\$0.26
				1992	\$0.34
				1991	\$0.58
				1990	\$0.74

\$0.75

\$0.83

\$4.12

1989 1988

1976



# LANE COUNTY

#### Fund Revenue Distribution For Period

District Fund	Account	Description	Year	Period Revenue
JUNCTION CITY	WATER CONTROL DISTRIC			
68-683		CONTROL DISTRICT		
	68-6835-27101	Revenue	2020	\$5,769.15
			2019	\$154.63
			2018	\$70.57
			2017	\$38.82
			2016	\$4.81
			2015	\$2.32
			2014	\$1.54
			2013	\$1.43
			2012	\$0.58
			2011	\$1.92
			2009	\$0.06
			2008	\$0.10
			2007	\$0.02
			2003	\$0.02
			1998	\$0.28
			1997	\$0.16
			1996	\$0.19
			1995	\$0.13
			1994	\$0.13
			1993	\$0.14
			1992	\$0.17
			1991	\$0.27
			1990	\$0.38
			1989	\$0.42
			1988	\$0.31
	68-6835-27102	Interest Revenue	1976 2020	\$1.87 \$1.2.66
	00-0033-27 102	interest Revenue		\$12.66 \$9.53
			2019 2018	\$9.53 \$10.78
			2017	\$9.93
			2016	\$9.93 \$1.05
			2015	\$0.80
			2013	\$0.60 \$0.63
			2013	\$0.68
			2012	\$0.32
			2012	\$0.32 \$1.18
			2009	\$0.05
			2008	\$0.09
			2007	\$0.03
			2006	\$0.03
			2005	\$0.01
			2004	\$0.01
			2003	\$0.03
			2002	\$0.01
			2001	\$0.01
			2000	\$0.01
			1998	\$0.43
			1997	\$0.25
			1996	\$0.19
			1995	\$0.22
			1994	\$0.23
				\$0.26



#### Fund Revenue Distribution For Period

From 12-01-2020 To 12-31-2020

COUNTY	5		From 12-01-2020 To 12-31-2020		
District	Fund	Account	Description	Year	Period Revenue
		68-6835-27102	Interest Revenue	1992	\$0.33
				1991	\$0.54
				1990	\$0.80
				1989	\$0.90
				1988	\$0.68
				1976	\$4.44
		68-6835-27103	Refund Interest Revenue	2020	(\$10.72)
				Fund Total:	\$6,096.79
				District Total:	\$6,096.79
				Totals by Year: 2020	\$5,771.09
				2019	\$164.16
				2018	\$81.35
				2017	\$48.75
				2016	\$5.86
				2015	\$3.12
				2014	\$2.17
				2013	\$2.11
				2012	\$0.90
				2011	\$3.10
				2009	\$0.11
				2008	\$0.19
				2007	\$0.05
				2006	\$0.01
				2005	\$0.01
				2004	\$0.01
				2003	\$0.05
				2002	\$0.01
				2001	\$0.01
				2000	\$0.01
				1998	\$0.71
				1997	\$0.41
				1996	\$0.38
				1995	\$0.35
				1994	\$0.36
				1993	\$0.40
				1992	\$0.50
				1991	\$0.81
				1990	\$1.18
				1989	\$1.32
				1988	\$0.99

1976

\$6.31



#### Fund Revenue Distribution For Period

District Fund	Account	Description	Year	Period Revenue				
MAPLETON WAT	MAPLETON WATER DISTRICT							
67-6720	MAPLETON WATER DISTRICT							
	67-6720-27101	Revenue	1976	\$0.13				
			Fund Total:	\$0.13				
			District Total:	\$0.13				
			Totals by Year: 1976	\$0.13				



#### Fund Revenue Distribution For Period

District	Fund	Account	Description	Year	Period Revenue
MARCO	LA WATE	ER DISTRICT			
	67-6725	MARCOLA WATER DISTRICT			
		67-6725-27101	Revenue	2020	\$258.24
				2019	\$6.65
				2018	\$3.07
				2017	\$1.67
				2016	\$0.21
				2015	\$0.11
				2014	\$0.07
				2013	\$0.07
				2012	\$0.03
				2011	\$0.08
				1998	\$0.01
				1992	\$0.01
				1991	\$0.01
				1990	\$0.01
				1989	\$0.01
				1988	\$0.01
				1976	\$0.07
		67-6725-27102	Interest Revenue	2020	\$0.56
				2019	\$0.40
				2018	\$0.48
				2017	\$0.43
				2016	\$0.03
				2015	\$0.03
				2014	\$0.02
				2013	\$0.02
				2012	\$0.01
				2011	\$0.05
				1998	\$0.01
				1997	\$0.01
				1996	\$0.01
				1995	\$0.01
				1994	\$0.01
				1993	\$0.01
				1992	\$0.01
				1991	\$0.02
				1990	\$0.02
				1989	\$0.02
				1988	\$0.02
				1976	\$0.11
		67-6725-27103	Refund Interest Revenue	2020	(\$0.47)
				Fund Total:	\$272.15



#### Fund Revenue Distribution For Period

From 12-01-2020 To 12-31-2020

District	Fund	Account	Description	Year	Period Revenue
				District Total:	\$272.15
				Totals by Year: 2020	\$258.33
				2019	\$7.05
				2018	\$3.55
				2017	\$2.10
				2016	\$0.24
				2015	\$0.14
				2014	\$0.09
				2013	\$0.09
				2012	\$0.04
				2011	\$0.13
				1998	\$0.02
				1997	\$0.01
				1996	\$0.01
				1995	\$0.01
				1994	\$0.01
				1993	\$0.01
				1992	\$0.02
				1991	\$0.03
				1990	\$0.03
					·

1989

1988

1976

\$0.03

\$0.03

\$0.18



#### Fund Revenue Distribution For Period

District	Fund	Account	Description	Year	Period Revenue
MCKEN	ZIE PALI	SADES WATER SUPPLY C	ORP		
	67-6727	MCKENZIE PALISADES	WATER SUPPLY CORP		
		67-6727-27101	Revenue	2020	\$132.12
				2019	\$3.36
				2018	\$1.62
				2017	\$0.91
				2016	\$0.13
				2015	\$0.05
				2014	\$0.02
				2013	\$0.02
				2012	\$0.01
				2011	\$0.02
				1991	\$0.01
				1990	\$0.01
				1989	\$0.01
				1988	\$0.01
				1976	\$0.02
		67-6727-27102	Interest Revenue	2020	\$0.26
				2019	\$0.20
				2018	\$0.24
				2017	\$0.22
				2016	\$0.02
				2015	\$0.01
				2014	\$0.01
				2013	\$0.01
				2011	\$0.02
				1995	\$0.01
				1994	\$0.01
				1993	\$0.01
				1992	\$0.01
				1991	\$0.01
				1990	\$0.01
				1989	\$0.01
				1988	\$0.01
				1976	\$0.08
		67-6727-27103	Refund Interest Revenue	2020	(\$0.26)
				Fund Total:	\$139.21
	73-6727	WATER DISTRICT BON	D RETIREMENT		
		73-6727-27102	Interest Revenue	1991	\$0.01
				1990	\$0.01
				1989	\$0.01
				1988	\$0.01
				1976	\$0.03
				Fund Total:	\$0.07



#### Fund Revenue Distribution For Period

From 12-01-2020 To 12-31-2020

istrict	Fund	Account	Description	Year	Period Revenue
			District	Total:	\$139.28
			Totals by Year:	2020	\$132.12
				2019	\$3.56
				2018	\$1.86
				2017	\$1.13
				2016	\$0.15
				2015	\$0.06
				2014	\$0.03
				2013	\$0.03
				2012	\$0.01
				2011	\$0.04
				1995	\$0.01
				1994	\$0.01
				1993	\$0.01
				1992	\$0.01
				1991	\$0.03
				1990	\$0.03
				1989	\$0.03

1988

1976

\$0.03

\$0.13



# LANE COUNTY

#### Fund Revenue Distribution For Period

District Fund	Account	Description	Year	Period Revenue
RAINBOW WA	TER & FIRE DISTRICT			
67-67	35 RAINBOW WATER & FIR	E DISTRICT		
	67-6735-27101	Revenue	2020	\$30,799.71
			2019	\$811.22
			2018	\$375.75
			2017	\$212.66
			2016	\$28.41
			2015	\$14.15
			2014	\$9.49
			2013	\$9.24
			2012	\$3.89
			2011	\$11.64
			2010	\$0.04
			2009	\$0.36
			2008	\$0.66
			2007	\$0.18
			2006	\$0.04
			2005	\$0.03
			2004	\$0.03
			2003	\$0.12
			2002	\$0.03
			2001	\$0.02
			2000	\$0.02
			1999	\$0.01
			1998	\$0.72
			1997	\$0.39
			1996	\$0.56
			1995	\$0.41
			1994	\$0.42
			1993	\$0.34
			1992	\$0.40
			1991	\$0.61
			1990	\$0.68
			1989	\$0.76
			1988	\$0.68
		<u>-</u>	1976	\$2.80
	67-6735-27102	Interest Revenue	2020	\$67.53
			2019	\$50.10
			2018	\$57.39
			2017	\$54.36
			2016	\$6.23
			2015	\$4.86
			2014	\$3.84
			2013	\$4.42
			2012	\$2.10
			2011	\$7.14
			2010	\$0.02 \$0.37
			2009	\$0.27
			2008	\$0.55
			2007	\$0.16 \$0.03
			2006	\$0.03
			2005	\$0.03
			2004	\$0.03
			2003	\$0.14



#### Fund Revenue Distribution For Period

District	Fund	Account	Description	Year	Period Revenue
		67-6735-27102	Interest Revenue	2002	\$0.04
				2001	\$0.02
				2000	\$0.02
				1999	\$0.02
				1998	\$1.10
				1997	\$0.63
				1996	\$0.53
				1995	\$0.71
				1994	\$0.75
				1993	\$0.63
				1992	\$0.78
				1991	\$1.23
				1990	\$1.41
				1989	\$1.62
				1988	\$1.51
				1976	\$11.20
		67-6735-27103	Refund Interest Revenue	2020	(\$57.48)
				Fund Total:	\$32,510.39



From 12-01-2020 To 12-31-2020

District Fund Account Description Year Period Revenue

Distric	t Total:	\$32,510.39
Totals by Year:	2020	\$30,809.76
	2019	\$861.32
	2018	\$433.14
	2017	\$267.02
	2016	\$34.64
	2015	\$19.01
	2014	\$13.33
	2013	\$13.66
	2012	\$5.99
	2011	\$18.78
	2010	\$0.06
	2009	\$0.63
	2008	\$1.21
	2007	\$0.34
	2006	\$0.07
	2005	\$0.06
	2004	\$0.06
	2003	\$0.26
	2002	\$0.07
	2001	\$0.04
	2000	\$0.04
	1999	\$0.03
	1998	\$1.82
	1997	\$1.02
	1996	\$1.09
	1995	\$1.12
	1994	\$1.17
	1993	\$0.97
	1992	\$1.18
	1991	\$1.84
	1990	\$2.09
	1989	\$2.38
	1988	\$2.19
	1976	\$14.00



# LANE COUNTY

#### Fund Revenue Distribution For Period

District Fund	Account	Description	Year	Period Revenue
RIVER ROAD W	ATER DISTRICT			
67-674	0 RIVER ROAD WATER DISTRICT			
	67-6740-27101	Revenue	2020	\$20,656.76
			2019	\$543.67
			2018	\$258.39
			2017	\$142.61
			2016	\$18.87
			2015	\$9.25
			2014	\$6.58
			2013	\$6.34
			2012	\$2.63
			2011	\$7.79
			2010	\$0.02
			2009	\$0.25
			2008	\$0.45
			2007	\$0.12
			2006	\$0.02
			2005	\$0.02
			2004	\$0.02
			2003	\$0.09
			2002	\$0.02
			2001	\$0.01
			2000	\$0.01
			1999	\$0.01
			1998	\$0.87
			1997	\$0.47
			1996	\$0.67
			1995	\$0.50
			1994	\$0.52
			1993	\$0.53
			1992	\$0.60
			1991	\$0.95
			1990	\$1.06
			1989	\$1.18
			1988	\$1.09
	07.0740.07400	latered Barrers	1976	\$3.79
	67-6740-27102	Interest Revenue	2020	\$45.33
			2019	\$33.53
			2018 2017	\$39.46 \$36.40
			2017	\$4.14
			2015	\$3.20
			2013	\$3.20 \$2.65
			2013	\$3.04
			2013	\$1.43
			2012	\$4.78
			2010	\$0.02
			2009	\$0.19
			2009	\$0.38
			2007	\$0.11
			2006	\$0.02
			2005	\$0.02
			2004	\$0.03
			2003	\$0.12
			2003	ψ0.12



#### Fund Revenue Distribution For Period

District	Fund	Account	Description	Year	Period Revenue
		67-6740-27102	Interest Revenue	2002	\$0.03
				2001	\$0.02
				2000	\$0.02
				1999	\$0.02
				1998	\$1.31
				1997	\$0.74
				1996	\$0.65
				1995	\$0.87
				1994	\$0.94
				1993	\$0.98
				1992	\$1.17
				1991	\$1.91
				1990	\$2.20
				1989	\$2.53
				1988	\$2.40
				1976	\$13.30
		67-6740-27103	Refund Interest Revenue	2020	(\$38.53)
				Fund Total:	\$21,831.58



From 12-01-2020 To 12-31-2020

District Fund Account Description Year Period Revenue

District Total:	\$21,831.58
Totals by Year: 2020	\$20,663.56
2019	\$577.20
2018	\$297.85
2017	\$179.01
2016	\$23.01
2015	\$12.45
2014	\$9.23
2013	\$9.38
2012	\$4.06
2011	\$12.57
2010	\$0.04
2009	\$0.44
2008	\$0.83
2007	\$0.23
2006	\$0.04
2005	\$0.05
2004	\$0.05
2003	\$0.21
2002	\$0.05
2001	\$0.03
2000	\$0.03
1999	\$0.03
1998	\$2.18
1997	\$1.21
1996	\$1.32
1995	\$1.37
1994	\$1.46
1993	\$1.51
1992	\$1.77
1991	\$2.86
1990	\$3.26
1989	\$3.71
1988	\$3.49
1976	\$17.09



#### Fund Revenue Distribution For Period

District	Fund	Account	Description		Year	Period Revenue
SHANG	RI LA WA	TER DISTRICT				
	67-6900	SHANGRI LA WATER DISTRICT				
		67-6900-27101	Revenue		2020	\$1,108.15
					2019	\$29.34
					2018	\$13.80
					2017	\$7.69
					2016	\$1.00
					2015	\$0.50
					2014	\$0.35
					2013	\$0.33
					2012	\$0.14
					2011	\$0.43
		67-6900-27102	Interest Revenue		2020	\$2.42
					2019	\$1.80
					2018	\$2.13
					2017	\$1.99
					2016	\$0.21
					2015	\$0.16
					2014	\$0.14
					2013	\$0.15
					2012	\$0.06
					2011	\$0.26
		67-6900-27103	Refund Interest Revenue		2020	(\$2.07)
				Fund	d Total:	\$1,168.98
				Distric	t Total:	\$1,168.98
				Totals by Year:	2020	\$1,108.50
					2019	\$31.14
					2018	\$15.93
					2017	\$9.68
					2016	\$1.21
					2015	\$0.66
					2014	\$0.49
					2013	\$0.48
					2012	\$0.20
					2012	\$0.69
					2011	φ0.09



From 12-01-2020 To 12-31-2020

District Fund Account Description Year Period Revenue

Report Total: \$11,704,116.89

Totals by Year: 2020 \$10,976,062,51

Totals by Year: 2020 \$10,976,062.51 2019 \$340,568.36 2018 \$185,575.82 2017 \$117,877.85 2016 \$15,435.88 2015 \$9,100.88 2014 \$6,661.93 2013 \$6,815.09 2012 \$2,885.50 2011 \$9,181.65 2010 \$30.96 2009 \$424.23 2008 \$694.07 2007 \$180.56 2006 \$38.70 2005 \$39.38 2004 \$37.69 2003 \$157.18 2002 \$41.23 2001 \$24.01 2000 \$24.00 1999 \$18.33 1998 \$1,416.29 1997 \$803.69 1996 \$740.54 1995 \$815.16 1994 \$929.70 1993 \$1,069.27 1992 \$1,347.03 1991 \$2,437.21 1990 \$3,127.53 1989 \$3,608.35 1988 \$3,290.55	Repor	t Total:	\$11,704,116.89
2019       \$340,568.36         2018       \$185,575.82         2017       \$117,877.85         2016       \$15,435.88         2015       \$9,100.88         2014       \$6,661.93         2013       \$6,815.09         2012       \$2,885.50         2011       \$9,181.65         2010       \$30.96         2009       \$424.23         2008       \$694.07         2007       \$180.56         2006       \$38.70         2005       \$39.38         2004       \$37.69         2003       \$157.18         2002       \$41.23         2001       \$24.01         2000       \$24.00         1999       \$18.33         1998       \$1,416.29         1997       \$803.69         1995       \$815.16         1994       \$929.70         1993       \$1,069.27         1992       \$1,347.03         1991       \$2,437.21         1990       \$3,127.53         1989       \$3,608.35         1988       \$3,290.55	Totals by Voor	2020	¢10.076.062.51
2018       \$185,575.82         2017       \$117,877.85         2016       \$15,435.88         2015       \$9,100.88         2014       \$6,661.93         2013       \$6,815.09         2012       \$2,885.50         2011       \$9,181.65         2010       \$30.96         2009       \$424.23         2008       \$694.07         2007       \$180.56         2006       \$38.70         2005       \$39.38         2004       \$37.69         2003       \$157.18         2002       \$41.23         2001       \$24.01         2000       \$24.00         1999       \$18.33         1998       \$1,416.29         1997       \$803.69         1995       \$815.16         1994       \$929.70         1993       \$1,069.27         1992       \$1,347.03         1991       \$2,437.21         1990       \$3,127.53         1989       \$3,608.35         1988       \$3,290.55	Totals by Teal.		
2017       \$117,877.85         2016       \$15,435.88         2015       \$9,100.88         2014       \$6,661.93         2013       \$6,815.09         2012       \$2,885.50         2011       \$9,181.65         2010       \$30.96         2009       \$424.23         2008       \$694.07         2007       \$180.56         2006       \$38.70         2005       \$39.38         2004       \$37.69         2003       \$157.18         2002       \$41.23         2001       \$24.01         2000       \$24.00         1999       \$18.33         1998       \$1,416.29         1997       \$803.69         1995       \$815.16         1994       \$929.70         1993       \$1,069.27         1992       \$1,347.03         1991       \$2,437.21         1990       \$3,127.53         1989       \$3,608.35         1988       \$3,290.55			
2016       \$15,435.88         2015       \$9,100.88         2014       \$6,661.93         2013       \$6,815.09         2012       \$2,885.50         2011       \$9,181.65         2010       \$30.96         2009       \$424.23         2008       \$694.07         2007       \$180.56         2006       \$38.70         2005       \$39.38         2004       \$37.69         2003       \$157.18         2002       \$41.23         2001       \$24.01         2000       \$24.00         1999       \$18.33         1998       \$1,416.29         1997       \$803.69         1995       \$815.16         1994       \$929.70         1993       \$1,069.27         1992       \$1,347.03         1991       \$2,437.21         1990       \$3,127.53         1989       \$3,608.35         1988       \$3,290.55			' '
2015       \$9,100.88         2014       \$6,661.93         2013       \$6,815.09         2012       \$2,885.50         2011       \$9,181.65         2010       \$30.96         2009       \$424.23         2008       \$694.07         2007       \$180.56         2006       \$38.70         2005       \$39.38         2004       \$37.69         2003       \$157.18         2002       \$41.23         2001       \$24.01         2000       \$24.01         2000       \$24.00         1999       \$18.33         1998       \$1,416.29         1997       \$803.69         1995       \$815.16         1994       \$929.70         1993       \$1,069.27         1992       \$1,347.03         1991       \$2,437.21         1990       \$3,127.53         1989       \$3,608.35         1988       \$3,290.55		_	
2014       \$6,661.93         2013       \$6,815.09         2012       \$2,885.50         2011       \$9,181.65         2010       \$30.96         2009       \$424.23         2008       \$694.07         2007       \$180.56         2006       \$38.70         2005       \$39.38         2004       \$37.69         2003       \$157.18         2002       \$41.23         2001       \$24.01         2000       \$24.00         1999       \$18.33         1998       \$1,416.29         1997       \$803.69         1995       \$815.16         1994       \$929.70         1993       \$1,069.27         1992       \$1,347.03         1991       \$2,437.21         1990       \$3,127.53         1989       \$3,608.35         1988       \$3,290.55			
2013       \$6,815.09         2012       \$2,885.50         2011       \$9,181.65         2010       \$30.96         2009       \$424.23         2008       \$694.07         2007       \$180.56         2006       \$38.70         2005       \$39.38         2004       \$37.69         2003       \$157.18         2002       \$41.23         2001       \$24.01         2000       \$24.00         1999       \$18.33         1998       \$1,416.29         1997       \$803.69         1995       \$815.16         1994       \$929.70         1993       \$1,069.27         1992       \$1,347.03         1991       \$2,437.21         1990       \$3,127.53         1989       \$3,608.35         1988       \$3,290.55			• •
2012       \$2,885.50         2011       \$9,181.65         2010       \$30.96         2009       \$424.23         2008       \$694.07         2007       \$180.56         2006       \$38.70         2005       \$39.38         2004       \$37.69         2003       \$157.18         2002       \$41.23         2001       \$24.01         2000       \$24.00         1999       \$18.33         1998       \$1,416.29         1997       \$803.69         1995       \$815.16         1994       \$929.70         1993       \$1,069.27         1992       \$1,347.03         1991       \$2,437.21         1990       \$3,127.53         1989       \$3,608.35         1988       \$3,290.55			· ·
2011       \$9,181.65         2010       \$30.96         2009       \$424.23         2008       \$694.07         2007       \$180.56         2006       \$38.70         2005       \$39.38         2004       \$37.69         2003       \$157.18         2002       \$41.23         2001       \$24.01         2000       \$24.00         1999       \$18.33         1998       \$1,416.29         1997       \$803.69         1996       \$740.54         1995       \$815.16         1994       \$929.70         1993       \$1,069.27         1992       \$1,347.03         1991       \$2,437.21         1990       \$3,127.53         1989       \$3,608.35         1988       \$3,290.55			
2010       \$30.96         2009       \$424.23         2008       \$694.07         2007       \$180.56         2006       \$38.70         2005       \$39.38         2004       \$37.69         2003       \$157.18         2002       \$41.23         2001       \$24.01         2000       \$24.00         1999       \$18.33         1998       \$1,416.29         1997       \$803.69         1996       \$740.54         1995       \$815.16         1994       \$929.70         1993       \$1,069.27         1992       \$1,347.03         1991       \$2,437.21         1990       \$3,127.53         1989       \$3,608.35         1988       \$3,290.55			
2009       \$424.23         2008       \$694.07         2007       \$180.56         2006       \$38.70         2005       \$39.38         2004       \$37.69         2003       \$157.18         2002       \$41.23         2001       \$24.01         2000       \$24.00         1999       \$18.33         1998       \$1,416.29         1997       \$803.69         1995       \$815.16         1994       \$929.70         1993       \$1,069.27         1992       \$1,347.03         1991       \$2,437.21         1990       \$3,127.53         1989       \$3,608.35         1988       \$3,290.55			
2008       \$694.07         2007       \$180.56         2006       \$38.70         2005       \$39.38         2004       \$37.69         2003       \$157.18         2002       \$41.23         2001       \$24.01         2000       \$24.00         1999       \$18.33         1998       \$1,416.29         1997       \$803.69         1995       \$815.16         1994       \$929.70         1993       \$1,069.27         1992       \$1,347.03         1991       \$2,437.21         1990       \$3,127.53         1989       \$3,608.35         1988       \$3,290.55			•
2007       \$180.56         2006       \$38.70         2005       \$39.38         2004       \$37.69         2003       \$157.18         2002       \$41.23         2001       \$24.01         2000       \$24.00         1999       \$18.33         1998       \$1,416.29         1997       \$803.69         1995       \$815.16         1994       \$929.70         1993       \$1,069.27         1992       \$1,347.03         1991       \$2,437.21         1990       \$3,127.53         1989       \$3,608.35         1988       \$3,290.55			
2006       \$38.70         2005       \$39.38         2004       \$37.69         2003       \$157.18         2002       \$41.23         2001       \$24.01         2000       \$24.00         1999       \$18.33         1998       \$1,416.29         1997       \$803.69         1996       \$740.54         1995       \$815.16         1994       \$929.70         1993       \$1,069.27         1992       \$1,347.03         1991       \$2,437.21         1990       \$3,127.53         1989       \$3,608.35         1988       \$3,290.55			
2005       \$39.38         2004       \$37.69         2003       \$157.18         2002       \$41.23         2001       \$24.01         2000       \$24.00         1999       \$18.33         1998       \$1,416.29         1997       \$803.69         1996       \$740.54         1995       \$815.16         1994       \$929.70         1993       \$1,069.27         1992       \$1,347.03         1991       \$2,437.21         1990       \$3,127.53         1989       \$3,608.35         1988       \$3,290.55		2007	·
2004       \$37.69         2003       \$157.18         2002       \$41.23         2001       \$24.01         2000       \$24.00         1999       \$18.33         1998       \$1,416.29         1997       \$803.69         1996       \$740.54         1995       \$815.16         1994       \$929.70         1993       \$1,069.27         1992       \$1,347.03         1991       \$2,437.21         1990       \$3,127.53         1989       \$3,608.35         1988       \$3,290.55		2006	•
2003       \$157.18         2002       \$41.23         2001       \$24.01         2000       \$24.00         1999       \$18.33         1998       \$1,416.29         1997       \$803.69         1996       \$740.54         1995       \$815.16         1994       \$929.70         1993       \$1,069.27         1992       \$1,347.03         1991       \$2,437.21         1990       \$3,127.53         1989       \$3,608.35         1988       \$3,290.55		2005	\$39.38
2002       \$41.23         2001       \$24.01         2000       \$24.00         1999       \$18.33         1998       \$1,416.29         1997       \$803.69         1996       \$740.54         1995       \$815.16         1994       \$929.70         1993       \$1,069.27         1992       \$1,347.03         1991       \$2,437.21         1990       \$3,127.53         1989       \$3,608.35         1988       \$3,290.55		2004	\$37.69
2001       \$24.01         2000       \$24.00         1999       \$18.33         1998       \$1,416.29         1997       \$803.69         1996       \$740.54         1995       \$815.16         1994       \$929.70         1993       \$1,069.27         1992       \$1,347.03         1991       \$2,437.21         1990       \$3,127.53         1989       \$3,608.35         1988       \$3,290.55		2003	\$157.18
2000       \$24.00         1999       \$18.33         1998       \$1,416.29         1997       \$803.69         1996       \$740.54         1995       \$815.16         1994       \$929.70         1993       \$1,069.27         1992       \$1,347.03         1991       \$2,437.21         1990       \$3,127.53         1989       \$3,608.35         1988       \$3,290.55		2002	\$41.23
1999       \$18.33         1998       \$1,416.29         1997       \$803.69         1996       \$740.54         1995       \$815.16         1994       \$929.70         1993       \$1,069.27         1992       \$1,347.03         1991       \$2,437.21         1990       \$3,127.53         1989       \$3,608.35         1988       \$3,290.55		2001	\$24.01
1998       \$1,416.29         1997       \$803.69         1996       \$740.54         1995       \$815.16         1994       \$929.70         1993       \$1,069.27         1992       \$1,347.03         1991       \$2,437.21         1990       \$3,127.53         1989       \$3,608.35         1988       \$3,290.55		2000	\$24.00
1997       \$803.69         1996       \$740.54         1995       \$815.16         1994       \$929.70         1993       \$1,069.27         1992       \$1,347.03         1991       \$2,437.21         1990       \$3,127.53         1989       \$3,608.35         1988       \$3,290.55		1999	\$18.33
1996       \$740.54         1995       \$815.16         1994       \$929.70         1993       \$1,069.27         1992       \$1,347.03         1991       \$2,437.21         1990       \$3,127.53         1989       \$3,608.35         1988       \$3,290.55		1998	\$1,416.29
1995       \$815.16         1994       \$929.70         1993       \$1,069.27         1992       \$1,347.03         1991       \$2,437.21         1990       \$3,127.53         1989       \$3,608.35         1988       \$3,290.55		1997	\$803.69
1994       \$929.70         1993       \$1,069.27         1992       \$1,347.03         1991       \$2,437.21         1990       \$3,127.53         1989       \$3,608.35         1988       \$3,290.55		1996	\$740.54
1993       \$1,069.27         1992       \$1,347.03         1991       \$2,437.21         1990       \$3,127.53         1989       \$3,608.35         1988       \$3,290.55		1995	\$815.16
1992       \$1,347.03         1991       \$2,437.21         1990       \$3,127.53         1989       \$3,608.35         1988       \$3,290.55		1994	\$929.70
1991       \$2,437.21         1990       \$3,127.53         1989       \$3,608.35         1988       \$3,290.55		1993	\$1,069.27
1990\$3,127.531989\$3,608.351988\$3,290.55		1992	\$1,347.03
1989       \$3,608.35         1988       \$3,290.55		1991	\$2,437.21
1988 \$3,290.55		1990	\$3,127.53
		1989	\$3,608.35
1976 \$12,655.76		1988	\$3,290.55
		1976	\$12,655.76

(End of Report)